EMERGE and ENGAGE Topline Results: Two Phase 3 Studies to Evaluate Aducanumab in Patients With Early Alzheimer's Disease

Samantha Budd Haeberlein,¹ Christian von Hehn,¹ Ying Tian,¹ Spyros Chalkias,¹ Kumar Kandadi Muralidharan,¹ Tianle Chen,¹ Shuang Wu,¹ Jie Li,¹ LeAnne Skordos,¹ Laura Nisenbaum,¹ Raj Rajagovindan,¹ Gersham Dent,¹ Katie Harrison,¹ Ivan Nestorov,¹ Ying Zhu,¹ Craig Mallinckrodt,¹ Alfred Sandrock¹

¹Biogen, Cambridge, MA, USA

Disclosures: SBH (presenter), CvH, YT, SC, KKM, TC, SW, JL, LS, LN, RR, GD, KH, IN, YZ, CM, and AS are employees Biogen



Forward-looking statements

- This presentation contains forward-looking statements, including statements made pursuant to the safe harbor provisions of the Private Securities Litigation Reform Act of 1995, relating to additional results from the Phase 3 clinical studies of aducanumab; the potential clinical effects of aducanumab; the potential benefits, safety, and efficacy of aducanumab; potential regulatory discussions, submissions, and approvals and the timing thereof; clinical development programs, clinical trials, data readouts, and presentations related to aducanumab; the enrollment of any future clinical studies of aducanumab; the treatment of Alzheimer's disease; the potential of Biogen's commercial business and pipeline programs, including aducanumab; the anticipated benefits and potential of Biogen's collaboration arrangements with Eisai Co, Ltd; and risks and uncertainties associated with drug development and commercialization. These forward-looking statements may be accompanied by such words as "aim," "anticipate," "believe," "could," "estimate," "expect," "forecast," "intend," "may," "plan," "potential," "possible," "will," "would," and other words and terms of similar meaning. Drug development and commercialization involve a high degree of risk, and only a small number of research and development programs result in commercialization of a product. Results in early-stage clinical trials may not be indicative of full results or results from later-stage or larger-scale clinical trials and do not ensure regulatory approval. You should not place undue reliance on these statements or the scientific data presented.
- These statements involve risks and uncertainties that could cause actual results to differ materially from those reflected in such statements, including without limitation actual timing and content of submissions to and decisions made by the regulatory authorities regarding aducanumab; regulatory submissions may take longer or be more difficult to complete than expected; regulatory authorities may require additional information or further studies, or may fail or refuse to approve or may delay approval of Biogen's drug candidates, including aducanumab; actual timing and enrollment of future studies of aducanumab; the occurrence of adverse safety events and/or unexpected concerns that may arise from additional data or analysis; risks of unexpected costs or delays; the risks of other unexpected hurdles; uncertainty of success in the development and potential commercialization of aducanumab; failure to protect and enforce Biogen's data, intellectual property, and other proprietary rights and uncertainties relating to intellectual property claims and challenges; risks relating to the potential launch of aducanumab, including preparedness of healthcare providers to treat patients, the ability to obtain and maintain adequate reimbursement for aducanumab, and other unexpected difficulties or hurdles; product liability claims; third-party collaboration risks; the direct and indirect impacts of the ongoing COVID-19 pandemic on Biogen's business, results of operations and financial condition; and the other risks and uncertainties that are described in the Risk Factors section of Biogen's most recent annual or quarterly report and in other reports Biogen has filed with the U.S. Securities and Exchange Commission. The foregoing sets forth many, but not all, of the factors that could cause actual results to differ from Biogen's expectations in any forward-looking statement. These statements are based on Biogen's current beliefs and expectations and speak only as of the date of this presentation. Biogen does not undertake any

Legal disclaimer

- Aducanumab is an investigational compound and is not yet approved in any country
- Biogen licensed the worldwide rights to aducanumab from Neurimmune Holding AG in 2007 and is responsible for its development and commercialization
- As of October 22, 2017, Biogen and Eisai are collaborating on the development and commercialization of aducanumab globally



Aducanumab Phase 3 studies EMERGE and ENGAGE

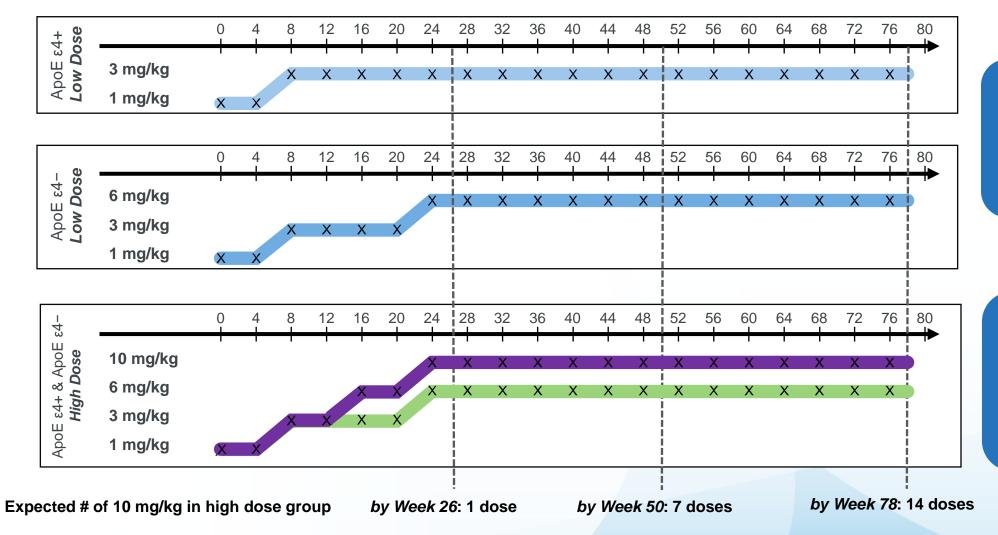
Studies	Two 18-month, randomized, double-blind, placebo- controlled, Phase 3 studies
Geography/ sample size	3285 patients at 348 sites in 20 countries
Population	 Early Alzheimer's disease (MCI due to Alzheimer's disease + mild Alzheimer's disease dementia) MMSE 24-30, CDR-G 0.5, RBANS ≤ 85, with confirmed amyloid pathology
Doses	 Two dosing regimens (low and high) and placebo; randomized 1:1:1
Primary endpoint	■ CDR-SB at 18 months
Other endpoints	 Secondary: MMSE, ADAS-Cog 13, ADCS-ADL-MCI Sub-studies: amyloid PET, tau PET, CSF disease-related biomarkers



Countries with active sites included:

Australia, Austria, Belgium, Canada, Denmark, Finland, France, Germany, Italy, Japan, the Netherlands, Poland, Portugal, South Korea, Spain, Sweden, Switzerland, Taiwan, United Kingdom, United States

EMERGE and **ENGAGE**: Dose regimen



- Low dose titrated to 3 or 6 mg/kg
- Maintained throughout study

- High dose titrated to 6 or 10 mg/kg for Protocol Versions 1-3
- High dose titrated to 10 mg/kg for Protocol Version 4 and higher

Baseline demographics

	EMERGE			ENGAGE			
	Placebo	Low dose	High dose	Placebo	Low dose	High dose	
	(n=548)	(n=543)	(n=547)	(n=545)	(n=547)	(n=555)	
Age in years, mean ± SD	70.8±7.40	70.6±7.45	70.6±7.47	69.8±7.72	70.4±6.96	70.0±7.65	
Female, n (%)	290 (52.9)	269 (49.5)	284 (51.9)	287 (52.7)	284 (51.9)	292 (52.6)	
Race, n (%) Asian White	47 (8.6)	38 (7.0)	41 (7.5)	55 (10.1)	55 (10.1)	65 (11.7)	
	415 (75.7)	418 (77.0)	405 (74.0)	413 (75.8)	412 (75.3)	413 (74.4)	
Education years, mean ± SD	14.5±3.82	14.5±3.63	14.6±3.74	14.7±3.66	14.6±3.77	14.6±3.72	
Alzheimer's disease medications used, n (%)	279 (50.9)	277 (51.0)	277 (50.6)	293 (53.8)	307 (56.1)	307 (55.3)	
ApoE ε4, n (%) Carriers Non-carriers	367 (67.0)	362 (66.7)	365 (66.7)	376 (69.0)	391 (71.5)	378 (68.1)	
	178 (32.5)	178 (32.8)	181 (33.1)	167 (30.6)	156 (28.5)	176 (31.7)	
Clinical stage, n (%) MCI due to Alzheimer's disease Mild Alzheimer's disease	446 (81.4)	452 (83.2)	438 (80.1)	443 (81.3)	440 (80.4)	442 (79.6)	
	102 (18.6)	91 (16.8)	109 (19.9)	102 (18.7)	107 (19.6)	113 (20.4)	
Amyloid PET SUVR, mean composite ± SD (n) PET sub-study population only	1.37±0.175	1.39±0.181	1.38±0.183	1.38±0.198	1.39±0.186	1.41±0.177	
	(157)	(157)	(171)	(203)	(198)	(18	

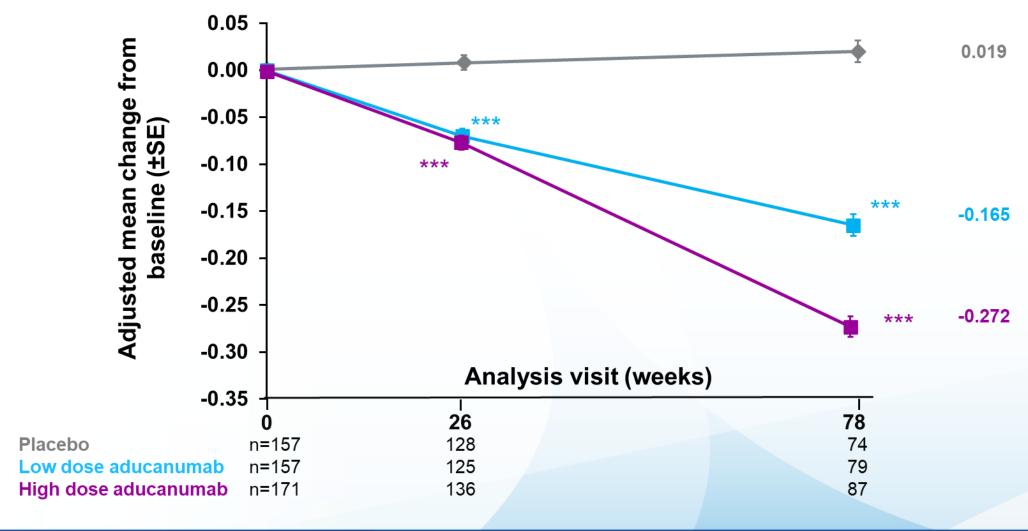
Baseline disease characteristics

		EMERGE			ENGAGE	
	Placebo (n=548)	Low dose (n=543)	High dose (n=547)	Placebo (n=545)	Low dose (n=547)	High dose (n=555)
RBANS delayed memory score, mean ± SD	60.5±14.23	60.0±14.02	60.7±14.15	60.0±13.65	59.5±14.16	60.6±14.09
MMSE score, mean ± SD	26.4±1.78	26.3±1.72	26.3±1.68	26.4±1.73	26.4±1.78	26.4±1.77
CDR global score, n (%) 0.5 1	544 (99.3) 3 (0.5)	543 (100) 0	546 (99.8) 1 (0.2)	544 (99.8) 1 (0.2)	546 (99.8) 1 (0.2)	554 (99.8) 0
CDR-SB score, mean ± SD	2.47±0.999	2.46±1.011	2.51±1.053	2.40±1.012	2.43±1.014	2.40±1.009
ADAS-Cog 13 score, mean ± SD	21.9±6.73	22.5±6.76	22.2±7.08	22.5±6.56	22.5±6.30	22.4±6.54
ADCS-ADL-MCI score, mean ± SD	42.6±5.73	42.8±5.48	42.5±5.82	43.0±5.55	42.9±5.73	42.9±5.70

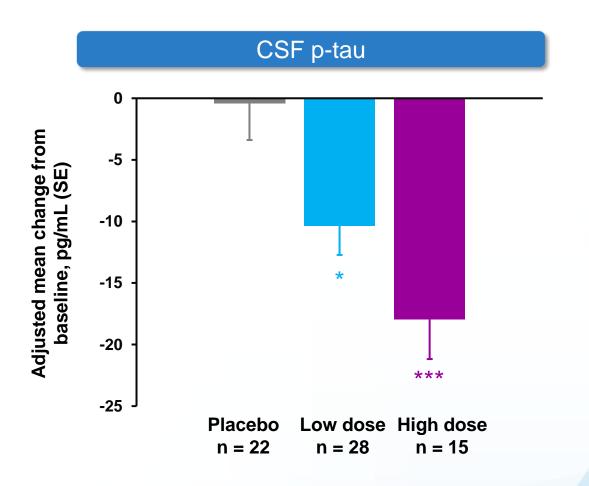
EMERGE: Primary and secondary endpoints from final data set at Week 78

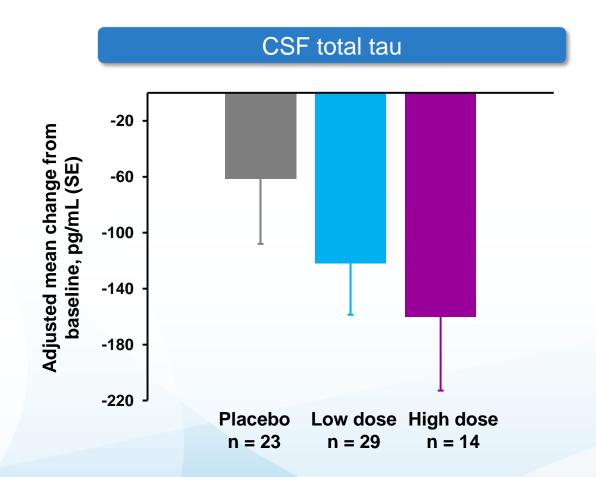
			vs. placebo (%) ^a -value		
	Placebo decline (n=548)	Low dose (n=543)	High dose (n=547)		
CDR-SB	1.74	-0.26 (-15%) 0.0901	-0.39 (-22%) 0.0120		
MMSE	-3.3	-0.1 (3%) 0.7578	0.6 (-18%) 0.0493		
ADAS-Cog 13	5.162	-0.701 (-14%) 0.1962	-1.400 (-27%) 0.0097		
ADCS-ADL-MCI	-4.3	0.7 (-16%) 0.1515	1.7 (-40%) 0.0006		

EMERGE: Longitudinal change from baseline in amyloid PET SUVR



EMERGE: CSF biomarkers of tau pathology and neurodegeneration



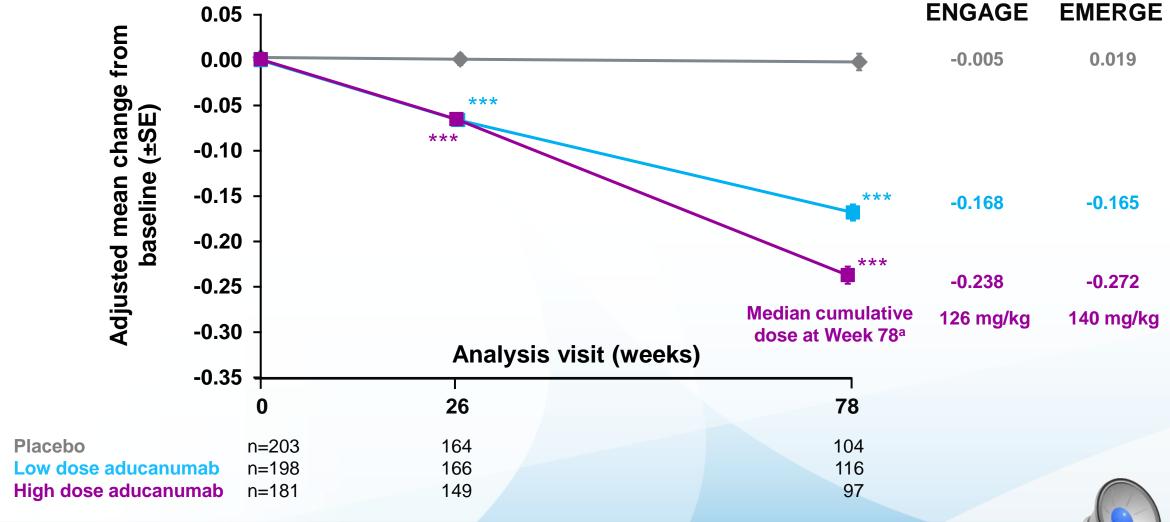




ENGAGE: Primary and secondary endpoints from final data set at Week 78

		Difference vs. placebo (%) ^a p-value ^b		
	Placebo decline (n=545)	Low dose (n=547)	High dose (n=555)	
CDR-SB	1.56	-0.18 (-12%) 0.2250	0.03 (2%) 0.8330	
MMSE	-3.5	0.2 (-6%) 0.4795	-0.1 (3%) 0.8106	
ADAS-Cog 13	5.140	-0.583 (-11%) 0.2536	-0.588 (-11%) 0.2578	
ADCS-ADL-MCI	-3.8	0.7 (-18%) 0.1225	0.7 (-18%) 0.1506	

ENGAGE: Longitudinal change from baseline in amyloid PET SUVR



Defining a population by a randomized cohort who had the opportunity for all 14 doses of 10 mg/kg

Pre-PV4

ApoE ε4+

opportunity to receive 6 mg/kg before PV4 consent

Individual

patient consent

to PV4

consent

ApoE ε4 + opportunity to receive 0-13 doses of 10 mg/kg after PV4 consent

ApoE ε4 – opportunity to receive 10 mg/kg before PV4

Post-PV4

Patients selected using the cutoff related to PV4:

- To assess the treatment effect under the intended dosing regimen and ARIA management
- To assess the treatment effect among a representative population (i.e., ApoE ε4 carriers consist of ~2/3 of the population in AD)
- To preserve the randomization

ApoE $\varepsilon 4$ + opportunity to receive 14 doses of 10 mg/kg after PV4 consent

ApoE ε4 opportunity to receive 14 doses of 10 mg/kg after PV4 consent

(pre-PV4)

Median cumulative dose at Week 78

153 mg/kg (post-PV4)

116 mg/kg



CDR-SB for ITT population compared with Post-PV4 population for EMERGE and ENGAGE at Week 78

TT Post-PV4^{a,b}

EMERGE Placebo decline (n=548)	Diagonal and diagonal	Low dose (n=543)	High dose (n=547)	
	diff vs. placebo, (%) ^c	diff vs. placebo (%) ^c		
CDR-SB	1.74	-0.26 (-15%)	-0.39 (-22%)	

Placebo decline (n=304)	Low dose (n=295)	High dose (n=288)	
	diff vs. placebo (%) ^c	diff vs. placebo (%) ^c	
1.76	-0.42 (-24%)	-0.53 (-30%)	

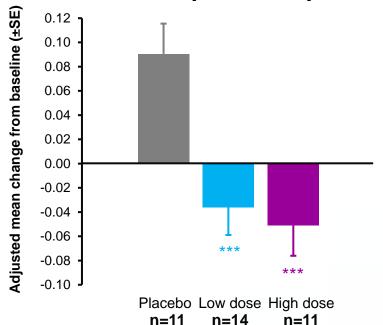
ENGAGE	Placebo decline	Low dose	High dose
	(n=545)	(n=547)	(n=555)
CDR-SB	1.56	-0.18 (-12%)	0.03 (2%)

Placebo decline (n=247)	Low dose (n=261)	High dose (n=282)
1.79	-0.35 (-20%)	-0.48 (-27%)



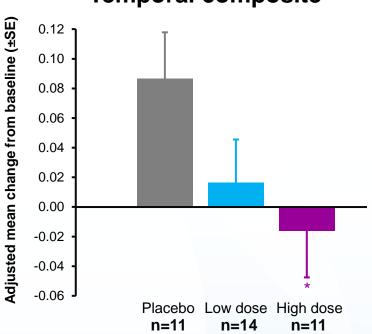
EMERGE and ENGAGE: Composite SUVR change from baseline

Medial temporal composite



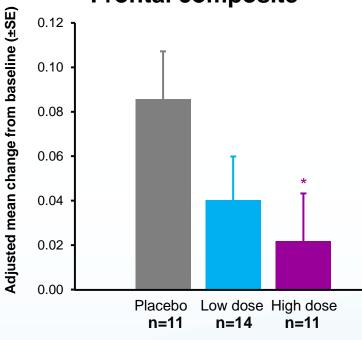
HIPPOCAMPUS
PARAHIPPOCAMPAL
TEMPORAL LOBE ANTERIOR MEDIAL
(includes Entorhinal and Amygdala)
TEMPORAL LOBE ANTERIOR LATERAL

Temporal composite



TEMPORAL LOBE Comprised of: SUPERIOR, POSTERIOR, MIDDLE INFERIOR POSTERIOR, SUPERIOR ANTERIOR, FUSIFORM GYRUS

Frontal composite



FRONTAL LOBE Comprised of:
MIDDLE, PRECENTRAL, STRAIGHT GYRUS
INFERIOR, SUPERIOR
ORBITOFRONTAL CORTEX Comprised of:
ANTERIOR, MEDIAL, LATERAL, POSTERIOR

EMERGE and **ENGAGE**: Adverse events

EMERGE ENGAGE

Safety population*	Placebo (n=547)	Low dose (n=544)	High dose (n=547)	Placebo (n=541)	Low dose (n=548)	High dose (n=558)
Patients with any event, n (%)	476 (87.0)	477 (87.7)	505 (92.3)	465 (86.0)	491 (89.6)	500 (89.6)
ARIA-E	12 (2.2)	140 (25.7)	186 (34.0)	16 (3.0)	139 (25.4)	198 (35.5)
ApoE ε4 carriers	7/371 (1.9)	109/366 (29.8)	154/362 (42.5)	9/371 (2.4)	112/390 (28.7)	158/378 (41.8)
ApoE ε4 non-carriers	5/173 (2.9)	31/171 (18.1)	32/179 (17.9)	7/162 (4.3)	27/154 (17.5)	40/176 (22.7)
Headache	83 (15.2)	106 (19.5)	106 (19.4)	81 (15.0)	98 (17.9)	114 (20.4)
ARIA-H, micro-hemorrhage	38 (6.9)	88 (16.2)	102 (18.6)	31 (5.7)	85 (15.5)	98 (17.6)
Nasopharyngitis	90 (16.5)	70 (12.9)	87 (15.9)	67 (12.4)	64 (11.7)	66 (11.8)
ARIA-H, superficial siderosis	14 (2.6)	50 (9.2)	73 (13.3)	10 (1.8)	48 (8.8)	86 (15.4)
Fall	68 (12.4)	64 (11.8)	69 (12.6)	55 (10.2)	77 (14.1)	83 (14.9)
Patients permanently discontinuing treatment due to AE, n (%)	16 (2.9)	42 (7.7)	48 (8.8)	28 (5.2)	45 (8.2)	64 (11.5)

- Symptoms reported in patients with ARIA included: headache, dizziness, visual disturbances, nausea, and vomiting
- ARIA-E episodes generally resolved within 4–16 weeks
- The majority of patients who experienced ARIA were able to continue investigational treatment

Summary of aducanumab Phase 3 topline results

Following study termination based on futility, analysis of a larger dataset showed:

- In EMERGE, high dose aducanumab reduced clinical decline as measured by primary and secondary endpoints
 - In sub-studies, aducanumab showed an effect on disease related biomarkers
- In ENGAGE, aducanumab did not reduce clinical decline
 - In a post hoc analysis, data from a subset of patients with the opportunity to receive 10 mg/kg aducanumab support the positive findings of EMERGE
- The most common AEs were ARIA-E and headache
- A re-dosing study, EMBARK, is currently offering aducanumab to eligible patients who were actively enrolled in the aducanumab clinical studies

