UNITED STATES SECURITIES AND EXCHANGE COMMISSION Washington, D.C. 20549

Form 10-Q

QUARTERLY REPORT PURSUANT TO SECTION 13 OR 15(d) OF THE SECURITIES EXCHANGE ACT OF 1934

For the quarterly period ended June 30, 2020

OR

TRANSITION REPORT PURSUANT TO SECTION 13 OR 15(d) OF THE SECURITIES EXCHANGE ACT OF 1934

Commission File Number 0-19311



(Exact name of registrant as specified in its charter)

Delaware

(State or other jurisdiction of incorporation or organization)

x

33-0112644

(I.R.S. Employer Identification No.)

(617) 679-2000 (Address, including zip code, and telephone number, including area code, of registrant's principal executive offices)

225 Binney Street, Cambridge, MA 02142

Securities registered pursuant to Section 12(b) of the Act:

Title of each class

Trading Symbol(s)

Common Stock, \$0.0005 par value

BIIB

Name of each exchange on which registered The Nasdaq Global Select Market

Indicate by check mark whether the registrant (1) has filed all reports required to be filed by Section 13 or 15(d) of the Securities Exchange Act of 1934 during the preceding 12 months (or for such shorter period that the registrant was required to file such reports), and (2) has been subject to such filing requirements for the past 90 days: Yes x = No o

Indicate by check mark whether the registrant has submitted electronically every Interactive Data File required to be submitted pursuant to Rule 405 of Regulation S-T (232.405 of this chapter) during the preceding 12 months (or for such shorter period that the registrant was required to submit such files): Yes x No o

Indicate by check mark whether the registrant is a large accelerated filer, an accelerated filer, a non-accelerated filer, a smaller reporting company, or an emerging growth company. See the definitions of "large accelerated filer," "accelerated filer," "smaller reporting company," and "emerging growth company" in Rule 12b-2 of the Exchange Act:

Large accelerated filer Non-accelerated filer

Accelerated filer \Box

Smaller reporting company \Box

Emerging growth company \Box

If an emerging growth company, indicate by check mark if the registrant has elected not to use the extended transition period for complying with any new or revised financial accounting standards provided pursuant to Section 13(a) of the Exchange Act. o

Indicate by check mark whether the registrant is a shell company (as defined in Rule 12b-2 of the Exchange Act). Yes 🗌 No x

The number of shares of the issuer's Common Stock, \$0.0005 par value, outstanding as of July 21, 2020, was 158,313,471 shares.

BIOGEN INC. FORM 10-Q — Quarterly Report For the Quarterly Period Ended June 30, 2020

TABLE OF CONTENTS

PART I - FINANCIAL INFORMATION

Page

<u>96</u>

ltem 1.	Financial Statements (unaudited)	
	Condensed Consolidated Statements of Income — For the Three and Six Months Ended June 30, 2020 and 2019	<u>5</u>
	Condensed Consolidated Statements of Comprehensive Income — For the Three and Six Months Ended June 30, 2020 and 2019	<u>6</u>
	Condensed Consolidated Balance Sheets — As of June 30, 2020 and December 31, 2019	<u>7</u>
	Condensed Consolidated Statements of Cash Flows — For the Six Months Ended June 30, 2020 and 2019	<u>8</u>
	Condensed Consolidated Statements of Equity — For the Three and Six Months Ended June 30, 2020 and 2019	<u>9</u>
	Notes to Condensed Consolidated Financial Statements	<u>13</u>
ltem 2.	Management's Discussion and Analysis of Financial Condition and Results of Operations	<u>45</u>
Item 3.	Quantitative and Qualitative Disclosures About Market Risk	<u>72</u>
ltem 4.	Controls and Procedures	<u>75</u>
	PART II — OTHER INFORMATION	
Item 1.	Legal Proceedings	<u>76</u>
Item 1A.	Risk Factors	76
Item 2.	Unregistered Sales of Equity Securities and Use of Proceeds	<u>94</u>
ltem 6.	Exhibits	<u>95</u>

Signatures

NOTE REGARDING FORWARD-LOOKING STATEMENTS

This report contains forward-looking statements that are being made pursuant to the provisions of the Private Securities Litigation Reform Act of 1995 (the Act) with the intention of obtaining the benefits of the "Safe Harbor" provisions of the Act. These forward-looking statements may be accompanied by such words as "aim," "anticipate," "believe," "could," "estimate," "expect," "forecast," "goal," "intend," "may," "plan," "potential," "possible," "will," "would" and other words and terms of similar meaning. Reference is made in particular to forwardlooking statements regarding:

- the anticipated amount, timing and accounting of revenues; contingent, milestone, royalty and other payments under licensing, collaboration, acquisition or divestiture agreements; tax positions and contingencies; collectability of receivables; pre-approval inventory; cost of sales; research and development costs; compensation and other selling, general and administrative expenses; amortization of intangible assets; foreign currency exchange risk; estimated fair value of assets and liabilities; and impairment assessments;
- expectations, plans and prospects relating to sales, pricing, growth and launch of our marketed and pipeline products;
- the timing, outcome and impact of administrative, regulatory, legal and other proceedings related to our patents and other proprietary and intellectual property rights, tax audits, assessments and settlements, pricing matters, sales and promotional practices, product liability and other matters;
- · patent terms, patent term extensions, patent office actions and expected availability and period of regulatory exclusivity;
- the direct and indirect impact of COVID-19 on our business and operations, including sales, expenses, supply chain, manufacturing, research and development costs, clinical trials and employees;
- the potential impact of increased product competition in the markets in which we compete, including increased competition from generics, biosimilars, prodrugs and products approved under abbreviated regulatory pathways;
- our plans and investments in our core and emerging growth areas, as well as implementation of our corporate strategy;
- the drivers for growing our business, including our plans and intention to commit resources relating to research and development programs and business development opportunities, as well as the potential benefits and results of certain business development transactions;
- our ability to finance our operations and business initiatives and obtain funding for such activities;
- the costs and timing of potential clinical trials, filings and approvals, and the potential therapeutic scope of the development and commercialization of our and our collaborators' pipeline products;
- adverse safety events involving our marketed products, generic or biosimilar versions of our marketed products or any other products from the same class as one of our products;
- the potential impact of healthcare reform in the United States (U.S.) and measures being taken worldwide designed to reduce healthcare costs and limit the overall level of government expenditures, including the impact of pricing actions and reduced reimbursement for our products;
- our manufacturing capacity, use of third-party contract manufacturing organizations, plans and timing relating to changes in our manufacturing capabilities and activities in new or existing manufacturing facilities;
- the impact of the continued uncertainty of the credit and economic conditions in certain countries in Europe and our collection of accounts receivable in such countries;
- the potential impact on our results of operations and liquidity of the United Kingdom's (U.K.) departure from the European Union (E.U.);
- · lease commitments, purchase obligations and the timing and satisfaction of other contractual obligations; and
- the impact of new laws, regulatory requirements, judicial decisions and accounting standards.

These forward-looking statements involve risks and uncertainties, including those that are described in *Item 1A. Risk Factors* included in this report and elsewhere in this report that could cause actual results to differ materially from those reflected in such statements. You should not place undue reliance on these statements. Forward-looking statements speak only as of the date of this report. Except as required by law, we do not undertake any obligation to publicly update any forward-looking statements, whether as a result of new information, future developments or otherwise.

NOTE REGARDING COMPANY AND PRODUCT REFERENCES

References in this report to:

- "Biogen," the "company," "we," "us" and "our" refer to Biogen Inc. and its consolidated subsidiaries; and
- "RITUXAN" refers to both RITUXAN (the trade name for rituximab in the U.S., Canada and Japan) and MabThera (the trade name for rituximab outside the U.S., Canada and Japan).

NOTE REGARDING TRADEMARKS

AVONEX®, PLEGRIDY®, RITUXAN®, RITUXAN HYCELA®, SPINRAZA®, TECFIDERA®, TYSABRI®, VUMERITY® and ZINBRYTA® are registered trademarks of Biogen.

BENEPALI™, FLIXABI™, FUMADERM™ and IMRALDI™ are trademarks of Biogen.

ENBREL®, EYLEA®, FAMPYRATM, GAZYVA®, HUMIRA®, LUCENTIS®, OCREVUS®, REMICADE®, SkySTAR[™] and other trademarks referenced in this report are the property of their respective owners.

PART I FINANCIAL INFORMATION

BIOGEN INC. AND SUBSIDIARIES CONDENSED CONSOLIDATED STATEMENTS OF INCOME (unaudited, in millions, except per share amounts)

		ree Months June 30,		ix Months June 30,
	2020	2019	2020	2019
Revenues:				
Product, net	\$ 2,795.7	\$ 2,880.3	\$ 5,700.3	\$ 5,560.3
Revenues from anti-CD20 therapeutic programs	478.3	576.4	998.7	1,093.8
Other	407.6	160.0	516.9	452.4
Total revenues	3,681.6	3,616.7	7,215.9	7,106.5
Cost and expenses:				
Cost of sales, excluding amortization and impairment of acquired intangible assets	411.1	476.3	865.5	1,078.3
Research and development	647.6	484.8	1,123.9	1,048.5
Selling, general and administrative	555.1	587.6	1,125.2	1,155.3
Amortization and impairment of acquired intangible assets	61.5	70.1	133.0	138.3
Collaboration profit (loss) sharing	21.8	63.5	93.5	121.6
Loss on divestiture of Hillerød, Denmark manufacturing operations	—	(2.3)	_	113.2
(Gain) loss on fair value remeasurement of contingent consideration	10.0	(20.0)	5.5	(8.5)
Restructuring charges	—	0.8	—	1.2
Acquired in-process research and development	—	_	75.0	_
Total cost and expenses	1,707.1	1,660.8	3,421.6	3,647.9
Income from operations	1,974.5	1,955.9	3,794.3	3,458.6
Other income (expense), net	63.0	(197.4)	(57.5)	159.9
Income before income tax expense and equity in loss of investee, net of tax	2,037.5	1,758.5	3,736.8	3,618.5
Income tax expense	446.1	248.1	738.2	670.6
Equity in (income) loss of investee, net of tax	(15.1)	16.3	(0.4)	45.0
Net income	1,606.5	1,494.1	2,999.0	2,902.9
Net income (loss) attributable to noncontrolling interests, net of tax	64.4		57.8	
Net income attributable to Biogen Inc.	\$ 1,542.1	\$ 1,494.1	\$ 2,941.2	\$ 2,902.9
Net income per share:				
Basic earnings per share attributable to Biogen Inc.	\$ 9.60	\$ 7.85	\$ 17.65	\$ 15.01
Diluted earnings per share attributable to Biogen Inc.	\$ 9.59	\$ 7.85	\$ 17.61	\$ 14.99
Weighted-average shares used in calculating:				
Basic earnings per share attributable to Biogen Inc.	160.6	190.3	166.7	193.4
Diluted earnings per share attributable to Biogen Inc.	160.9	190.4	167.0	193.7

See accompanying notes to these unaudited condensed consolidated financial statements.

BIOGEN INC. AND SUBSIDIARIES CONDENSED CONSOLIDATED STATEMENTS OF COMPREHENSIVE INCOME (unaudited, in millions)

		ree Months June 30,		ix Months June 30,
	2020	2019	2020	2019
Net income attributable to Biogen Inc.	\$ 1,542.1	\$ 1,494.1	\$ 2,941.2	\$ 2,902.9
Other comprehensive income:				
Unrealized gains (losses) on securities available for sale, net of tax	8.7	3.3	0.9	10.2
Unrealized gains (losses) on cash flow hedges, net of tax	(51.2)	(37.9)	(17.4)	(21.0)
Gains (losses) on net investment hedges	(6.2)	11.7	16.8	25.7
Unrealized gains (losses) on pension benefit obligation, net of tax	0.1	0.1	0.9	0.7
Currency translation adjustment	16.9	(10.3)	(47.0)	(28.1)
Total other comprehensive income (loss), net of tax	(31.7)	(33.1)	(45.8)	(12.5)
Comprehensive income attributable to Biogen Inc.	1,510.4	1,461.0	2,895.4	2,890.4
Comprehensive income (loss) attributable to noncontrolling interests, net of tax	65.5	(0.4)	59.6	(0.4)
Comprehensive income	\$ 1,575.9	\$ 1,460.6	\$ 2,955.0	\$ 2,890.0

See accompanying notes to these unaudited condensed consolidated financial statements.

BIOGEN INC. AND SUBSIDIARIES CONDENSED CONSOLIDATED BALANCE SHEETS (unaudited, in millions, except per share amounts)

	As of June 30, 2020	As of December 31, 2019
ASSETS		
Current assets:		
Cash and cash equivalents	\$ 2,384.9	\$ 2,913.7
Marketable securities	1,942.7	1,562.2
Accounts receivable, net	2,133.6	1,880.5
Due from anti-CD20 therapeutic programs	441.1	590.2
Inventory	952.7	804.2
Other current assets	638.8	631.0
Total current assets	8,493.8	8,381.8
Marketable securities	922.8	1,408.1
Property, plant and equipment, net	3,330.7	3,247.3
Operating lease assets	436.2	427.0
Intangible assets, net	3,383.8	3,527.4
Goodwill	5,751.0	5,757.8
Deferred tax asset	1,710.2	3,232.1
Investments and other assets	1,483.3	1,252.8
Total assets	\$ 25,511.8	\$ 27,234.3
LIABILITIES AND EQUITY		
Current liabilities:		
Current portion of notes payable	\$ —	\$ 1,495.8
Taxes payable	576.7	71.4
Accounts payable	383.9	530.8
Accrued expenses and other	2,486.5	2,765.8
Total current liabilities	3,447.1	4,863.8
Notes payable	7,423.8	4,459.0
Deferred tax liability	1,461.5	2,810.8
Long-term operating lease liabilities	414.8	412.7
Other long-term liabilities	1,475.4	1,348.9
Total liabilities	14,222.6	13,895.2
Commitments and contingencies		
Equity:		
Biogen Inc. shareholders' equity:		
Preferred stock, par value \$0.001 per share	—	—
Common stock, par value \$0.0005 per share	0.1	0.1
Additional paid-in capital	—	_
Accumulated other comprehensive loss	(181.0)	(135.2)
Retained earnings	14,466.7	16,455.4
Treasury stock, at cost	(2,977.1)	(2,977.1)
Total Biogen Inc. shareholders' equity	11,308.7	13,343.2
Noncontrolling interests	(19.5)	(4.1)
Total equity	11,289.2	13,339.1
Total liabilities and equity	\$ 25,511.8	\$ 27,234.3

BIOGEN INC. AND SUBSIDIARIES CONDENSED CONSOLIDATED STATEMENTS OF CASH FLOWS (unaudited, in millions)

	For the Si Ended 3	x Months June 30,			
	2020	2019			
Cash flows from operating activities:					
Net income	\$ 2,999.0	\$ 2,902.9			
Adjustments to reconcile net income to net cash flows from operating activities:					
Depreciation, amortization and impairments	232.8	238.1			
Acquired in-process research and development	75.0	_			
Share-based compensation	115.8	98.0			
Gain on interest rate swap	(3.3)	_			
Contingent consideration	5.5	(8.5)			
Loss on divestiture of Hillerød, Denmark manufacturing operations		113.2			
Deferred income taxes	180.2	71.6			
Unrealized (gain) loss on strategic investments	(39.7)	(199.2)			
Other	85.3	91.1			
Changes in operating assets and liabilities, net:					
Accounts receivable	(268.8)	(2.9)			
Due from anti-CD20 therapeutic programs	149.1	(30.6)			
Inventory	(188.2)	108.7			
Accrued expenses and other current liabilities	(441.4)	(216.1)			
Income tax assets and liabilities	504.6	306.9			
Other changes in operating assets and liabilities, net	9.9	(49.7)			
Net cash flows provided by operating activities	3,415.8	3,423.5			
Cash flows from investing activities:	0,110.0				
Proceeds from sales and maturities of marketable securities	3,879.9	3,255.8			
Purchases of marketable securities	(3,753.9)	(2,075.1)			
Contingent consideration paid related to Fumapharm AG acquisition	(3,733.9)	(300.0)			
Acquisition of Nightstar Therapeutics plc, net of cash acquired		(744.4)			
Purchase of Sangamo Therapeutics, Inc. stock	(141.8)	(744.4)			
Purchases of property, plant and equipment	(254.7)	(314.0)			
Acquired in-process research and development	(75.0)	(314.0)			
Acquisitions of intangible assets	(37.0)	_			
		—			
Proceeds from settlement of net investment hedge	(7.8)	309.7			
Proceeds from sales of strategic investments	0.5				
Other	(200.0)	(4.0)			
Net cash flows provided by (used in) investing activities	(389.8)	128.0			
Cash flows from financing activities:	(5,000,4)	(0.057.0)			
Purchases of treasury stock	(5,029.1)	(3,057.3)			
Payments related to issuance of stock for share-based compensation arrangements, net	(19.2)	(23.6)			
Proceeds from borrowings	2,967.3	_			
Repayment of borrowings	(1,500.0)	_			
Cash proceeds from settlement of swap	3.3	_			
Net distribution to noncontrolling interest		4.3			
Other	19.0	21.6			
Net cash flows used in financing activities	(3,558.7)	(3,055.0)			
Net increase (decrease) in cash and cash equivalents	(532.7)	496.5			
Effect of exchange rate changes on cash and cash equivalents	3.9	2.3			
Cash and cash equivalents, beginning of the period	2,913.7	1,224.6			
Cash and cash equivalents, end of the period	\$ 2,384.9	\$ 1,723.4			

BIOGEN INC. AND SUBSIDIARIES CONDENSED CONSOLIDATED STATEMENTS OF EQUITY (unaudited, in millions)

	Preferr	ed stock	Comm	on stock	Additional	Accumulated other		Treasu	ury stock	Total Biogen Inc.		
	Shares	Amount	Shares	Amount	paid-in capital	comprehensive loss	Retained earnings	Shares	Amount	shareholders' equity	Noncontrolling interests	Total equity
Balance, March 31, 2020	_	\$ —	191.1	\$ 0.1	\$ 0.1	\$ (149.3)	\$15,673.1	(23.8)	\$(2,977.1)	\$ 12,546.9	\$ (10.0)	\$12,536.9
Net income		—	—	_	_	_	1,542.1	_	_	1,542.1	64.4	1,606.5
Other comprehensive income (loss), net of tax	_	_	_	_	_	(31.7)	_	_	_	(31.7)	1.1	(30.6)
Distribution to noncontrolling interest	_	_	_	_	_	_	_	_	_	_	(75.0)	(75.0)
Repurchase of common stock pursuant to the December 2019 Share Repurchase Program, at cost		_	_	_		_	_	(9.0)	(2,808.9)	(2,808.9)	_	(2,808.9)
Retirement of common stock pursuant to the December 2019 Share Repurchase Program, at cost	_	_	(9.0)	_	(60.7)	_	(2,748.2)	9.0	2,808.9	(2,0000)	_	(_,)
Issuance of common stock under stock option and stock purchase plans	_	_		_	11.1	_	(_]. (5.2)	_	_,	11.1	_	11.1
Issuance of common stock under stock award plan	_	_	_	_	_	_	(0.3)	_	_	(0.3)	_	(0.3)
Compensation related to share-based payments	_	_	_	_	49.5	_	_	_	_	49.5	_	49.5
Other	_								_	_		_
Balance, June 30, 2020	_	\$ —	182.1	\$ 0.1	\$	\$ (181.0)	\$14,466.7	(23.8)	\$(2,977.1)	\$ 11,308.7	\$ (19.5)	\$11,289.2

BIOGEN INC. AND SUBSIDIARIES CONDENSED CONSOLIDATED STATEMENTS OF EQUITY - (Continued) (unaudited, in millions)

	Preferr	ed st	tock	Commo	on stock	Accumulat Additional other paid-in comprehens		other	Retained	Treas	ury stock		Total ogen Inc. areholders'	Noncontrolling	Total
	Shares	Am	ount	Shares	Amount	capital	com	loss	earnings	Shares	Amount	5110	equity	interests	equity
Balance, December 31, 2019	_	\$	_	198.0	\$ 0.1	\$ —	\$	(135.2)	\$16,455.4	(23.8)	\$(2,977.1)	\$	13,343.2	\$ (4.1)	\$13,339.1
Net income Other comprehensive income (loss), net of tax	-		_	_	_	_		(45.8)	2,941.2	_	-		2,941.2 (45.8)	57.8	2,999.0
Distribution to noncontrolling	_		—	_	_	_		(45.6)	_	_	_		(45.6)		(44.0)
interest Repurchase of common stock pursuant to the March 2019 Share Repurchase Program, at cost	_		_	_	_	_		_	_	(4.1)	(1,279.1)		(1,279.1)	(75.0)	(75.0) (1,279.1)
Retirement of common stock pursuant to the March 2019 Share Repurchase Program, at													(1,2,0,1)		(1,2,10,2)
cost Repurchase of common stock pursuant to the December 2019 Share Repurchase Program, at cost	_		_	(4.1)	_	(71.0)		_	(1,208.1)	4.1 (12.2)	1,279.1		(3,750.0)	_	(3,750.0)
Retirement of common stock pursuant to the December 2019 Share Repurchase Program, at cost	_		_	(12.2)	_	(76.2)		_	(3,673.8)	12.2	3,750.0		_	_	
Issuance of common stock under stock option and stock purchase															
plans Issuance of common stock under stock	_		_	0.1	_	29.1		_	_	_	_		29.1	_	29.1
award plan Compensation related to share-based payments				0.3	_				(48.0)	_	_		(48.0)		(48.0)
Other			_			(0.7)			_				(0.7)	_	(0.7)
Balance, June 30, 2020	_	\$	_	182.1	\$ 0.1	\$ -	\$	(181.0)	\$14,466.7	(23.8)	\$(2,977.1)	\$	11,308.7	\$ (19.5)	\$11,289.2

BIOGEN INC. AND SUBSIDIARIES CONDENSED CONSOLIDATED STATEMENTS OF EQUITY - (Continued) (unaudited, in millions)

	Preferr	ed stock	Commo	on stock	Additional	Accumulated other		Treas	sury stock	Total Biogen Inc.		
	Shares	Amount	Shares	Amount	paid-in capital	comprehensive loss	Retained earnings	Shares	Amount	shareholders' equity	Noncontrolling interests	Total equity
Balance, March 31, 2019	_	\$ —	219.0	\$ 0.1	\$ —	\$ (219.8)	\$ 17,026.7	(23.8)	\$ (2,977.1)	\$ 13,829.9	\$ (7.9)	\$ 13,822.0
Net income	_	_	_	_	_	—	1,494.1	_	_	1,494.1	—	1,494.1
Other comprehensive income (loss), net of tax	_	_	_	_	_	(33.1)	_	_	_	(33.1)	(0.4)	(33.5)
Capital contribution by noncontrolling interest	_	_	_	_	_	_	_	_	_	_	4.2	4.2
Repurchase of common stock pursuant to the March 2019 Share Repurchase Program, at cost	_	_	_	_	_	_	_	(3.9)	(909.9)	(909.9)	_	(909.9)
Retirement of common stock pursuant to the March 2019 Share Repurchase Program, at cost	_	_	(3.9)	_	(19.7)	_	(890.2)	3.9	909.9	_	_	_
Repurchase of common stock pursuant to the 2018 Share Repurchase Program, at cost		_	_	_	_	_	_	(6.5)	(1,491.6)	(1,491.6)	_	(1,491.6)
Retirement of common stock pursuant to the 2018 Share Repurchase Program, at cost	_	_	(6.5)	_	(44.9)	_	(1,446.7)	6.5	1,491.6	_	_	_
Issuance of common stock under stock option and stock purchase plans		_	_	_	9.6	_	_	_	_	9.6	_	9.6
Issuance of common stock under stock award plan		_	_	_	_	_	(1.1)	_	_	(1.1)	_	(1.1)
Compensation related to share- based payments					55.0					55.0		55.0
Balance, June 30, 2019		\$	208.6	\$ 0.1	\$	\$ (252.9)	\$ 16,182.8	(23.8)	\$ (2,977.1)	\$ 12,952.9	\$ (4.1)	\$ 12,948.8

BIOGEN INC. AND SUBSIDIARIES CONDENSED CONSOLIDATED STATEMENTS OF EQUITY - (Continued) (unaudited, in millions)

	Preferr	ed stock	Comm	mmon stock Additio		Accumu othe			Treasury stock		Total Biogen Inc.		Inc.		n Total
	Shares	Amount	Shares	Amount	paid-in capital	compreh loss		Retained earnings	Shares	Amount	sha	areholders' equity	Nonconti intere		Total equity
Balance, December 31, 2018	_	\$ —	221.0	\$ 0.1	\$ —	\$ (2	240.4)	\$16,257.0	(23.8)	\$(2,977.1)	\$	13,039.6	\$	(8.0)	\$ 13,031.6
Net income	_	—	—	_	_		—	2,902.9	—	_		2,902.9		—	2,902.9
Other comprehensive income (loss), net of tax		_	_	_	_	1	(12.5)	_	_	_		(12.5)		(0.4)	(12.9)
Capital contribution by noncontrolling interest	_	_	_	_			_	_	_	_		_		4.3	4.3
Repurchase of common stock pursuant to the March 2019 Share Repurchase Program, at cost									(3.9)	(909.9)		(909.9)			(909.9)
Retirement of common stock pursuant to the March 2019 Share Repurchase Program, at cost		_	(3.9)	_	(19.7)		_	(890.2)	(3.9)	(909.9)		(909.9)		_	(909.9)
Repurchase of common stock pursuant to the 2018 Share Repurchase Program, at cost	_	_	_	_	_		_	_	(8.9)	(2,147.4)		(2,147.4)		_	(2,147.4)
Retirement of common stock pursuant to the 2018 Share Repurchase Program, at cost	_	_	(8.9)	_	(110.5)		_	(2,036.9)	8.9	2.147.4		_		_	_
Issuance of common stock under stock option and stock purchase plans	_	_	0.1	_	26.2		_	_	_	, 		26.2		_	26.2
Issuance of common stock under stock award plan	_		0.3	_	_		_	(50.0)	_	_		(50.0)		_	(50.0)
Compensation related to share-based payments					104.0							104.0		_	104.0
Balance, June 30, 2019		<u>\$ </u>	208.6	\$ 0.1	<u>\$ </u>	\$ (2	252.9)	\$16,182.8	(23.8)	\$(2,977.1)	\$	12,952.9	\$	(4.1)	\$ 12,948.8

See accompanying notes to these unaudited condensed consolidated financial statements.

1. Summary of Significant Accounting Policies

References in these notes to "Biogen," the "company," "we," "us" and "our" refer to Biogen Inc. and its consolidated subsidiaries.

Business Overview

Biogen is a global biopharmaceutical company focused on discovering, developing and delivering worldwide innovative therapies for people living with serious neurological and neurodegenerative diseases as well as related therapeutic adjacencies. Our core growth areas include multiple sclerosis (MS) and neuroimmunology; Alzheimer's disease (AD) and dementia; neuromuscular disorders, including spinal muscular atrophy (SMA) and amyotrophic lateral sclerosis (ALS); movement disorders, including Parkinson's disease; and ophthalmology. We are also focused on discovering, developing and delivering worldwide innovative therapies in our emerging growth areas of immunology; neurocognitive disorders; acute neurology; and pain. In addition, we commercialize biosimilars of advanced biologics. We support our drug discovery and development efforts through the commitment of significant resources to discovery, research and development programs and business development opportunities.

Our marketed products include TECFIDERA, VUMERITY, AVONEX, PLEGRIDY, TYSABRI and FAMPYRA for the treatment of MS; SPINRAZA for the treatment of SMA; and FUMADERM for the treatment of severe plaque psoriasis. We also have certain business and financial rights with respect to RITUXAN for the treatment of non-Hodgkin's lymphoma, chronic lymphocytic leukemia (CLL) and other conditions; RITUXAN HYCELA for the treatment of non-Hodgkin's lymphoma and CLL; GAZYVA for the treatment of CLL and follicular lymphoma; OCREVUS for the treatment of primary progressive MS and relapsing MS; and other potential anti-CD20 therapies pursuant to our collaboration arrangements with Genentech, Inc. (Genentech), a wholly-owned member of the Roche Group. For additional information on our collaboration arrangements with Genentech, please read *Note 18, Collaborative and Other Relationships*, to our consolidated financial statements included in our Annual Report on Form 10-K for the year ended December 31, 2019 (2019 Form 10-K).

Our innovative drug development and commercialization activities are complemented by our biosimilar business that expands access to medicines and reduces the cost burden for healthcare systems. Through Samsung Bioepis Co., Ltd. (Samsung Bioepis), our joint venture with Samsung BioLogics Co., Ltd. (Samsung BioLogics), we market and sell BENEPALI, an etanercept biosimilar referencing ENBREL, IMRALDI, an adalimumab biosimilar referencing HUMIRA, and FLIXABI, an infliximab biosimilar referencing REMICADE, in certain countries in Europe and have exclusive rights to commercialize these products in China. Additionally, we have exclusive rights to commercialize two potential ophthalmology biosimilar products, SB11 referencing LUCENTIS and SB15 referencing EYLEA, in major markets worldwide, including the United States (U.S.), Canada, Europe, Japan and Australia. For additional information on our collaboration arrangements with Samsung Bioepis, please read *Note 17, Collaborative and Other Relationships*, to these unaudited condensed consolidated financial statements).

Basis of Presentation

In the opinion of management, our condensed consolidated financial statements include all adjustments, consisting of normal recurring accruals, necessary for a fair statement of our financial statements for interim periods in accordance with accounting principles generally accepted in the United States (U.S. GAAP). The information included in this quarterly report on Form 10-Q should be read in conjunction with our audited consolidated financial statements and the accompanying notes included in our 2019 Form 10-K. Our accounting policies are described in the *Notes to Consolidated Financial Statements* in our 2019 Form 10-K and updated, as necessary, in this report. The year-end condensed consolidated balance sheet data presented for comparative purposes was derived from our audited financial statements but does not include all disclosures required by U.S. GAAP. The results of operations for the three and six months ended June 30, 2020, are not necessarily indicative of the operating results for the full year or for any other subsequent interim period.

We operate as one operating segment, focused on discovering, developing and delivering worldwide innovative therapies for people living with serious neurological and neurodegenerative diseases as well as related therapeutic adjacencies.

Consolidation

Our condensed consolidated financial statements reflect our financial statements, those of our wholly-owned subsidiaries and those of certain variable interest entities where we are the primary beneficiary. For consolidated entities where we own or are exposed to less than 100% of the economics, we record net income (loss) attributable to noncontrolling interests in our condensed consolidated statements of income equal to the percentage of the economic or ownership interest retained in such entities by the respective noncontrolling parties. Intercompany balances and transactions are eliminated in consolidation.

In determining whether we are the primary beneficiary of a variable interest entity, we apply a qualitative approach that determines whether we have both (1) the power to direct the economically significant activities of the entity and (2) the obligation to absorb losses of, or the right to receive benefits from, the entity that could potentially be significant to that entity. These considerations impact the way we account for our existing collaborative relationships and other arrangements. We continuously assess whether we are the primary beneficiary of a variable interest entity as changes to existing relationships or future transactions may result in us consolidating or deconsolidating one or more of our collaborators or partners.

Use of Estimates

The preparation of our condensed consolidated financial statements requires us to make estimates, judgments and assumptions that may affect the reported amounts of assets, liabilities, equity, revenues and expenses and related disclosure of contingent assets and liabilities. On an ongoing basis we evaluate our estimates, judgments and methodologies. We base our estimates on historical experience and on various other assumptions that we believe are reasonable, the results of which form the basis for making judgments about the carrying values of assets, liabilities and equity and the amount of revenues and expenses. Actual results may differ from these estimates.

The full extent to which the COVID-19 pandemic will directly or indirectly impact our business, results of operations and financial condition, including sales, expenses, reserves and allowances, manufacturing, clinical trials, research and development costs and employee-related amounts, will depend on future developments that are highly uncertain, including as a result of new information that may emerge concerning COVID-19 and the actions taken to contain or treat COVID-19, as well as the economic impact on local, regional, national and international customers and markets. We have made estimates of the impact of COVID-19 within our condensed consolidated financial statements and there may be changes to those estimates in future periods.

New Accounting Pronouncements

From time to time, new accounting pronouncements are issued by the Financial Accounting Standards Board (FASB) or other standard setting bodies that we adopt as of the specified effective date. Unless otherwise discussed below, we do not believe that the adoption of recently issued standards have or may have a material impact on our condensed consolidated financial statements or disclosures.

Credit Losses

In June 2016 the FASB issued Accounting Standards Update (ASU) No. 2016-13, *Financial Instruments - Credit Losses (Topic 326): Measurement of Credit Losses on Financial Instruments.* The FASB subsequently issued amendments to ASU 2016-13, which have the same effective date and transition date of January 1, 2020. This standard requires entities to estimate an expected lifetime credit loss on financial assets ranging from short-term trade accounts receivable to long-term financings and report credit losses using an expected losses model rather than the incurred losses model that was previously used, and establishes additional disclosures related to credit risks. For available-for-sale debt securities with unrealized losses, this standard now requires allowances to be recorded instead of reducing the amortized cost of the investment. This standard limits the amount of credit losses to be recognized for available-for-sale debt securities to the amount by which carrying value exceeds fair value and requires the reversal of previously recognized credit losses if fair value increases.

This standard became effective for us on January 1, 2020, and based on the composition of our trade receivables, investment portfolio and other financial assets, current economic conditions and historical credit loss activity, the adoption of this standard did not have a material impact on our condensed consolidated financial statements and related disclosures. During the three and six months ended June 30, 2020, we recorded an immaterial amount associated with expected credit losses related to outstanding trade receivables in certain foreign countries that have been disproportionately impacted by the COVID-19 pandemic.

Fair Value Measurements

In August 2018 the FASB issued ASU No. 2018-13, *Fair Value Measurement (Topic 820): Disclosure Framework - Changes to the Disclosure Requirements for Fair Value Measurement*. This standard modifies certain disclosure requirements on fair value measurements. This standard became effective for us on January 1, 2020, and did not have a material impact on our disclosures. For the new disclosures regarding our Level 3 instruments, please read *Note 7, Fair Value Measurements*, to these condensed consolidated financial statements.

Internal Use Software

In August 2018 the FASB issued ASU No. 2018-15, *Intangibles—Goodwill and Other—Internal-Use Software (Subtopic 350-40): Customer's Accounting for Implementation Costs Incurred in a Cloud Computing Arrangement That Is a Service Contract.* This standard clarifies the accounting for implementation costs in cloud computing arrangements. This standard became effective for us on January 1, 2020, and was adopted on a prospective basis, resulting in an immaterial amount of additional assets being recorded on our condensed consolidated balance sheets.

Collaborative Arrangements

In November 2018 the FASB issued ASU No. 2018-18, *Collaborative Arrangements (Topic 808): Clarifying the Interaction between Topic 808 and Topic 606.* This standard makes targeted improvements for collaborative arrangements as follows:

- Clarifies that certain transactions between collaborative arrangement participants should be accounted for as revenue under Accounting Standards Codification (ASC) 606, *Revenue from Contracts with Customers*, when the collaborative arrangement participant is a customer in the context of a unit of account. In those situations, all the guidance in ASC 606 should be applied, including recognition, measurement, presentation and disclosure requirements;
- Adds unit-of-account guidance to ASC 808, Collaborative Arrangements, to align with the guidance in ASC 606 (that is, a distinct good or service) when an entity is assessing whether the collaborative arrangement or a part of the arrangement is within the scope of ASC 606; and
- Precludes a company from presenting transactions with collaborative arrangement participants that are not directly related to sales to third parties with revenue recognized under ASC 606 if the collaborative arrangement participant is not a customer.

This standard became effective for us on January 1, 2020, and did not have a material impact on our condensed consolidated financial statements and related disclosures.

2. Acquisitions

BIIB118 Acquisition

In March 2020 we acquired BIIB118 (formerly known as PF-05251749), a novel CNS-penetrant small molecule inhibitor of casein kinase 1, for the potential treatment of patients with behavioral and neurological symptoms across various psychiatric and neurological diseases from Pfizer Inc. (Pfizer). We plan to develop the Phase 1 asset for the potential treatment of sundowning in AD and irregular sleep wake rhythm disorder in Parkinson's disease.

In connection with this acquisition, we made an upfront payment of \$75.0 million to Pfizer, which was accounted for as an asset acquisition and recorded as acquired in-process research and development (IPR&D) in our condensed consolidated statements of income as BIIB118 has not yet reached technological feasibility. We may also pay Pfizer up to \$635.0 million in potential additional development and commercialization milestone payments, as well as tiered royalties in the high single digits to sub-teens.

Acquisition of Nightstar Therapeutics plc

In June 2019 we completed our acquisition of all of the outstanding shares of Nightstar Therapeutics plc (NST), a clinical-stage gene therapy company focused on adeno-associated virus (AAV) treatments for inherited retinal disorders. As a result of this acquisition, we added two mid- to late-stage clinical assets, as well as preclinical programs, in ophthalmology. These assets include BIIB111 (timrepigene emparvovec), which is in Phase 3 development for the potential treatment of choroideremia, a rare, degenerative, X-linked inherited retinal disorder that leads to blindness and currently has no approved treatments, and BIIB112 (RPGR gene therapy), which is in Phase 2/3 development for the potential treatment of X-linked retinitis pigmentosa, which is a rare inherited retinal disease with no currently approved treatments.

Under the terms of this acquisition, we paid NST shareholders \$25.50 in cash for each issued and outstanding NST share, which totaled \$847.6 million. In addition, we paid \$4.6 million in cash for equity compensation, which is attributable to pre-combination services and was reflected as a component of the total purchase price paid. The fair value of equity compensation attributable to the post-combination service period was \$26.2 million, of which \$18.4 million was recognized as a charge to selling, general and administrative expense with the remaining \$7.8 million as a charge to research and development expense in our condensed consolidated statements of income. These amounts were associated with the accelerated vesting of stock options previously granted to NST employees and were fully paid in cash as of June 30, 2019. We funded this acquisition through available cash and accounted for it as an acquisition of a business. We finalized purchase accounting for this acquisition in the fourth quarter of 2019.

For additional information on our acquisition of NST, please read *Note 2, Acquisitions,* to our consolidated financial statements included in our 2019 Form 10-K.

3. Divestitures

Divestiture of Hillerød, Denmark Manufacturing Operations

In March 2019 we entered into a share purchase agreement with FUJIFILM Corporation (FUJIFILM) to sell all of the outstanding shares of our subsidiary that owned our biologics manufacturing operations in Hillerød, Denmark. We determined that the assets and liabilities related to our Hillerød, Denmark manufacturing operations met the criteria to be classified as held for sale. For the six months ended June 30, 2019, we recorded a loss of approximately \$174.5 million in our condensed consolidated statements of income. This estimated loss included a pre-tax loss of \$113.2 million, which reflected a \$2.3 million decrease to our original estimate as of March 31, 2019, reflecting our estimated fair value of the assets and liabilities held for sale as of June 30, 2019, adjusted for our expected costs to sell our Hillerød, Denmark manufacturing operations of approximately \$10.0 million and included our initial estimate of the fair value of an adverse commitment of approximately \$120.0 million associated with the guarantee of future minimum batch production at the Hillerød facility. The value of this adverse commitment was determined using a probability-weighted estimate of future manufacturing activity. In addition, we recorded a tax expense of \$61.3 million related to the planned transaction during the six months ended June 30, 2019.

In August 2019 this transaction closed and we received approximately \$881.9 million in cash, which may be adjusted based on the contractual terms discussed below. We determined that the operations disposed of in this transaction did not meet the criteria to be classified as discontinued operations under the applicable guidance.

As part of this transaction, we provided FUJIFILM with certain minimum batch production commitment guarantees. There is a risk that the minimum contractual batch production commitments will not be met. Our estimate of the adverse commitment obligation is approximately \$74.0 million as of June 30, 2020 and December 31, 2019. We developed this estimate using a probability-weighted estimate of future manufacturing activity and may adjust this estimate based upon changes in business conditions, which may result in the increase or reduction of this adverse commitment obligation in subsequent periods. We also may be obligated to indemnify FUJIFILM for liabilities that existed relating to certain business activities incurred prior to the closing of this transaction. Our estimate of the fair value of the adverse commitment obligation is a Level 3 measurement and is based on forecasted batch production at the Hillerød facility.

In addition, we may earn certain contingent payments based on future manufacturing activities at the Hillerød facility. For the disposition of a business, our policy is to recognize contingent consideration when the consideration is realizable. Consistent with our assessment as of the transaction date, we currently believe the probability of earning these payments is remote and therefore we did not include these contingent payments in our calculation of the fair value of the operations.

As part of this transaction, we entered into certain manufacturing services agreements with FUJIFILM pursuant to which FUJIFILM will use the Hillerød facility to produce commercial products for us, such as TYSABRI, as well as other third-party products. In addition, we sold to FUJIFILM \$41.8 million of raw materials that were remaining at the Hillerød facility on the closing date of this transaction in the third quarter of 2019. These materials were sold at cost, which approximated fair value.

4. Revenues

Product Revenues

Revenues by product are summarized as follows:

	For the Three Months Ended June 30,														
(In millions)	2020								2019						
	United States			Rest of World		Total		United States		Rest of World		Total			
Multiple Sclerosis (MS):															
Fumarate*	\$	921.7	\$	268.6	\$	1,190.3	\$	869.8	\$	280.4	\$	1,150.2			
Interferon**		345.6		135.8		481.4		379.7		174.7		554.4			
TYSABRI		244.1		187.9		432.0		264.3		211.0		475.3			
FAMPYRA			<u> </u>	23.0		23.0		_		24.1		24.1			
Subtotal: MS product revenues		1,511.4		615.3		2,126.7		1,513.8		690.2		2,204.0			
Spinal Muscular Atrophy:															
SPINRAZA		210.3		284.3		494.6		230.6		257.6		488.2			
Biosimilars:															
BENEPALI		—		106.2		106.2		_		120.3		120.3			
IMRALDI		—		44.8		44.8		_		47.3		47.3			
FLIXABI			<u> </u>	20.6		20.6		_		16.8		16.8			
Subtotal: Biosimilar product revenues		—		171.6		171.6		_		184.4		184.4			
Other:															
FUMADERM				2.8		2.8		_		3.7		3.7			
Total product revenues	\$	1,721.7	\$	1,074.0	\$	2,795.7	\$	1,744.4	\$	1,135.9	\$	2,880.3			

*Fumarate includes TECFIDERA and VUMERITY. VUMERITY became commercially available in the U.S. in November 2019. **Interferon includes AVONEX and PLEGRIDY.

		For the Six Months Ended June 30,													
(In millions)		2019													
		United States		Rest of World		Total		United States	Rest of World			Total			
Multiple Sclerosis (MS):															
Fumarate*	\$	1,699.2	\$	591.9	\$	2,291.1	\$	1,587.5	\$	561.5	\$	2,149.0			
Interferon**		638.2		309.2		947.4		707.0		348.3		1,055.3			
TYSABRI		521.8		432.6		954.4		509.3		426.4		935.7			
FAMPYRA		_		51.3		51.3		_		47.0		47.0			
Subtotal: MS product revenues		2,859.2		1,385.0		4,244.2		2,803.8		1,383.2		4,187.0			
Spinal Muscular Atrophy:															
SPINRAZA		445.7		613.9		1,059.6		453.9		552.8		1,006.7			
Biosimilars:															
BENEPALI		_		239.7		239.7		—		244.3		244.3			
IMRALDI		—		106.4		106.4		_		83.0		83.0			
FLIXABI		_		44.3		44.3		_		31.5		31.5			
Subtotal: Biosimilar product revenues		—		390.4		390.4		_		358.8		358.8			
Other:															
FUMADERM		_		6.1		6.1				7.8		7.8			
Total product revenues	\$	3,304.9	\$	2,395.4	\$	5,700.3	\$	3,257.7	\$	2,302.6	\$	5,560.3			

*Fumarate includes TECFIDERA and VUMERITY. VUMERITY became commercially available in the U.S. in November 2019.

**Interferon includes AVONEX and PLEGRIDY.

We recognized revenues from two wholesalers accounting for 31.7% and 17.9% of gross product revenues for the three months ended June 30, 2020, and 30.8% and 16.2% of gross product revenues for the six months ended June 30, 2020.

We recognized revenues from two wholesalers accounting for 30.5% and 18.2% of gross product revenues for the three months ended June 30, 2019, and 30.9% and 16.3% of gross product revenues for the six months ended June 30, 2019.

An analysis of the change in reserves for discounts and allowances is summarized as follows:

(In millions)	 Discounts	Contractual Adjustments	 Returns	Total		
Balance, as of December 31, 2019	\$ 131.1	\$ 1,027.3	\$ 40.5	\$	1,198.9	
Current provisions relating to sales in current year	387.5	1,624.2	9.9		2,021.6	
Adjustments relating to prior years	(1.3)	(25.7)	0.7		(26.3)	
Payments/credits relating to sales in current year	(251.4)	(1,018.7)	—		(1,270.1)	
Payments/credits relating to sales in prior years	 (126.5)	 (612.9)	 (10.0)		(749.4)	
Balance, as of June 30, 2020	\$ 139.4	\$ 994.2	\$ 41.1	\$	1,174.7	

The total reserves above, which are included in our condensed consolidated balance sheets, are summarized as follows:

(In millions)	As of June 30, 2020	 As of December 31, 2019
Reduction of accounts receivable, net	\$ 223.4	\$ 197.8
Component of accrued expenses and other	951.3	 1,001.1
Total revenue-related reserves	\$ 1,174.7	\$ 1,198.9

Revenues from Anti-CD20 Therapeutic Programs

Revenues from anti-CD20 therapeutic programs are summarized below. For the purposes of this footnote we refer to RITUXAN and RITUXAN HYCELA collectively as RITUXAN.

		hree Months d June 30,		ix Months June 30,
(In millions)	2020	2020 2019		2019
Biogen's share of pre-tax profits in the U.S. for RITUXAN and GAZYVA	\$ 257.5	\$ 377.2	\$ 598.8	\$ 768.0
Other revenues from anti-CD20 therapeutic programs	220.8	199.2	399.9	325.8
Total revenues from anti-CD20 therapeutic programs	\$ 478.3	\$ 576.4	\$ 998.7	\$ 1,093.8

For additional information on our collaboration arrangements with Genentech, please read *Note 18, Collaborative and Other Relationships*, to our consolidated financial statements included in our 2019 Form 10-K.

Other Revenues

Other revenues are summarized as follows:

	For the Three Months Ended June 30,					For the Six Months Ended June 30,			
(In millions)		2020 2019				2020	2019		
Revenues from collaborative and other relationships:									
Profit (loss) earned under our 50% share of the co-promotion losses on ZINBRYTA in the U.S. with AbbVie Inc.	\$	0.5	\$	(0.1)	\$	0.7	\$	(0.5)	
Revenues earned under our technical development agreement, manufacturing services agreements and royalty revenues on biosimilar products with Samsung Bioepis		4.5		52.2		8.2		77.0	
Other royalty and corporate revenues:									
Royalty		7.1		2.7		18.5		6.6	
Other corporate		395.5		105.2		489.5		369.3	
Total other revenues	\$	407.6	\$	160.0	\$	516.9	\$	452.4	

During the third quarter of 2019 we amended our agreement with a contract manufacturing customer, pursuant to which we licensed certain of our manufacturing-related intellectual property to the customer. In the second quarter of 2020 the customer received regulatory approval for its product that is being manufactured using certain of our manufacturing-related intellectual property. As a result, we are entitled to \$500.0 million in a series of three payments. The first payment became due upon regulatory approval of such product and was received during the second quarter of 2020. Subsequent payments are due on the first and second anniversaries of the regulatory approval.

Other corporate revenues for the three and six months ended June 30, 2020, reflect \$329.4 million related to the delivery of the license for certain of our manufacturing-related intellectual property under the amended agreement discussed above. We have allocated the remaining \$170.6 million of the \$500.0 million transaction price to the performance of manufacturing product supply services for the customer, which we expect to perform through 2026. The value allocated to the manufacturing services was based on expected demand for supply and the fair value of comparable manufacturing and development services.

5. Inventory

The components of inventory are summarized as follows:

(In millions)	Ju	As of ine 30, 2020	De	As of cember 31, 2019
Raw materials	\$	244.7	\$	169.7
Work in process		509.1		460.0
Finished goods		198.9		174.5
Total inventory	\$	952.7	\$	804.2

6. Intangible Assets and Goodwill

Intangible Assets

Intangible assets, net of accumulated amortization, impairment charges and adjustments, are summarized as follows:

		As of June 30, 2020							As	of De	ecember 31, 2	2019	
(In millions)	Estimated Life				cumulated	Net			Cost	Accumulated Amortization			Net
Completed technology	4-28 years	\$	7,379.3	\$	(5,014.4)	\$	2,364.9	\$	7,379.3	\$	(4,881.4)	\$	2,497.9
In-process research and development	Indefinite until commercialization		954.9		_		954.9		965.5		_		965.5
Trademarks and trade names	Indefinite		64.0		_		64.0		64.0		_		64.0
Total intangible assets		\$	8,398.2	\$	(5,014.4)	\$	3,383.8	\$	8,408.8	\$	(4,881.4)	\$	3,527.4

For the three and six months ended June 30, 2020, amortization and impairment of acquired intangible assets totaled \$61.5 million and \$133.0 million, respectively, compared to \$70.1 million and \$138.3 million, respectively, in the prior year comparative periods. We had no impairment charges for the three and six months ended June 30, 2020 and 2019.

Completed Technology

Completed technology primarily relates to our acquisition of all remaining rights to TYSABRI from Elan Pharma International Ltd., an affiliate of Elan Corporation plc, and milestone payments made to Alkermes Pharma Ireland Limited, a subsidiary of Alkermes plc, following the approval of VUMERITY in the U.S. in October 2019, net of accumulated amortization.

IPR&D Related to Business Combinations

IPR&D represents the fair value assigned to research and development assets that we acquired as part of a business combination and had not yet reached technological feasibility at the date of acquisition. Included in IPR&D balances are adjustments related to foreign currency exchange rate fluctuations. We review amounts capitalized as acquired IPR&D for impairment annually, as of October 31, and whenever events or changes in circumstances indicate to us that the carrying value of the assets might not be recoverable. The carrying value associated with our IPR&D assets as of June 30, 2020, relates to the various IPR&D programs we acquired in connection with our acquisitions of NST, Convergence Pharmaceuticals Holdings Ltd. (Convergence) and Biogen International Neuroscience GmbH (BIN). The majority of the balance relates to our acquisition of NST in June 2019 whereby we acquired IPR&D programs with an estimated fair value of approximately \$700.0 million.

Vixotrigine

In the periods since we acquired vixotrigine (BIIB074), there have been numerous delays in the initiation of Phase 3 studies for the potential treatment of trigeminal neuralgia (TGN) as we engaged with the U.S. Food and Drug Administration (FDA) regarding the design of the Phase 3 studies and awaited data and insights from mid-stage clinical trials of vixotrigine in other indications that have since been completed. The fair value of the TGN asset is not significantly in excess of carrying value. As of June 30, 2020, the carrying value associated with our vixotrigine IPR&D assets was \$160.2 million.



Estimated Future Amortization of Intangible Assets

The estimated future amortization of acquired intangible assets for the next five years is expected to be as follows:

(In millions)	Ju	As of ine 30, 2020
2020 (remaining six months)	\$	126.0
2021		220.0
2022		220.0
2023		230.0
2024		230.0
2025		220.0

Goodwill

The following table provides a roll forward of the changes in our goodwill balance:

(In millions)	As of June 30, 2020
Goodwill, beginning of period	\$ 5,757.8
Other	(6.8)
Goodwill, end of period	\$ 5,751.0

As of June 30, 2020, we had no accumulated impairment losses related to goodwill. Other includes adjustments related to foreign currency exchange rate fluctuations.

7. Fair Value Measurements

The tables below present information about our assets and liabilities that are regularly measured and carried at fair value and indicate the level within the fair value hierarchy of the valuation techniques we utilized to determine such fair value:

As of June 30, 2020 (In millions)	Total	 Quoted Prices in Active Markets (Level 1)		gnificant Other servable Inputs (Level 2)	 Significant Unobservable Inputs (Level 3)
Assets:					
Cash equivalents	\$ 1,869.6	\$ —	\$	1,869.6	\$ —
Marketable debt securities:					
Corporate debt securities	1,790.2	—		1,790.2	—
Government securities	966.8	—		966.8	—
Mortgage and other asset backed securities	108.5	—		108.5	—
Marketable equity securities	527.0	344.3		182.7	—
Derivative contracts	59.9	—		59.9	—
Plan assets for deferred compensation	27.7	 _		27.7	 —
Total	\$ 5,349.7	\$ 344.3	\$	5,005.4	\$
Liabilities:					
Derivative contracts	\$ 14.3	\$ _	\$	14.3	\$ —
Contingent consideration obligations	351.6	_	_	_	 351.6
Total	\$ 365.9	\$ _	\$	14.3	\$ 351.6

As of December 31, 2019 (In millions)		Total	Q	Quoted Prices in Active Markets (Level 1)	Significant Other Observable Inputs (Level 2)			Significant Unobservable Inputs (Level 3)		
Assets:										
Cash equivalents	\$	2,541.1	\$	_	\$	2,541.1	\$	_		
Marketable debt securities:										
Corporate debt securities		1,695.1		_		1,695.1		_		
Government securities		1,013.9		_		1,013.9		_		
Mortgage and other asset backed securities		261.3		_		261.3		_		
Marketable equity securities		337.5		7.9		329.6		_		
Derivative contracts		43.8		_		43.8		_		
Plan assets for deferred compensation		27.7		_		27.7		_		
Total	\$	5,920.4	\$	7.9	\$	5,912.5	\$			
Liabilities:										
Derivative contracts	\$	8.3	\$	_	\$	8.3	\$	_		
Contingent consideration obligations		346.1		_		_		346.1		
Total	\$	354.4	\$	_	\$	8.3	\$	346.1		

There have been no material impairments of our assets measured and carried at fair value during the three and six months ended June 30, 2020. In addition, there were no changes in valuation techniques during the three and six months ended June 30, 2020. The fair value of Level 2 instruments classified as cash equivalents and marketable debt securities was determined through third-party pricing services. The fair value of Level 2 instruments classified as marketable equity securities represents our investment in Sangamo Therapeutics, Inc. (Sangamo) common stock and is valued using an option pricing valuation model as the investment is subject to certain holding period restrictions. For additional information on our investment in Sangamo common stock, please read *Note 8, Financial Instruments*, to these condensed consolidated financial statements

Our investments in marketable equity securities also include shares of Ionis Pharmaceuticals, Inc. (Ionis) common stock acquired in June 2018. Our shares in Ionis common stock were initially subject to certain holding period restrictions that expired during the first quarter of 2020. The fair value of this investment was a Level 1 measurement as of June 30, 2020.

For a description of our validation procedures related to prices provided by third-party pricing services and our option pricing valuation model, please read *Note 1*, *Summary of Significant Accounting Policies - Fair Value Measurements*, to our consolidated financial statements included in our 2019 Form 10-K.

The following table summarizes the significant unobservable inputs in the fair value measurement of our contingent consideration obligations as of June 30, 2020:

	As of June 30, 2020									
(In millions)	Fair Value	Valuation Technique	Unobservable Input	Range	Weighted Average					
Liabilities:										
Contingent consideration obligation	\$ 351.6	Discounted cash flow	Discount rate Timing of achievement of development	0.83% to 1.18%	0.92%					
-			milestones	2021 to 2027	_					

The weighted average discount rate was calculated based on the relative fair value of our contingent consideration obligations. In addition, we apply various probabilities of technological and regulatory success, ranging from high single digits to certain probability, to the valuation models to estimate the fair values of our contingent consideration obligations.

Debt Instruments

The fair and carrying values of our debt instruments, which are Level 2 liabilities, are summarized as follows:

	As of Jun	2020	As of December 31, 2019				
(In millions)	 Fair Value		Carrying Value		Fair Value		Carrying Value
2.900% Senior Notes due September 15, 2020(1)	\$ _	\$	—	\$	1,509.6	\$	1,495.8
3.625% Senior Notes due September 15, 2022	1,061.0		997.3		1,038.9		996.6
4.050% Senior Notes due September 15, 2025	1,994.1		1,740.3		1,897.2		1,739.5
2.250% Senior Notes due May 1, 2030	1,514.1		1,490.7		_		_
5.200% Senior Notes due September 15, 2045	2,247.1		1,723.2		2,107.9		1,722.9
3.150% Senior Notes due May 1, 2050	1,441.3		1,472.3		_		_
Total	\$ 8,257.6	\$	7,423.8	\$	6,553.6	\$	5,954.8

(1) As of June 30, 2020, our 2.900% Senior Notes due September 15, 2020, were redeemed in full using the net proceeds from the issuance on April 30, 2020, of our senior unsecured notes for an aggregate principal amount of \$3.0 billion. For additional information, please read *Note 11, Indebtedness,* to these condensed consolidated financial statements.

The fair values of each of our series of Senior Notes were determined through market, observable and corroborated sources. For additional information related to our Senior Notes issued on September 15, 2015, please read *Note 12, Indebtedness,* to our consolidated financial statements included in our 2019 Form 10-K. For additional information related to our Senior Notes issued on April 30, 2020, please read *Note 11, Indebtedness,* to these condensed consolidated financial statements.

Contingent Consideration Obligations

In connection with our acquisitions of Convergence and BIN, we agreed to make additional payments based upon the achievement of certain milestone events. The following table provides a roll forward of the fair values of our contingent consideration obligations, which includes Level 3 measurements:

	For the Three Months Ended June 30,					For the Six Months Ended June 30,				
(In millions)	20)20		2019		2020		2019		
Fair value, beginning of period	\$	341.6	\$	421.3	\$	346.1	\$	409.8		
Changes in fair value		10.0		(20.0)		5.5		(8.5)		
Payments		_		_		_				
Fair value, end of period	\$	351.6	\$	401.3	\$	351.6	\$	401.3		

As of June 30, 2020 and December 31, 2019, approximately \$202.5 million and \$197.7 million, respectively, of the fair value of our total contingent consideration obligations was reflected as a component of other long-term liabilities in our condensed consolidated balance sheets with the remaining balance reflected as a component of accrued expenses and other.

For the three and six months ended June 30, 2020, changes in the fair value of our contingent consideration obligations were primarily due to changes in the interest rates used to revalue our contingent consideration liabilities, changes in the probability and the expected timing of the achievement of certain remaining developmental milestones and the passage of time.

For the three and six months ended June 30, 2019, changes in the fair value of our contingent consideration obligations were primarily due to changes in the probability and the expected timing of the achievement of certain remaining development milestones, partially offset by a decrease in interest rates used to revalue our contingent consideration liabilities and the passage of time.

8. Financial Instruments

The following table summarizes our financial assets with maturities of less than 90 days from the date of purchase included in cash and cash equivalents in our condensed consolidated balance sheets:

(In millions)	As of June 30, 2020	Dece	As of ember 31, 2019
Commercial paper	\$ 139.9	\$	384.4
Overnight reverse repurchase agreements	247.7		368.8
Money market funds	1,363.7		1,628.5
Short-term debt securities	118.3		159.4
Total	\$ 1,869.6	\$	2,541.1

The carrying values of our commercial paper, including accrued interest, overnight reverse repurchase agreements, money market funds and short-term debt securities approximate fair value due to their short-term maturities.

Our marketable equity securities gains (losses) are recorded in other income (expense), net in our condensed consolidated statements of income. The following tables summarize our marketable debt and equity securities:

As of June 30, 2020 (In millions)	 Amortized Cost	Gross Unrealized Gains	Gross Unrealized Losses	Fair Value
Corporate debt securities:				
Current	\$ 1,282.5	\$ 1.5	\$ (0.1)	\$ 1,283.9
Non-current	502.8	3.8	(0.3)	506.3
Government securities:				
Current	657.7	0.5	—	658.2
Non-current	307.9	0.8	(0.1)	308.6
Mortgage and other asset backed securities:				
Current	0.6	—	—	0.6
Non-current	107.6	 0.7	 (0.4)	 107.9
Total marketable debt securities	\$ 2,859.1	\$ 7.3	\$ (0.9)	\$ 2,865.5
Marketable equity securities, non-current	\$ 428.0	\$ 114.6	\$ (15.6)	\$ 527.0

As of December 31, 2019 (In millions)	 Amortized Cost	 Gross Unrealized Gains	 Gross Unrealized Losses	Fair Value		
Corporate debt securities:						
Current	\$ 1,057.2	\$ 1.0	\$ —	\$	1,058.2	
Non-current	633.9	3.0	—		636.9	
Government securities:						
Current	502.9	0.4	—		503.3	
Non-current	510.1	0.8	(0.3)		510.6	
Mortgage and other asset backed securities:						
Current	0.7	—	—		0.7	
Non-current	 260.2	 0.8	 (0.4)		260.6	
Total marketable debt securities	\$ 2,965.0	\$ 6.0	\$ (0.7)	\$	2,970.3	
Marketable equity securities, non-current	\$ 218.4	\$ 132.1	\$ (13.0)	\$	337.5	



Summary of Contractual Maturities: Available-for-Sale Debt Securities

The estimated fair value and amortized cost of our marketable debt securities available-for-sale by contractual maturity are summarized as follows:

		As of Jun	e 30,	2020	As of Decen	nber 31, 2019		
(In millions)	Estimated Fair Value			Amortized Cost	 Estimated Fair Value		Amortized Cost	
Due in one year or less	\$	1,942.7	\$	1,940.8	\$ 1,562.2	\$	1,560.8	
Due after one year through five years		862.6		858.5	1,234.5		1,230.4	
Due after five years		60.2		59.8	 173.6		173.8	
Total marketable debt securities	\$	2,865.5	\$	2,859.1	\$ 2,970.3	\$	2,965.0	

The average maturity of our marketable debt securities available-for-sale as of June 30, 2020 and December 31, 2019, was approximately 14 months.

Proceeds from Marketable Debt Securities

The proceeds from maturities and sales of marketable debt securities and resulting realized gains and losses are summarized as follows:

	 For the Th Ended	ree Mon June 30		For the Six Months Ended June 30,			
(In millions)	2020		2019	2020		2019	
Proceeds from maturities and sales	\$ 1,490.6	\$	1,766.6	\$ 3,879.9	\$	3,255.8	
Realized gains	6.1		1.0	11.8		1.6	
Realized losses	(5.2)		(0.3)	(24.3)		(0.6)	

Strategic Investments

As of June 30, 2020 and December 31, 2019, our strategic investment portfolio was comprised of investments totaling \$583.2 million and \$393.9 million, respectively, which are included in investments and other assets in our condensed consolidated balance sheets.

Our strategic investment portfolio includes investments in equity securities of certain biotechnology companies, which are reflected within our disclosures included in *Note 7, Fair Value Measurements*, to these condensed consolidated financial statements, venture capital funds where the underlying investments are in equity securities of certain biotechnology companies and non-marketable equity securities.

The increase in our strategic investment portfolio for the three and six months ended June 30, 2020, was primarily due to our purchase of Sangamo common stock, as discussed below, and an increase in the fair value of our remaining investment in Ionis common stock.

For additional information on our June 2018 investment in Ionis common stock, please read *Note 18, Collaborative and Other Relationships*, to our consolidated financial statements included in our 2019 Form 10-K.

Sangamo Therapeutics, Inc.

In February 2020 we entered into a collaboration and license agreement with Sangamo to develop and commercialize ST-501 for tauopathies, including AD; ST-502 for synucleinopathies, including Parkinson's disease; a third neuromuscular disease target; and up to nine additional neurological disease targets to be identified and selected within a five-year period. The companies will leverage Sangamo's proprietary zinc finger protein technology delivered via AAV to modulate the expression of key genes involved in neurological diseases.

In connection with the closing of this transaction in April 2020 we purchased approximately 24 million shares of Sangamo common stock. This equity method investment will be remeasured each reporting period and carried at fair value due to our election of the fair value option. The effects of certain holding period restrictions on the investment are estimated using an option pricing valuation model. The most significant assumptions within the model are the term of the restrictions and the stock price volatility, which is based upon historical volatility of similar companies. We also use a constant maturity risk free-interest rate to match the remaining term of the restrictions on our investment in Sangamo's common stock and a dividend yield of zero based upon the fact that Sangamo and similar companies generally have not historically granted cash dividends.

For additional information on our collaboration agreement with Sangamo, please read *Note 17, Collaborative and Other Relationships*, to these condensed consolidated financial statements.

9. Derivative Instruments

Foreign Currency Forward Contracts - Hedging Instruments

Due to the global nature of our operations, portions of our revenues and operating expenses are recorded in currencies other than the U.S. dollar. The value of revenues and operating expenses measured in U.S. dollars is therefore subject to changes in foreign currency exchange rates. In order to mitigate these changes, we use foreign currency forward contracts to lock in exchange rates associated with a portion of our forecasted international revenues and operating expenses.

Foreign currency forward contracts in effect as of June 30, 2020 and December 31, 2019, had durations of 1 to 18 months and 1 to 15 months, respectively. These contracts have been designated as cash flow hedges and unrealized gains or losses on the portion of these foreign currency forward contracts that are included in the effectiveness test are reported in accumulated other comprehensive income (loss) (referred to as AOCI in the tables below). Realized gains and losses of such contracts are recognized in revenues when the sale of product in the currency being hedged is recognized and in operating expenses when the expense in the currency being hedged is recorded. We recognize all cash flow hedge reclassifications from accumulated other comprehensive income and fair value changes of excluded portions in the same line item in our condensed consolidated statements of income that has been impacted by the hedged item.

The notional value of foreign currency forward contracts that were entered into to hedge forecasted revenues and operating expenses is summarized as follows:

	Notiona	l Amount	
(In millions)	As of June 30, 2020		As of ember 31, 2019
Euro	\$ 2,477.3	\$	1,892.4
British pound	125.1		_
Swiss franc	69.0		_
Japanese yen	53.9		_
Canadian dollar	48.1		_
Total foreign currency forward contracts	\$ 2,773.4	\$	1,892.4

The pre-tax portion of the fair value of these foreign currency forward contracts that were included in accumulated other comprehensive income (loss) in total equity reflected net losses of \$16.8 million and net gains of \$0.5 million as of June 30, 2020 and December 31, 2019, respectively. We expect the net losses of \$16.8 million to be settled over the next 18 months, of which \$7.9 million of these losses are expected to be settled over the next 12 months, with any amounts in accumulated other comprehensive income (loss) to be reported as an adjustment to revenues or operating expenses. We consider the impact of our and our counterparties' credit risk on the fair value of the contracts as well as the ability of each party to execute its contractual obligations. As of June 30, 2020 and December 31, 2019, credit risk did not materially change the fair value of our foreign currency forward contracts.

The following tables summarize the effect of foreign currency forward contracts designated as hedging instruments in our condensed consolidated statements of income:

			For	the Three Mon	ths Ended June 30,				
Net G Reclassified from AOCI in	ains/(Loss ito Operati		n millio	ns)	Recogniz	Net Gains/(Los ed in Operating In		ons)	
Location		2020		2019	Location		2020		2019
Revenues	\$	23.7	\$	29.8	Revenues	\$	(1.6)	\$	3.7
Operating expenses		_		(0.7)	Operating expenses		(0.2)		(0.3)

For the Six Months Ended June 30,

Net G Reclassified from AOCI in	ains/(Lo to Oper		(in mi	llions)	Net Gains/(Losses) Recognized in Operating Income (in millions)								
Location		2020		2019	Location		2020		2019				
Revenues	\$	50.7	\$	44.6	Revenues	\$	7.7	\$	7.4				
Operating expenses		(0.1)		(1.2)	Operating expenses		(1.1)		(1.2)				

Interest Rate Contracts - Hedging Instruments

We have entered into interest rate lock contracts or interest rate swap contracts on certain borrowing transactions to manage our exposure to interest rate changes and to reduce our overall cost of borrowing.

Interest Rate Swap Contracts

In connection with the issuance of our 2.90% Senior Notes due September 15, 2020, we entered into interest rate swaps with an aggregate notional amount of \$675.0 million, which were originally set to expire on September 15, 2020. The interest rate swap contracts were designated as hedges of the fair value changes in our 2.90% Senior Notes attributable to changes in interest rates. The carrying value of our 2.90% Senior Notes as of December 31, 2019, included approximately \$2.3 million related to changes in the fair value of these interest rate swap contracts. In May 2020 we settled our interest rate swap contracts, in conjunction with our early redemption of our 2.90% Senior Notes, resulting in a gain of approximately \$3.3 million for the three and six months ended June 30, 2020, and was recorded as a component of interest expense in our condensed consolidated statements of income.

Net Investment Hedges - Hedging Instruments

In February 2012 we entered into a joint venture agreement with Samsung BioLogics establishing an entity, Samsung Bioepis, to develop, manufacture and market biosimilar products. In June 2018 we exercised our option under our joint venture agreement to increase our ownership percentage in Samsung Bioepis from approximately 5% to approximately 49.9%. The share purchase transaction was completed in November 2018 and, upon closing, we paid 759.5 billion South Korean won (\$676.6 million) to Samsung BioLogics. Our investment in the equity of Samsung Bioepis is exposed to the currency fluctuations in the South Korean won.

In order to mitigate the currency fluctuations between the U.S. dollar and South Korean won, we have entered into foreign currency forward contracts. Foreign currency forward contracts in effect as of June 30, 2020, had remaining durations of four months. These contracts have been designated as net investment hedges. We recognize changes in the spot exchange rate in accumulated other comprehensive income (loss). The pre-tax portion of the fair value of these foreign currency forward contracts that were included in accumulated other comprehensive income (loss) in total equity reflected net gains of \$13.9 million and net losses of \$1.5 million as of June 30, 2020 and December 31, 2019, respectively. We exclude fair value changes related to the forward rate from our hedging relationship and will amortize the forward points in other income (expense), net in our condensed consolidated statements of income over the term of the contract. The pre-tax portion of the fair value of the forward points that were included in accumulated other comprehensive income (loss) in total equity reflected as of June 30, 2020 and December 31.1 million and \$2.9 million as of June 30, 2020 and December 31, 2019, respectively.

The following tables summarize the effect of our net investment hedge in our condensed consolidated financial statements:

			For the Three Months Ended	June 30,					
Recognized in Other (s/(Losses) Comprehensive lı ion) (in millions)	ncome	Net Gains/(Los Recognized in Other Comprehen Excluded from Effective (in millions	sive Income ness Testing		Net Gains/(Losses) ounts Recognized in Net Income (Amounts Excluded from Effectiv Testing) (in millions)			
Location	2020	2019	Location	2020	2019	Location	2020	2019	
Gains (losses) on net investment hedge	\$ (8.8)	\$ 11.6	Gains (losses) on net investment hedge	\$ 3.5	\$ 2.3	Other income (expense)	\$ 0.8	\$ 2.2	



Recognized in Other	s/(Losses) Comprehensive I ion) (in millions)		For the Six Months Ended Net Gains/(Los Recognized in Other Comprehen Excluded from Effective (in millions	ses) sive Incom ness Testi		Net Gains/ Recognized in (Amounts Excluded Testing) (in	Net Incom from Effect	
Location	2020	2019	Location	2020	2019	Location	2020	2019
Gains (losses) on net investment hedge	\$ 15.4	\$ 23.4	Gains (losses) on net investment hedge	\$ 3.2	\$ 6.7	Other income (expense)	\$ 1.7	\$ 4.4

For additional information on our collaboration arrangements with Samsung Bioepis, please read *Note 17, Collaborative and Other Relationships*, to these condensed consolidated financial statements.

Foreign Currency Forward Contracts - Other Derivative Instruments

We also enter into other foreign currency forward contracts, usually with durations of one month or less, to mitigate the foreign currency risk related to certain balance sheet positions. We have not elected hedge accounting for these transactions.

The aggregate notional amount of these outstanding foreign currency forward contracts was \$999.3 million and \$793.8 million as of June 30, 2020 and December 31, 2019, respectively. Net gains of \$8.3 million and \$5.9 million related to these contracts were recorded as a component of other income (expense), net for the three and six months ended June 30, 2020, respectively, compared to net gains of \$0.9 million and net losses of \$3.9 million, respectively, in the prior year comparative periods.

Summary of Derivative Instruments

While certain of our derivative instruments are subject to netting arrangements with our counterparties, we do not offset derivative assets and liabilities in our condensed consolidated balance sheets. The amounts in the table below would not be substantially different if the derivative assets and liabilities were offset.

The following table summarizes the fair value and presentation in our condensed consolidated balance sheets of our outstanding derivative instruments, including those designated as hedging instruments:

(In millions)	Balance Sheet Location	As of June 30, 2020	As of December 31, 2019
Cash Flow Hedging Instruments:			
Asset derivative instruments	Other current assets	\$ 32.2	\$ 33.8
	Investments and other assets	0.7	
Liability derivative instruments	Accrued expenses and other	4.4	2.0
	Other long-term liabilities	9.0	1.7
Net Investment Hedging Instruments:			
Asset derivative instruments	Other current assets	20.7	2.0
Fair Value Hedging Instruments:			
Liability derivative instruments	Accrued expenses and other	_	2.3
Other Derivative Instruments:			
Asset derivative instruments	Other current assets	6.4	8.0
Liability derivative instruments	Accrued expenses and other	0.8	2.4

10. Property, Plant and Equipment

Property, plant and equipment are recorded at historical cost, net of accumulated depreciation. Accumulated depreciation on property, plant and equipment was \$1,687.0 million and \$1,590.9 million as of June 30, 2020 and December 31, 2019, respectively. For the three and six months ended June 30, 2020, depreciation expense totaled \$51.3 million and \$99.7 million, respectively, compared to \$47.0 million and \$99.9 million, respectively, in the prior year comparative periods.

Solothurn, Switzerland Manufacturing Facility

In order to support our drug development pipeline, we are building a large-scale biologics manufacturing facility in Solothurn, Switzerland. We expect this facility to be partially operational by the end of 2020. Upon completion, this facility will include 393,000 square feet related to a large-scale biologics manufacturing facility, 290,000 square feet of warehouse, utilities and support space and 51,000 square feet of administrative space. As of June 30, 2020 and December 31, 2019, we had approximately \$1.7 billion and \$1.9 billion, respectively, capitalized as construction in progress related to this facility. For the six months ended June 30, 2020, we placed approximately \$256.8 million of fixed assets in service related to this facility. As of June 30, 2020, we had contractual commitments of approximately \$16.2 million outstanding related to the construction of this facility.

11. Indebtedness

2020 Senior Notes

On April 30, 2020, we issued senior unsecured notes for an aggregate principal amount of \$3.0 billion (2020 Senior Notes), consisting of the following:

- \$1.5 billion of 2.25% Senior Notes due May 1, 2030, valued at 99.973% of par; and
- \$1.5 billion of 3.15% Senior Notes due May 1, 2050, valued at 99.174% of par.

Our 2020 Senior Notes are senior unsecured obligations and may be redeemed at our option at any time at 100% of the principal amount plus accrued interest and, until a specified period before maturity, a specified make-whole amount. Our 2020 Senior Notes contain a change-of-control provision that, under certain circumstances, may require us to purchase our 2020 Senior Notes at a price equal to 101% of the principal amount plus accrued and unpaid interest to the date of repurchase.

We incurred approximately \$24.4 million of costs associated with this offering which have been recorded as a reduction to the carrying amount of the debt on our condensed consolidated balance sheet. These costs will be amortized as additional interest expense using the effective interest rate method over the period from issuance through maturity. The discounts will be amortized as additional interest expense over the period from issuance through maturity using the effective interest rate method. Interest on our 2020 Senior Notes is payable May 1 and November 1 of each year, commencing November 1, 2020.

2.90% Senior Notes due September 15, 2020

On September 15, 2015, we issued \$1.5 billion aggregate principal amount of 2.90% Senior Notes due September 15, 2020, at 99.792% of par. Our 2.90% Senior Notes were senior unsecured obligations. We also entered into interest rate swap contracts where we received a fixed rate and paid a variable rate. In May 2020 we used the net proceeds from the sale of our 2020 Senior Notes to redeem our 2.90% Senior Notes prior to their maturity and recognized a net pre-tax charge of \$9.4 million upon the extinguishment of these notes. This charge, which was recognized in interest expense in other income (expense), net in our condensed consolidated statements of income for the three and six months ended June 30, 2020, reflects the payment of a \$12.7 million early call premium and the write off of remaining unamortized original debt issuance costs and discount balances, partially offset by a \$3.3 million gain related to the settlement of the associated interest rate swap contracts. For additional information on our interest rate swap contracts, please read *Note 9, Derivative Instruments*, to these condensed consolidated financial statements.

12. Equity

Share Repurchases

In December 2019 our Board of Directors authorized a program to repurchase up to \$5.0 billion of our common stock (December 2019 Share Repurchase Program). Our December 2019 Share Repurchase Program does not have an expiration date. All shares repurchased under our December 2019 Share Repurchase Program will be retired. Under our December 2019 Share Repurchase Program, we repurchased and retired approximately 9.0 million and 12.2 million shares of our common stock at a cost of approximately \$2.8 billion and \$3.7 billion during the three and six months ended June 30, 2020, respectively. Approximately \$1.3 billion remained available under our December 2019 Share Repurchase Program as of June 30, 2020.

In March 2019 our Board of Directors authorized a program to repurchase up to \$5.0 billion of our common stock (March 2019 Share Repurchase Program), which was completed as of March 31, 2020. All shares repurchased under our March 2019 Share Repurchase Program were retired. Under our March 2019 Share Repurchase Program, we repurchased and retired approximately 4.1 million shares of our common stock at a cost of approximately \$1.3 billion during the six months ended June 30, 2020.

Accumulated Other Comprehensive Income (Loss)

The following tables summarize the changes in accumulated other comprehensive income (loss), net of tax by component:

(In millions)	Gains on So Avai	ealized (Losses) ecurities lable for Net of Tax	Gains on Ca Hedge	ealized (Losses) ash Flow es, Net of Tax	o Inv	s (Losses) on Net estment ledge	of Pos Benef	nded Status stretirement it Plans, Net of Tax	Tra	urrency anslation ustments	Total
Balance, December 31, 2019	\$	4.2	\$	7.8	\$	25.1	\$	(32.8)	\$	(139.5)	\$ (135.2)
Other comprehensive income (loss) before reclassifications		(9.0)		33.2		18.6		0.9		(47.0)	(3.3)
Amounts reclassified from accumulated other comprehensive income (loss)		9.9		(50.6)		(1.8)		_		_	(42.5)
Net current period other comprehensive income (loss)		0.9		(17.4)		16.8		0.9		(47.0)	 (45.8)
Balance, June 30, 2020	\$	5.1	\$	(9.6)	\$	41.9	\$	(31.9)	\$	(186.5)	\$ (181.0)

(In millions)	Gain on S Ava	realized s (Losses) Securities ilable for Net of Tax	Gain: on C	realized s (Losses) Cash Flow ges, Net of Tax			Unfunded Status of Postretirement Benefit Plans, Net of Tax		· · · · · · · · · · · · · · · · · · ·		Total	
Balance, December 31, 2018	\$	(4.0)	\$	34.7	\$	3.5	\$	(31.3)	\$	(243.3)	\$	(240.4)
Other comprehensive income (loss) before reclassifications		11.0		22.3		30.1		0.7		(28.1)		36.0
Amounts reclassified from accumulated other comprehensive income (loss)		(0.8)		(43.3)		(4.4)		_		_		(48.5)
Net current period other comprehensive income (loss)		10.2		(21.0)		25.7		0.7		(28.1)		(12.5)
Balance, June 30, 2019	\$	6.2	\$	13.7	\$	29.2	\$	(30.6)	\$	(271.4)	\$	(252.9)



The following table summarizes the amounts reclassified from accumulated other comprehensive income:

Amounts Reclassified from Accumulated Other Comprehensive

						Income									
			For the Six Months Ended June 30,												
(In millions) Income Statement Location		2020		2019		2020		2019							
Other income (expense)	\$	3.9	\$	0.7	\$	(12.5)	\$	1.0							
Income tax benefit (expense)		(0.8)		(0.1)		2.6		(0.2)							
Revenues		23.7		29.8		50.7		44.6							
Operating expenses		—		(0.7)		(0.1)		(1.2)							
Other income (expense)		0.1		_		0.2		0.1							
Income tax benefit (expense)		(0.1)		(0.1)		(0.2)		(0.2)							
Other income (expense)		0.9		2.2		1.8		4.4							
	\$	27.7	\$	31.8	\$	42.5	\$	48.5							
	Other income (expense) Income tax benefit (expense) Revenues Operating expenses Other income (expense) Income tax benefit (expense)	Other income (expense) \$ Income tax benefit (expense) Revenues Operating expenses Other income (expense) Income tax benefit (expense)	EndedIncome Statement Location2020Other income (expense)\$ 3.9Income tax benefit (expense)(0.8)Revenues23.7Operating expenses—Other income (expense)0.1Income tax benefit (expense)(0.1)Other income (expense)0.9	Ended June 30Income Statement Location2020Other income (expense)\$ 3.9Income tax benefit (expense)(0.8)Revenues23.7Operating expensesOther income (expense)0.1Income tax benefit (expense)(0.1)Other income (expense)0.9	For the Three Months Ended June 30,Income Statement Location20202019Other income (expense)\$ 3.9\$ 0.7Income tax benefit (expense)(0.8)(0.1)Revenues23.729.8Operating expenses—(0.7)Other income (expense)0.1—Income tax benefit (expense)(0.1)(0.1)Other income (expense)0.12.2Other income (expense)0.92.2	For the Three Months Ended June 30,Income Statement Location20202019Other income (expense)\$ 3.9\$ 0.7Income tax benefit (expense)(0.8)(0.1)Revenues23.729.8Operating expenses—(0.7)Other income (expense)0.1—Income tax benefit (expense)0.11—Other income (expense)0.12.2Other income (expense)0.92.2	For the Three Months Ended June 30,For the S EndedIncome Statement Location202020192020Other income (expense)\$ 3.9\$ 0.7\$ (12.5)Income tax benefit (expense)(0.8)(0.1)2.6Revenues23.729.850.7Operating expenses(0.7)(0.1)Other income (expense)0.10.2Income tax benefit (expense)(0.1)(0.1)(0.2)Other income (expense)0.92.21.8	For the Three Months Ended June 30,For the Six Mon Ended June 3Income Statement Location202020192020Other income (expense)\$ 3.9\$ 0.7\$ (12.5)\$Income tax benefit (expense)(0.8)(0.1)2.6\$Revenues23.729.850.7\$Operating expenses(0.7)(0.1)\$Other income (expense)0.10.2Income tax benefit (expense)(0.1)(0.1)(0.2)Other income (expense)0.92.21.8							

13. Earnings per Share

Basic and diluted earnings per share are calculated as follows:

		ree Months June 30,	For the Six Months Ended June 30,					
(In millions)	2020	2019	2020	2019				
Numerator:								
Net income attributable to Biogen Inc.	\$ 1,542.1	\$ 1,494.1	\$ 2,941.2	\$ 2,902.9				
Denominator:								
Weighted average number of common shares outstanding	160.6	190.3	166.7	193.4				
Effect of dilutive securities:								
Time-vested restricted stock units	0.1	0.1	0.1	0.2				
Market stock units	0.1	—	0.1	0.1				
Performance stock units settled in stock	0.1		0.1					
Dilutive potential common shares	0.3	0.1	0.3	0.3				
Shares used in calculating diluted earnings per share	160.9	190.4	167.0	193.7				

Amounts excluded from the calculation of net income per diluted share because their effects were anti-dilutive were insignificant.



14. Share-based Payments

Share-based Compensation Expense

The following table summarizes share-based compensation expense included in our condensed consolidated statements of income:

		For the Th Ended	ree Mont June 30,		For the Six Months Ended June 30,			
(In millions)		2020		2019	2020			2019
Research and development	\$	15.2	\$	28.1	\$	48.5	\$	49.8
Selling, general and administrative		30.3		54.8		73.4		82.6
Subtotal		45.5		82.9		121.9		132.4
Capitalized share-based compensation costs		(1.5)		(2.8)		(3.0)		(6.1)
Share-based compensation expense included in total cost and expenses		44.0		80.1		118.9		126.3
Income tax effect		(7.0)		(13.6)		(20.3)		(21.0)
Share-based compensation expense included in net income attributable to Biogen Inc.	\$	37.0	\$	66.5	\$	98.6	\$	105.3

The following table summarizes share-based compensation expense associated with each of our share-based compensation programs:

		For the Th Ended			For the Six Months Ended June 30,			
(In millions)		2020		2019		2020		2019
Market stock units	\$	7.4	\$	7.8	\$	26.5	\$	15.5
Time-vested restricted stock units		34.5		31.8		72.0		66.5
Cash settled performance units		(0.1)		0.4		(1.7)		(0.6)
Performance units		_		0.3		(0.1)		0.8
Performance stock units settled in stock		2.1		12.1		12.4		14.1
Performance stock units settled in cash		(4.0)		0.9		4.9		1.9
Employee stock purchase plan		5.6		3.4		7.9		8.0
NST stock options		_		26.2		_		26.2
Subtotal		45.5		82.9		121.9		132.4
Capitalized share-based compensation costs		(1.5)		(2.8)		(3.0)		(6.1)
Share-based compensation expense included in total cost and expenses	\$	44.0	\$	80.1	\$	118.9	\$	126.3

We estimate the fair value of our obligations associated with our performance units, cash settled performance units and performance stock units settled in cash at the end of each reporting period through expected settlement. Cumulative adjustments to these obligations are recognized each quarter to reflect changes in the stock price and estimated outcome of the performance-related conditions.



15. Income Taxes

Coronavirus Aid, Relief and Economic Security Act

In response to the COVID-19 pandemic, the Coronavirus Aid, Relief and Economic Security Act (CARES Act) was signed into law in the U.S. in March 2020. The CARES Act lifts certain deduction limitations originally imposed by the Tax Cuts and Jobs Act of 2017 (2017 Tax Act). Corporate taxpayers may carryback net operating losses (NOLs) originating during 2018 through 2020 for up to five years, which was not previously allowed under the 2017 Tax Act. The CARES Act also eliminates the 80% of taxable income limitations by allowing corporate entities to fully utilize NOL carryforwards to offset taxable income in 2018, 2019 or 2020. Taxpayers may generally deduct interest up to the sum of 50% of adjusted taxable income plus business interest income (30% limit under the 2017 Tax Act) for tax years beginning January 1, 2019 and 2020. The CARES Act allows taxpayers with alternative minimum tax credits to claim a refund in 2020 for the entire amount of the credits instead of recovering the credits through refunds over a period of years, as originally enacted by the 2017 Tax Act.

In addition, the CARES Act raises the corporate charitable deduction limit to 25% of taxable income and makes qualified improvement property generally eligible for 15-year cost-recovery and 100% bonus depreciation. The enactment of the CARES Act did not result in any material adjustments to our income tax provision for the three and six months ended June 30, 2020, or to our net deferred tax assets as of June 30, 2020.

TECFIDERA

On June 22, 2020, the U.S. District Court for the Northern District of West Virginia (the West Virginia Court) entered judgment for Mylan Pharmaceuticals, Inc. (Mylan) that the asserted claims of our U.S. Patent No. 8,399,514 (the '514 Patent) are invalid for lack of written description. The '514 Patent covers treatment of MS with 480 mg of dimethyl fumarate per day as provided for in our TECFIDERA label, and the litigation was filed pursuant to the Drug Competition and Patent Term Restoration Act of 1984, commonly known as the Hatch-Waxman Act. We appealed the judgment on June 23, 2020, to the U.S. Court of Appeals for the Federal Circuit (Federal Circuit) and filed an emergency motion for an injunction pending resolution of the appeal. On June 30, 2020, the Federal Circuit entered an interim injunction enjoining Mylan from launching its generic version of TECFIDERA pending the Federal Circuit's consideration of our request for an injunction pending appeal. In the event that our request for an injunction pending appeal is denied, generic entry could occur during the appeal. The commercialization of a generic version of TECFIDERA would have an adverse impact on our TECFIDERA sales and our results of operations.

As of June 30, 2020, we have assessed the realizability of our deferred tax assets that are dependent on future expected sales of TECFIDERA in the U.S. and reduced the value of certain deferred tax assets by approximately \$1,324.0 million and reduced the value of deferred tax liabilities associated with global intangible low-taxed income (GILTI) and tax credits by approximately \$1,268.0 million. For the three and six months ended June 30, 2020, the income tax expense associated with these reductions was approximately \$56.0 million. For additional information, please read *Note 19, Litigation,* to these condensed consolidated financial statements.

Tax Rate

A reconciliation between the U.S. federal statutory tax rate and our effective tax rate is summarized as follows:

		ree Months June 30,	For the Si Ended S	x Months June 30,
	2020	2019	2020	2019
Statutory rate	21.0 %	21.0 %	21.0 %	21.0 %
State taxes	0.4	0.9	0.5	0.6
Taxes on foreign earnings	(3.4)	(4.6)	(3.7)	(4.6)
Tax credits	(1.0)	(0.9)	(1.0)	(0.8)
Purchased intangible assets	0.2	0.4	0.2	0.4
Divestiture of Denmark manufacturing operations	—	_	—	2.2
Internal reorganization of certain intellectual property rights	—	(5.0)	—	(2.4)
TECFIDERA impairment	2.7	_	1.5	—
GILTI	1.5	1.4	1.1	1.7
Other permanent items	0.1	0.4	0.1	0.3
Other	0.4	0.5	0.1	0.1
Effective tax rate	21.9 %	14.1 %	19.8 %	18.5 %

Changes in Tax Rate

For the three months ended June 30, 2020, compared to the same period in 2019, the increase in our effective tax rate was primarily due to an internal reorganization of certain intellectual property rights related to the intercompany sale of the intellectual property in 2019 and the \$56.0 million income tax expense related to the establishment of a valuation allowance against certain deferred tax assets, the realization of which is dependent on future sales of TECFIDERA in the U.S., as discussed above.

For the six months ended June 30, 2020, compared to the same period in 2019, the increase in our effective tax rate was primarily due to the impacts of the valuation allowance described above and the internal reorganization of certain intellectual property rights, partially offset by the \$61.3 million tax expense recognized in 2019 related to the planned divestiture of our Hillerød, Denmark manufacturing operations. Although we recognized a loss on the divestiture of our Hillerød, Denmark manufacturing operations, the divestiture required us to write off certain deferred tax assets and resulted in a taxable gain in certain jurisdictions.

As a result of the internal reorganization of certain intellectual property rights, we recorded a deferred tax asset of \$856.7 million and a deferred tax liability of \$685.3 million as of June 30, 2019.

Accounting for Uncertainty in Income Taxes

We and our subsidiaries are routinely examined by various taxing authorities. We file income tax returns in various U.S. states and in U.S. federal and other foreign jurisdictions. With few exceptions, we are no longer subject to U.S. federal tax examination for years before 2013 or state, local or non-U.S. income tax examinations for years before 2012.

The U.S. Internal Revenue Service and other national tax authorities routinely examine our intercompany transfer pricing with respect to intellectual property related transactions and it is possible that they may disagree with one or more positions we have taken with respect to such valuations.

In April 2020 we became aware of a withholding tax regulation that could be interpreted to apply to certain of our previous transactions. As of June 30, 2020, we have recorded an immaterial reserve reflecting this uncertain tax position.

It is reasonably possible that we will adjust the value of our uncertain tax positions related to certain transfer pricing, collaboration matters and other issues as we receive additional information from various taxing authorities, including reaching settlements with such authorities.

We estimate that it is reasonably possible that our gross unrecognized tax benefits, exclusive of interest, could decrease by up to approximately \$75.0 million in the next 12 months as a result of various audit closures, settlements and expiration of the statute of limitations.

16. Other Consolidated Financial Statement Detail

Other Income (Expense), Net

Components of other income (expense), net, are summarized as follows:

	For the Th Ended	 		iths 0,		
(In millions)	2020	 2019		2020	2019	
Interest income	\$ 7.6	\$ 29.1	\$	32.0	\$	60.3
Interest expense	(66.0)	(47.7)		(110.3)		(95.6)
Gain (loss) on investments, net	106.8	(173.4)		29.5		203.0
Foreign exchange gains (losses), net	10.4	1.7		(8.5)		(0.5)
Other, net	4.2	 (7.1)		(0.2)		(7.3)
Total other income (expense), net	\$ 63.0	\$ (197.4)	\$	(57.5)	\$	159.9

Gain (loss) on investments, net, as reflected in the table above, relate to debt securities, equity securities of certain biotechnology companies, venture capital funds where the underlying investments are in equity securities of certain biotechnology companies and non-marketable equity securities.

For the three months ended June 30, 2020, compared to the same period in 2019, the change in other income (expense), net primarily reflects net gains of approximately \$106.8 million recognized on our investments related to our holdings in equity and debt securities, compared to net losses totaling \$173.4 million in the prior year comparative period. The net gains recognized during the three months ended June 30, 2020, primarily reflect an increase in the fair value of lonis common stock of approximately \$67.2 million and an increase in the fair value of Sangamo common stock of approximately \$40.9 million.

For the six months ended June 30, 2020, compared to the same period in 2019, the change in other income (expense), net was primarily due to approximately \$203.0 million of net gains recognized on our investments related to our holdings in equity and debt securities during the six months ended June 30, 2019.

The following table summarizes our gain (loss) on investments, net that relates to our equity securities held as of June 30, 2020 and 2019:

	For the Three Months Ended June 30,					For the S Ended	
(In millions)	202	0		2019		2020	2019
Net gains (losses) recognized during the period on equity securities	\$	102.9	\$	(174.2)	\$	42.0	\$ 201.9
Less: Net gains (losses) recognized during the period on equity securities sold during the period		_		(42.9)		_	42.4
Unrealized gains (losses) recognized during the period on equity securities	\$	102.9	\$	(131.3)	\$	42.0	\$ 159.5

Accrued Expenses and Other

Accrued expenses and other consists of the following:

(In millions)	As June 202	30,	Dece	As of mber 31, 2019
Revenue-related reserves for discounts and allowances	\$	951.3	\$	1,001.1
Employee compensation and benefits		212.0		309.1
Royalties and licensing fees		203.0		220.9
Collaboration expenses		172.9		281.6
Current portion of contingent consideration obligations		149.1		148.4
Construction in progress		24.1		78.0
Other		774.1		726.7
Total accrued expenses and other	\$	2,486.5	\$	2,765.8

Other Long-term Liabilities

Other long-term liabilities were \$1,475.4 million and \$1,348.9 million as of June 30, 2020 and December 31, 2019, respectively, and included accrued income taxes totaling \$743.2 million and \$803.3 million, respectively. Included within accrued taxes as of June 30, 2020 and December 31, 2019, is an accrual for a one-time mandatory deemed repatriation tax on accumulated foreign subsidiaries' previously untaxed foreign earnings (the Transition Toll Tax) of approximately \$635.0 million and approximately \$697.0 million, respectively.

17. Collaborative and Other Relationships

Eisai Co., Ltd.

BAN2401 and Elenbecestat Collaboration

We have a collaboration agreement with Eisai Co., Ltd. (Eisai) to jointly develop and commercialize BAN2401, a monoclonal antibody that targets amyloid beta aggregates, and elenbecestat, the oral BACE (base amyloid cleaving enzyme) inhibitor, two Eisai product candidates for the potential treatment of AD (the BAN2401 and Elenbecestat Collaboration). In September 2019 we and Eisai discontinued the global Phase 3 studies of elenbecestat in early AD.

Eisai serves as the global operational and regulatory lead for BAN2401 and all costs, including research, development, sales and marketing expenses, are shared equally between us and Eisai. If BAN2401 receives marketing approval, we and Eisai will co-promote BAN2401 and share profits equally. In addition, the BAN2401 and Elenbecestat Collaboration provides both parties with certain rights and obligations in the event of a change in control of either party.

The BAN2401 and Elenbecestat Collaboration also provided Eisai with an option to jointly develop and commercialize aducanumab, our anti-amyloid beta antibody candidate for AD (Aducanumab Option), and an option to jointly develop and commercialize one of our anti-tau monoclonal antibodies (Anti-Tau Option). In October 2017 Eisai exercised its Aducanumab Option and we entered into a new collaboration agreement for the joint development and commercialization of aducanumab (Aducanumab Collaboration Agreement). Eisai has not yet exercised its Anti-Tau Option.

Under the Aducanumab Collaboration Agreement, the two companies will continue to jointly develop BAN2401 in accordance with the BAN2401 and Elenbecestat Collaboration; however, we are no longer required to pay Eisai any milestone payments for products containing BAN2401 and we are no longer entitled to any potential development and commercial milestone payments from Eisai in relation to aducanumab. For additional information on our BAN2401 and Elenbecestat Collaboration, please read *Note 18, Collaborative and Other Relationships*, to our consolidated financial statements included in our 2019 Form 10-K.

A summary of development and sales and marketing expense related to the BAN2401 and Elenbecestat Collaboration is as follows:

		hree Months I June 30,	For the Six Months Ended June 30,			
(In millions)	2020	2019	2020	2019		
Total development expense incurred by the collaboration related to the advancement of BAN2401 and elenbecestat	\$ 33.9	\$ 68.6	\$ 77.5	\$ 136.6		
Biogen's share of BAN2401 and elenbecestat development expense reflected in research and development expense in our condensed consolidated statements of income	17.0	34.3	38.7	68.3		
Total sales and marketing expense incurred by the collaboration	1.4	nm	6.3	nm		
Biogen's share of BAN2401 sales and marketing expense reflected in selling, general and administrative expense in our condensed consolidated statements of income	0.7	nm	3.2	nm		

^{nm} - For the three and six months ended June 30, 2019, sales and marketing expenses related to the BAN2401 and Elenbecestat Collaboration were immaterial.



Aducanumab Collaboration Agreement

Under the Aducanumab Collaboration Agreement, we and Eisai will co-promote aducanumab with a region-based profit split and we lead the ongoing development of aducanumab. Beginning January 1, 2019, Eisai is reimbursing us for 45% of development costs incurred by the collaboration for the advancement of aducanumab (aducanumab development expense).

In March 2019, based on a pre-specified futility analysis, we discontinued the global Phase 3 trials, EMERGE and ENGAGE, designed to evaluate the efficacy and safety of aducanumab in patients with early AD. A new analysis of a larger dataset from these trials, conducted in consultation with the FDA, showed that the Phase 3 EMERGE study met its pre-specified primary and secondary endpoints. In the first quarter of 2019, as a result of the decision to discontinue the Phase 3 EMERGE and ENGAGE trials following the futility analysis, we accrued approximately \$45.0 million related to the termination of various clinical trials and research and development contracts net of the 45% Eisai reimbursement of development costs incurred under the Aducanumab Collaboration Agreement.

In July 2020 we completed the submission of a Biologics License Application (BLA) to the FDA for the approval of aducanumab. For the three and six months ended June 30, 2020, we recognized net profit-sharing income of \$33.8 million to reflect Eisai's 45% share of the \$75.0 million milestone expense related to the submission of the BLA to the FDA for approval of aducanumab.

Sales and marketing expense are shared in proportion to the same region-based profit split that will be utilized to co-promote aducanumab. For additional information on the Aducanumab Collaboration Agreement, please read *Note 18, Collaborative and Other Relationships*, to our consolidated financial statements included in our 2019 Form 10-K.

A summary of development, sales and marketing and milestone expense related to the Aducanumab Collaboration Agreement is as follows:

		For the Th Ended			For the Six Months Ended June 30,				
(In millions)		2020		2019		2020	2019		
Total aducanumab development expense	\$	35.9	\$	3.2	\$	55.0	\$	165.8	
Biogen's share of aducanumab development expense reflected in research and development expense in our condensed consolidated statements of income		19.7		1.7		30.3		91.2	
Total aducanumab sales and marketing expense		45.2		0.2		67.9		21.2	
Biogen's share of aducanumab sales and marketing expense reflected in selling, general and administrative expense in our condensed consolidated statements of income		25.2		0.1		37.5		11.7	
Total aducanumab collaboration third party milestone expense		75.0		_		75.0		_	
Eisai's share of aducanumab milestone expense reflected in collaboration profit sharing in our condensed consolidated statements of income		33.8		_		33.8		_	

In addition, we and Eisai co-promote AVONEX, TYSABRI and TECFIDERA in Japan in certain settings and Eisai distributes AVONEX, TYSABRI, TECFIDERA and PLEGRIDY in India and other Asia-Pacific markets, excluding China.

UCB Pharma S.A.

We have a collaboration agreement with UCB Pharma S.A. (UCB) to jointly develop and commercialize dapirolizumab pegol, an anti-CD40L pegylated Fab, for the potential treatment of systemic lupus erythematosus and other future agreed indications. Either we or UCB may propose development of dapirolizumab pegol in additional indications. If the parties do not agree to add an indication as an agreed indication to the collaboration, we or UCB may, at the sole expense of the applicable party, pursue development in such excluded indication(s), subject to an opt-in right of the non-pursuing party after proof of clinical activity.

All costs incurred for agreed indications, including research, development, sales and marketing expenses, are shared equally between us and UCB. Upon marketing approval, we and UCB will co-promote dapirolizumab pegol and share profits equally. A summary of development expense related to the UCB Collaboration Agreement is as follows:

	 	ree Months June 30,	For the Six Months Ended June 30,			
(In millions)	2020	2019		2020	2019	
Total UCB development expense	\$ 6.5	nm	\$	25.5	nm	
Biogen's share of UCB development expense reflected in research and development expense in our condensed consolidated statements of income	3.2	nm		12.7	nm	

nm - For the three and six months ended June 30, 2019, development expenses related to the UCB collaboration agreement were immaterial.

Other Research and Discovery Arrangements

These arrangements may include the potential for future milestone payments based on the achievement of certain clinical and commercial development payable over a period of several years.

Sangamo Therapeutics, Inc.

In February 2020 we entered into a collaboration and license agreement with Sangamo to develop and commercialize ST-501 for tauopathies, including AD; ST-502 for synucleinopathies, including Parkinson's disease; a third neuromuscular disease target; and up to nine additional neurological disease targets to be identified and selected within a five-year period. The companies will leverage Sangamo's proprietary zinc finger protein technology delivered via AAV to modulate the expression of key genes involved in neurological diseases.

In connection with the closing of this transaction in April 2020 we purchased \$225.0 million of Sangamo common stock, or approximately 24 million shares at \$9.21 per share, which are subject to transfer restrictions. We recorded an asset in investments and other assets in our condensed consolidated balance sheets to reflect the initial fair value of the Sangamo common stock acquired and a charge of approximately \$83.0 million to research and development expense in our condensed consolidated statements of income to reflect the premium paid for the Sangamo common stock. We also made an upfront payment of \$125.0 million that was recorded as research and development expense.

We may also pay research, development, regulatory and commercial milestone payments that could total up to approximately \$2.4 billion if we select all of the targets allowed under this agreement and all the specified milestones set forth in this agreement are achieved. Of this amount, up to \$80.0 million relates to the selection of targets, \$1.9 billion relates to the achievement of specified research, clinical development, regulatory and first commercial sale milestones and \$380.0 million relates to the achievement of specified sales-based milestones if annual worldwide net sales of licensed products reach specified levels. In addition, we may pay tiered royalties on potential net commercial sales of any products developed under this collaboration in the high single digit to double digit sub-teen percentages.

Skyhawk Therapeutics, Inc.

In January 2019 we entered into a collaboration and research and development services agreement with Skyhawk Therapeutics, Inc. (Skyhawk) pursuant to which the companies are leveraging Skyhawk's SkySTAR technology platform with the goal of discovering innovative small molecule treatments for patients with neurological diseases, including MS and SMA. We are responsible for the development and potential commercialization of any therapies resulting from this collaboration and we may also pay Skyhawk up to a total of approximately \$2.4 billion in milestone payments as well as potential royalties on net commercial sales.

In connection with this agreement, we made an upfront payment of \$74.0 million to Skyhawk, of which \$38.5 million was recorded as research and development expense in our condensed consolidated statements of income and \$35.5 million was recorded as prepaid research and development expenditures within investments and other assets in our condensed consolidated balance sheets. These prepaid research and development services are expensed as the services are provided. In October 2019 we amended this agreement to add an additional discovery program. In connection with this amendment, we made a payment to Skyhawk of \$15.0 million.



Samsung Bioepis

Joint Venture Agreement

In February 2012 we entered into a joint venture agreement with Samsung BioLogics establishing an entity, Samsung Bioepis, to develop, manufacture and market biosimilar products. In June 2018 we exercised our option under our joint venture agreement to increase our ownership percentage in Samsung Bioepis from approximately 5% to approximately 49.9%. The share purchase transaction was completed in November 2018 and, upon closing, we paid 759.5 billion South Korean won (\$676.6 million) to Samsung BioLogics. As of June 30, 2020, our ownership percentage remained at approximately 49.9%.

We recognize our share of the results of operations related to our investment in Samsung Bioepis under the equity method of accounting one quarter in arrears when the results of the entity become available, which is reflected as equity in income (loss) of investee, net of tax in our condensed consolidated statements of income. During 2015, as our share of losses exceeded the carrying value of our initial investment, we suspended recognizing additional losses. In the first quarter of 2019 we restarted recognizing our share of Samsung Bioepis' (income) losses, and we began recognizing amortization on certain basis differences resulting from our November 2018 investment.

Upon investment, the equity method of accounting requires us to identify and allocate differences between the fair value of our investment and the carrying value of our interest in the underlying net assets of the investee. These basis differences are amortized over their economic life. The total basis difference was approximately \$675 million and relates to inventory, developed technology, IPR&D and deferred tax balances. The basis differences related to inventory and developed technology will be amortized, net of tax, over their estimated useful lives of 1.5 years and 15 years, respectively, one quarter in arrears.

Our joint venture partner, Samsung BioLogics, is currently subject to an ongoing criminal investigation that we continue to monitor. While this investigation could impact the operations of Samsung Bioepis and its business, we have assessed the value of our investment in Samsung Bioepis and continue to believe that the fair value of the investment is in excess of its net book value.

For the three and six months ended June 30, 2020, we recognized net income on our investment of \$15.1 million and \$0.4 million, respectively, reflecting our share of income and amortization of basis differences.

As of June 30, 2020 and December 31, 2019, the carrying value of our investment in Samsung Bioepis totaled 668.3 billion South Korean won (\$557.5 million) and 670.8 billion South Korean won (\$580.2 million), respectively, which is classified as a component of investments and other assets in our condensed consolidated balance sheets.

2019 Transaction

In December 2019 we completed a transaction with Samsung Bioepis and secured the exclusive rights to commercialize two potential ophthalmology biosimilar products, SB11 referencing LUCENTIS and SB15 referencing EYLEA, in major markets worldwide, including the U.S., Canada, Europe, Japan and Australia. Samsung Bioepis will be responsible for development and will supply both products to us.

In connection with this transaction, we made an upfront payment of \$100.0 million to Samsung Bioepis in January 2020, of which \$63.0 million was recorded as research and development expense in 2019 and \$37.0 million was recorded as an intangible asset in 2019. We may pay Samsung Bioepis up to \$210.0 million in additional development, regulatory and sales-based milestones, including a \$15.0 million development milestone which is expected to be paid during the third quarter of 2020.

We also acquired an option to extend the term of our 2013 commercial agreement for BENEPALI, IMRALDI and FLIXABI by an additional five years, subject to payment of an option exercise fee of \$60.0 million, and obtained exclusive rights to commercialize these products in China.

2013 Commercial Agreement

We reflect revenues on sales of BENEPALI, IMRALDI and FLIXABI to third parties in product revenues, net in our condensed consolidated statements of income and record the related cost of revenues and sales and marketing expenses in our condensed consolidated statements of income to their respective line items when these costs are incurred.



We share 50% of the profit or loss related to our commercial agreement with Samsung Bioepis, which is recognized in collaboration profit (loss) sharing in our condensed consolidated statements of income. For the three and six months ended June 30, 2020, we recognized net profit-sharing expense of \$55.4 million and \$127.2 million, respectively, to reflect Samsung Bioepis' 50% sharing of the net collaboration profits, compared to \$63.4 million and \$121.5 million, respectively, in the prior year comparative periods. As discussed above, we have an option to extend this agreement by an additional five years, subject to the payment of an option exercise fee of \$60.0 million.

Other Services

Simultaneous with the formation of Samsung Bioepis, we also entered into a technical development services agreement, a manufacturing agreement and a license agreement with Samsung Bioepis. For the three and six months ended June 30, 2020, we recognized \$4.5 million and \$8.2 million, respectively, in revenues related to these services, which is reflected in collaborative and other relationships revenues as a component of other revenues in our condensed consolidated statements of income, compared to \$52.2 million and \$77.0 million, respectively, in the prior year comparative periods.

Following the divestiture of our Hillerød, Denmark manufacturing operations in August 2019, FUJIFILM assumed responsibility for the manufacture of clinical and commercial quantities of bulk drug substance of biosimilar products for Samsung Bioepis. We no longer recognize revenues for the manufacturing completed after the Hillerød, Denmark manufacturing facility divestiture date under our technical development services and manufacturing agreements with Samsung Bioepis. For additional information on the divestiture of our Hillerød, Denmark manufacturing operations, please read *Note 3, Divestitures*, to these condensed consolidated financial statements.

Amounts receivable from Samsung Bioepis related to the agreements discussed above were \$13.3 million and \$85.0 million as of June 30, 2020 and December 31, 2019, respectively. There were no amounts payable to Samsung Bioepis as of June 30, 2020. Amounts payable to Samsung Bioepis as of December 31, 2019, consisted of the \$100.0 million upfront payment related to the 2019 transaction, as discussed above.

For additional information on our collaboration arrangements with Samsung Bioepis and our other significant collaboration arrangements, please read *Note 18, Collaborative and Other Relationships,* to our consolidated financial statements included in our 2019 Form 10-K.

18. Investments in Variable Interest Entities

Consolidated Variable Interest Entities

Our condensed consolidated financial statements include the financial results of variable interest entities in which we are the primary beneficiary. The following are our significant variable interest entities.

Neurimmune SubOne AG

We have a collaboration and license agreement with Neurimmune SubOne AG (Neurimmune) for the development and commercialization of antibodies for the potential treatment of AD, including aducanumab (as amended, the Neurimmune Agreement). We are responsible for the development, manufacturing and commercialization of all collaboration products. The Neurimmune Agreement is effective for the longer of the duration of certain patents relating to a licensed product or 12 years from the first commercial sale of any product using such a licensed compound.

We consolidate the results of Neurimmune as we determined that we are the primary beneficiary of Neurimmune because we have the power through the collaboration to direct the activities that most significantly impact the entity's economic performance and we are required to fund 100% of the research and development costs incurred in support of the collaboration.

In October 2017 we amended the terms of the Neurimmune Agreement and made a \$150.0 million payment to Neurimmune in exchange for a 15% reduction in the previously negotiated royalty rates payable on products developed under the Neurimmune Agreement, including royalties payable on potential commercial sales of aducanumab. In May 2018 we made an additional \$50.0 million payment to Neurimmune to further reduce the previously negotiated royalty rates payable on products developed under the Neurimmune Agreement, including royalties payable on potential commercial sales of aducanumab, by an additional 5%. Our royalty rates payable on products developed under the Neurimmune Agreement, including royalty rates payable on potential commercial sales of aducanumab, by an additional 5%. Our royalty rates payable on products developed under the Neurimmune Agreement, including royalty rates payable on potential commercial sales of aducanumab, now range from the high single digits to sub-teens. As we consolidate the results of Neurimmune,



we treated these payments as distributions and recognized them as charges to noncontrolling interests in the fourth quarter of 2017 and the second quarter of 2018, as applicable.

Additionally, under the terms of the Neurimmune Agreement, we are required to pay Neurimmune a milestone payment of \$75.0 million upon the regulatory filing with the FDA for approval of aducanumab and a milestone payment of \$100.0 million if aducanumab is launched in the U.S. In July 2020 we and our collaboration partner Eisai announced that we completed the submission of a BLA to the FDA for the approval of aducanumab. As of June 30, 2020, we recorded accrued expenses of approximately \$75.0 million related to this milestone payment as it was probable that the submission of the BLA would be completed and the milestone earned. This milestone payment is expected to be paid during the third quarter of 2020. For the three and six months ended June 30, 2020, we recognized net profit-sharing income of \$33.8 million to reflect Eisai's 45% share of the \$75.0 million milestone expense. We treated this milestone payment as a distribution and recognized it as a charge to noncontrolling interest for the three and six months ended June 30, 2020. For additional information on our collaboration arrangements with Eisai, please read *Note 17, Collaborative and Other Relationships*, to these condensed consolidated financial statements.

Research and development costs for which we reimburse Neurimmune are reflected in research and development expense in our condensed consolidated statements of income. During the three and six months ended June 30, 2020 and 2019, amounts reimbursed were immaterial.

The assets and liabilities of Neurimmune are not significant to our condensed consolidated financial position or results of operations as it is a research and development organization. We have provided no financing to Neurimmune other than contractually required amounts.

Under the Aducanumab Collaboration Agreement, Eisai had an option to share in the benefit and cost associated with the royalty reductions discussed above; however, Eisai did not elect to share in the benefit and cost with respect to either the October 2017 or May 2018 royalty reductions, which will impact the amount of profits (losses) on potential commercial sales of aducanumab to be shared with Eisai. For additional information on our collaboration arrangements with Eisai, please read *Note 17, Collaborative and Other Relationships,* to these condensed consolidated financial statements.

Unconsolidated Variable Interest Entities

We have relationships with various variable interest entities that we do not consolidate as we lack the power to direct the activities that significantly impact the economic success of these entities. These relationships include investments in certain biotechnology companies and research collaboration agreements.

As of June 30, 2020 and December 31, 2019, the carrying value of our investments in certain biotechnology companies representing potential unconsolidated variable interest entities totaled \$22.4 million and \$22.7 million, respectively. Our maximum exposure to loss related to these variable interest entities is limited to the carrying value of our investments.

We have also entered into research collaboration agreements with certain variable interest entities where we are required to fund certain development activities. These development activities are included in research and development expense in our condensed consolidated statements of income as they are incurred. We have provided no financing to these variable interest entities other than previously contractually required amounts.

For additional information on our investments in Neurimmune and other variable interest entities, please read *Note 19, Investments in Variable Interest Entities*, to our consolidated financial statements included in our 2019 Form 10-K.

19. Litigation

We are currently involved in various claims and legal proceedings, including the matters described below. For information as to our accounting policies relating to claims and legal proceedings, including use of estimates and contingencies, please read *Note 1, Summary of Significant Accounting Policies*, to our consolidated financial statements included in our 2019 Form 10-K.

With respect to some loss contingencies, an estimate of the possible loss or range of loss cannot be made until management has further information, including, for example, (i) which claims, if any, will survive dispositive motion practice; (ii) information to be obtained through discovery; (iii) information as to the parties' damages claims and supporting evidence; (iv) the parties' legal theories; and (v) the parties' settlement positions.

The claims and legal proceedings in which we are involved also include challenges to the scope, validity or enforceability of the patents relating to our products, pipeline or processes and challenges to the scope, validity or enforceability of the patents held by others. These include claims by third parties that we infringe their patents. An adverse outcome in any of these proceedings could result in one or more of the following and have a material impact on our business or consolidated results of operations and financial position: (i) loss of patent protection; (ii) inability to continue to engage in certain activities; and (iii) payment of significant damages, royalties, penalties and/or license fees to third parties.

Loss Contingencies

IMRALDI Patent Litigation

In September 2018 Fresenius Kabi Deutschland GmbH (Fresenius Kabi) commenced proceedings for damages and injunctive relief against Biogen France SAS in the Tribunal de Grande Instance de Paris, alleging that IMRALDI, the adalimumab biosimilar product of Samsung Bioepis UK Limited that Biogen has commercialized in Europe, infringes the French counterpart of European Patent No. 3 148 510 (the '510 Patent), which was issued in June 2018 and expires in May 2035. No hearing has been scheduled.

In October 2018 Fresenius Kabi commenced preliminary injunction proceedings against Biogen (Denmark) Manufacturing ApS and Biogen Denmark A/S in Denmark's Maritime and Commercial High Court alleging infringement of Danish Utility Models. In June 2019 the Danish court denied Fresenius Kabi's request for a preliminary injunction and Fresenius Kabi has appealed that decision. In July 2020 the Danish Patent Board of Appeal revoked the Utility Models that were the subject of Fresenius Kabi's October 2018 request for a preliminary injunction. Fresenius Kabi has not yet appealed those revocations.

In June 2020 Fresenius Kabi commenced preliminary injunction proceedings against Biogen (Denmark) Manufacturing ApS and Biogen (Denmark) A/S in Denmark's Maritime and Commercial High Court alleging infringement of another Danish Utility Model. No hearing has been scheduled in that action.

In November 2018 Fresenius Kabi commenced infringement proceedings for damages and injunctive relief against Biogen Italia S.R.L. in the District Court of Milan relating to the Italian counterpart of the '510 Patent, and against Biogen GmbH in the Düsseldorf Regional Court relating to the German counterpart of the '510 Patent. In Italy, Fresenius Kabi has surrendered the Italian counterpart of the '510 Patent and has moved to dismiss its infringement action. A hearing in the proceeding in Germany has been set for April 2021.

In July 2019 Gedeon Richter PLC (Gedeon Richter) commenced proceedings against Biogen GmbH in the Düsseldorf Regional Court alleging infringement of the German counterpart of European Patent No. 3 212 667 (the '667 Patent), which was issued in September 2018 and expires in October 2035, and seeking damages and injunctive relief. A hearing has been set for November 2020.

In July 2019 Biogen Idec Ltd. (Biogen UK) and Samsung Bioepis UK Limited filed an action in the United Kingdom Patents Court to revoke the United Kingdom (U.K.) counterpart of the '667 Patent. In January 2020 the U.K. court revoked the patent.

In August 2019 Biogen B.V. (Netherlands) and Samsung Bioepis UK Limited filed an action in the District Court of the Hague, Netherlands to revoke the Dutch counterpart of the '667 Patent. Gedeon Richter filed a separate action for infringement in the same court. A hearing was held in May 2020 on the request for revocation and the infringement action and a decision is pending.

An estimate of the possible loss or range of loss in the pending IMRALDI patent litigation described above cannot be made at this time.

Qui Tam Litigation

In July 2015 a qui tam action filed by Michael Bawduniak on behalf of the U.S. and certain states was unsealed by the U.S. District Court for the District of Massachusetts. The action alleges sales and promotional activities in violation of the federal False Claims Act and state law counterparts and seeks single and treble damages, civil penalties, interest, attorneys' fees and costs. No trial date has been set. The U.S. has not made an intervention decision. An estimate of the possible loss or range of loss cannot be made at this time.

Dispute with Former Convergence Shareholders

In November and December 2019 Shareholder Representative Services LLC, on behalf of the former shareholders of Convergence, sent us correspondence asserting claims of \$200.0 million for alleged breach of the contract under which we acquired Convergence. We dispute the claims.

Dispute with Jacobs Switzerland GmbH

Jacobs Switzerland GmbH, the general contractor for the construction of our large-scale biologics manufacturing facility in Solothurn, Switzerland, claims approximately 31.0 million Swiss Francs (approximately \$33.0 million) relating to construction costs. We dispute the claim.

Other Matters

Petition for Inter Partes Review

In July 2018 Mylan filed a petition that was granted by the U.S. Patent Trial and Appeal Board (PTAB) for *inter partes* review of the '514 Patent, which covers treatment of MS with 480 mg of dimethyl fumarate per day as provided for in our TECFIDERA label. In February 2020 the PTAB issued a final written decision upholding the patentability of the '514 Patent and in April 2020 Mylan filed an appeal in the Federal Circuit, which is pending.

Hatch-Waxman Act Litigation relating to TECFIDERA Orange-Book Listed Patents

In 2017, 2018 and 2019 we filed patent infringement proceedings relating to TECFIDERA Orange-Book listed patents pursuant to the Drug Price Competition and Patent Term Restoration Act of 1984, commonly known as the Hatch-Waxman Act, against Accord Healthcare Inc., Alkem Laboratories Ltd., Amneal Pharmaceuticals LLC, Aurobindo Pharma U.S.A., Inc., Cipla Limited, Glenmark Pharmaceuticals Ltd., Graviti Pharmaceuticals Pvt. Ltd., Hetero USA, Inc., Lupin Atlantis Holdings SA, Macleods Pharmaceuticals, Ltd., MSN Laboratories Pvt. Ltd., Pharmathen S.A., Prinston Pharmaceutical Inc., Sandoz Inc., Sawai USA, Inc., Shilpa Medicare Limited, Slayback Pharma LLC, Torrent Pharmaceuticals Ltd., TWi Pharmaceuticals, Inc., Windlas Healthcare Pvt. Ltd. and Zydus Pharmaceuticals (USA) Inc. (the Delaware Defendants) in the U.S. District Court for the District of Delaware (the Delaware Court) and against Mylan in the West Virginia Court. The litigation against Aurobindo Pharma U.S.A., Inc., Glenmark Pharmaceuticals Ltd. and Sawai USA, Inc. was dismissed in the fourth quarter of 2019.

A trial against the remaining Delaware Defendants was held in the Delaware Court in December 2019 and we are awaiting a decision.

On June 22, 2020, the West Virginia Court entered judgment for Mylan that the asserted claims of the '514 Patent are invalid for lack of written description. We appealed the judgment on June 23, 2020, to the Federal Circuit and filed an emergency motion for an injunction pending resolution of the appeal. On June 30, 2020, the Federal Circuit entered an interim injunction enjoining Mylan from launching its generic version of TECFIDERA pending the Federal Circuit's consideration of our request for an injunction pending appeal.

We have entered into settlement agreements with some of the Delaware Defendants and we now anticipate market entry of a generic product equivalent to TECFIDERA before the '514 Patent expires in February 2028.

European Patent Office Oppositions

In 2016 the European Patent Office (EPO) revoked our European Patent No. 2 137 537, which covers the treatment of MS with 480 mg of dimethyl fumarate as provided for in our TECFIDERA label. We have appealed to the Technical Boards of Appeal of the EPO and a hearing has been set for January 2021.

In March 2018 the EPO revoked Forward Pharma's European Patent No. 2 801 355, which expires in October 2025. Forward Pharma has filed an appeal to the Technical Boards of Appeal of the EPO and a hearing has been set for February 2021.

TYSABRI Patent Revocation Matters

In November 2017 Bioeq GMBH, affiliated with the Polpharma Group, brought an action in the Polish Patent Office seeking to revoke Polish Patent No. 215263 (the Polish '263 Patent), which corresponds to our European Patent No. 1 485 127 (the E.U. '127 Patent) and covers administration of natalizumab (TYSABRI) to treat MS. The Polish '263 Patent expires in February 2023. No hearing has been set in this matter.

Swiss Pharma International AG, also affiliated with the Polpharma Group, filed actions in the District Court of the Hague, Netherlands (January 2016), the German Patents Court (March 2016) and the Commercial Court of Rome (November 2017) seeking to invalidate the Dutch, German and Italian counterparts, respectively, of the E.U. '127 Patent, which also cover administration of natalizumab (TYSABRI) to treat MS and expire in February 2023. The Dutch and German counterparts were ruled invalid. The decision in the Dutch action was affirmed on appeal and the German appeal has been withdrawn. No hearing has been set in the Italian action.

'755 Patent Litigation

In May 2010 Biogen MA Inc. (formerly Biogen Idec MA Inc.) filed a complaint in the U.S. District Court for the District of New Jersey alleging infringement by Bayer Healthcare Pharmaceuticals Inc. (Bayer) (manufacturer, marketer and seller of BETASERON and manufacturer of EXTAVIA), EMD Serono, Inc. (EMD Serono) (manufacturer, marketer and seller of REBIF), Pfizer (co-marketer of REBIF) and Novartis Pharmaceuticals Corp. (Novartis) (marketer and seller of EXTAVIA) of our U.S. Patent No. 7,588,755 (the '755 Patent), which claims, among other things, the use of interferon beta for immunomodulation. The complaint seeks monetary damages, including lost profits and royalties.

Bayer, Pfizer, Novartis and EMD Serono all filed counterclaims seeking declaratory judgments of patent invalidity and non-infringement and seeking monetary relief in the form of costs and attorneys' fees. Bayer had previously filed a complaint against us in the same court, on May 27, 2010, seeking a declaratory judgment that it does not infringe the '755 Patent and that the '755 Patent is invalid, and seeking monetary relief in the form of attorneys' fees, costs and expenses. Bayer has also requested *ex parte* reexamination by the U.S. Patent and Trademark Office of Claim 1 of the '755 Patent, which request was granted in January 2020 and is pending.

In September 2018 the trial court entered judgment against EMD Serono and Pfizer that the '755 Patent is infringed and valid and ordered a new trial on damages. EMD Serono and Pfizer filed an appeal in the U.S. Court of Appeals for the Federal Circuit, which is pending. The trial court has not yet scheduled the new damages trial or a trial against Bayer and Novartis.

Annulment Proceeding in General Court of the European Union relating to TECFIDERA

In October 2018 Pharmaceutical Works Polpharma SA (Polpharma) filed an application in the General Court of the European Union seeking to annul a decision of the European Medicines Agency (EMA) in which the EMA refused to validate Polpharma's application to market a generic version of TECFIDERA on the grounds that TECFIDERA benefits from regulatory data protection (RDP). Polpharma disputes that TECFIDERA benefits from RDP. Biogen and the European Commission were granted leave to intervene in the case in support of the EMA and the case is pending. A hearing was held on July 13, 2020, and we are awaiting a decision.

Government Matters

We have learned that state and U.S. governmental authorities are investigating our sales and promotional practices and have received related subpoenas. We are cooperating with the investigation.

We have received subpoenas and other requests from the U.S. government for documents and information relating to our relationship with non-profit organizations that assist patients taking drugs sold by Biogen and the government has challenged some of our contributions to these organizations. We have reached an agreement in principle with the government to resolve this matter.

Tax Matter

We previously reported that the State Treasury of Goias, Brazil issued tax assessments for the period 2013 through February 2018 relating to tax on the circulation of goods and totaling approximately \$70.0 million including interest and penalties. In May 2020 the tax auditor recommended the cancellation of these assessments. We do not anticipate reporting on this matter further.

Product Liability and Other Legal Proceedings

We are also involved in product liability claims and other legal proceedings generally incidental to our normal business activities. While the outcome of any of these proceedings cannot be accurately predicted, we do not believe the ultimate resolution of any of these existing matters would have a material adverse effect on our business or financial condition.



Item 2. Management's Discussion and Analysis of Financial Condition and Results of Operations

The following discussion should be read in conjunction with our unaudited condensed consolidated financial statements (condensed consolidated financial statements) and the accompanying notes beginning on page 5 of this quarterly report on Form 10-Q and our audited consolidated financial statements and the accompanying notes included in our Annual Report on Form 10-K for the year ended December 31, 2019 (2019 Form 10-K).

Executive Summary

Introduction

Biogen is a global biopharmaceutical company focused on discovering, developing and delivering worldwide innovative therapies for people living with serious neurological and neurodegenerative diseases as well as related therapeutic adjacencies. Our core growth areas include multiple sclerosis (MS) and neuroimmunology; Alzheimer's disease (AD) and dementia; neuromuscular disorders, including spinal muscular atrophy (SMA) and amyotrophic lateral sclerosis (ALS); movement disorders, including Parkinson's disease: and ophthalmology. We are also focused on discovering, developing and delivering worldwide innovative therapies in our emerging growth areas of immunology; neurocognitive disorders; acute neurology; and pain. In addition, we commercialize biosimilars of advanced biologics. We support our drug discovery and development efforts through the commitment of significant resources to discovery, research and development programs and business development opportunities.

Our marketed products include TECFIDERA, VUMERITY, AVONEX, PLEGRIDY, TYSABRI and FAMPYRA for the treatment of MS; SPINRAZA for the treatment of SMA; and FUMADERM for the treatment of severe plaque psoriasis. We also have certain business and financial rights with respect to RITUXAN for the treatment of non-Hodgkin's lymphoma, chronic lymphocytic leukemia (CLL) and other conditions; RITUXAN HYCELA for the treatment of non-Hodgkin's lymphoma and CLL; GAZYVA for the treatment of CLL and follicular lymphoma; OCREVUS for the treatment of primary progressive MS and relapsing MS (RMS); and other potential anti-CD20 therapies pursuant to our collaboration arrangements with Genentech, Inc. (Genentech), a wholly-owned member of the Roche Group. For additional information on our collaboration arrangements with Genentech, please read Note 18, Collaborative and Other Relationships, to our consolidated financial statements included in our 2019 Form 10-K.

Our innovative drug development and commercialization activities are complemented by our biosimilar business that expands access to medicines and reduce the cost burden for healthcare systems. Through Samsung Bioepis Co., Ltd. (Samsung Bioepis), our joint venture with Samsung BioLogics Co., Ltd. (Samsung BioLogics), we market and sell BENEPALI, an etanercept biosimilar referencing ENBREL, IMRALDI, an adalimumab biosimilar referencing HUMIRA, and FLIXABI, an infliximab biosimilar referencing REMICADE, in certain countries in Europe and have exclusive rights to commercialize these products in China. Additionally, we have exclusive rights to commercialize two potential ophthalmology biosimilar products, SB11 referencing LUCENTIS and SB15 referencing EYLEA, in major markets worldwide, including the U.S., Canada, Europe, Japan and Australia. For additional information on our collaboration arrangements with Samsung Bioepis, please read Note 17, Collaborative and Other Relationships, to our condensed consolidated financial statements included in this report.

Our revenues depend upon continued sales of our products, as well as the financial rights we have in our anti-CD20 therapeutic programs, and, unless we develop, acquire rights to and/or commercialize new products and technologies, we will be substantially dependent on sales from our products and our financial rights in our anti-CD20 therapeutic programs for many years.

In the longer term, our revenue growth will depend upon the successful clinical development, regulatory approval and launch of new commercial products as well as additional indications for our existing products, our ability to obtain and maintain patents and other rights related to our marketed products, assets originating from our research and development efforts and/or successful execution of external business development opportunities.

Business Update Regarding COVID-19

The COVID-19 pandemic continues to present a substantial public health and economic challenge around the world and is affecting our employees, patients, communities and business operations, as well as the U.S. and other major economies and financial markets. The length of time and full extent to which the COVID-19 pandemic will directly or indirectly impact our business, results of operations and financial condition will depend on future developments that are highly uncertain, subject to change and are difficult to predict, including new information that may emerge concerning COVID-19, the actions taken to contain it or treat its impact and the economic impact on local, regional, national and international markets.

To date, we and our collaboration partners have been able to continue to supply our products to our patients worldwide and currently do not anticipate any interruptions in supply. We have and are continuing to assess the actual and potential impacts of the COVID-19 pandemic on our business and operations, including our sales, expenses, manufacturing and clinical trials.

We are monitoring the demand for our products, including the duration and degree to which we may see declines in customer orders or delays in starting new patients on a product due to hospitals diverting the resources that are necessary to administer certain of our products to care for COVID-19 patients, including products, such as TYSABRI and SPINRAZA, that are administered in a physician's office or hospital setting. We may also see reduced demand for immunosuppressant therapies during the COVID-19 pandemic.

We have suspended the vast majority of our in-person interactions by our customer-facing professionals in healthcare settings and have engaged with these customers remotely as we seek to continue to support healthcare professionals and patient care. During the second quarter of 2020, we began limited inperson customer meetings and interactions consistent with local government mandates.

In the first quarter of 2020 we believe we benefited from precautionary measures taken by our customers due to the COVID-19 pandemic, such as increasing their levels of stock in anticipation of any interruptions from the pandemic, but over the longer term we may see an impact from advance sales or fewer patients visiting their healthcare provider to initiate, change or receive therapy. During the second quarter of 2020 we believe customers began to utilize the product purchased in the first quarter of 2020, which adversely affected sales in the second quarter of 2020.

We may also see lower new prescriptions or refills of existing prescriptions due to increased unemployment as a result of the COVID-19 pandemic. The severity and duration of unemployment in the U.S. resulting from the effects of the COVID-19 pandemic may result in higher reserves for discounts and allowances in the second half of the year due to higher expected utilization of Medicaid.

We and our third-party contract manufacturing partners continue to operate our manufacturing facilities at or near normal levels. While we currently do not anticipate any interruptions in our manufacturing process, it is possible that the COVID-19 pandemic and response efforts may have an impact in the future on our and/or our third-party suppliers and contract manufacturing partners' ability to manufacture our products or to have our products reach all markets.

While we are currently continuing the clinical trials we have underway in sites across the globe, COVID-19 precautions have impacted the timeline for some of our clinical trials and these precautions may, directly or indirectly, have a further impact on timing in the future. For example, our Phase 3 study of BIIB093 (glibenclamide IV) for large hemispheric infarction, a severe form of ischemic stroke, has been delayed as this study involves administration of BIIB093 in an acute hospital setting. We have also paused the initiation of new clinical trials for compounds that are known to be immunosuppressants. To help mitigate the impact of the COVID-19 pandemic to our clinical trials, we are pursuing innovative approaches such as remote monitoring, remote patient visits and supporting home infusions. These alternative measures have resulted in a modest increase to the cost of the clinical trials underway.

In the U.S. and in most other key markets, our office-based employees began working from home in early March 2020, while we ensured essential staffing levels in our operations remained in place, including maintaining key personnel in our laboratories and manufacturing facilities. As local regulations have permitted, we have begun to re-open certain of our offices, allowing employees to return to our offices in a phased, planned approach. To provide a safe work environment for our employees, we have, among other things, increased the cadence of sanitization of our office facilities, implemented various social distancing measures on our campuses, issued travel advisories to our employees consistent with government regulations and restricted participation of our employees in any events that have large gatherings.

We are helping to increase the understanding of COVID-19 and advance research efforts and potential therapeutic options. For example, we have entered into a consortium with the Broad Institute of MIT and Harvard and Partners HealthCare to build and share a COVID-19 biobank. The biobank will help scientists study a large collection of de-identified biological and medical data to advance knowledge and search for potential vaccines and treatments for COVID-19. In May 2020 we entered into a process development and manufacturing agreement with Vir Biotechnology, Inc. (Vir) for the process development and clinical manufacturing of Vir's human monoclonal antibodies for the potential treatment of COVID-19. In addition, the Biogen Foundation has contributed \$10.0 million to support the global response efforts related to the COVID-19 pandemic and the immediate needs of communities affected by it.

For additional information on the various risks posed by the COVID-19 pandemic, please read *Item 3.*

Quantitative and Qualitative Disclosures About Market Risk and *Item 1A. Risk Factors* included in this report.

Business Environment

The biopharmaceutical industry and the markets in which we operate are intensely competitive. Many of our competitors are working to develop or have commercialized products similar to those we market or are developing and have considerable experience in undertaking clinical trials and in obtaining regulatory approval to market pharmaceutical products. In addition, the commercialization of certain of our own approved products, products of our collaborators and pipeline product candidates may negatively impact future sales of our existing products.

Our products and revenue streams continue to face increasing competition in many markets from generic versions, prodrugs and biosimilars of existing products as well as products approved under abbreviated regulatory pathways. Such products are likely to be sold at substantially lower prices than branded products. Accordingly, the introduction of such products as well as other lower-priced competing products may significantly reduce both the price that we are able to charge for our products and the volume of products we sell, which will negatively impact our revenues. In addition, when a generic version of one of our products is commercialized, it may, in some cases, be automatically substituted for our product and reduce our revenues in a short period of time.

Sales of our products depend, to a significant extent, on the availability and extent of adequate coverage, pricing and reimbursement from government health administration authorities, private health insurers and other organizations. When a new pharmaceutical product is approved, the availability of government and private reimbursement for that product may be uncertain, as is the pricing and amount for which that product will be reimbursed.

Drug prices are under significant scrutiny in the markets in which our products are prescribed. We expect drug pricing and other health care costs to continue to be subject to intense political and societal pressures on a global basis.

Our failure to obtain or maintain adequate coverage, pricing or reimbursement for our products could have an adverse effect on our business, reputation, revenues and results of operations, could curtail or eliminate our ability to adequately fund research and development programs for the discovery and commercialization of new products or could cause a decline or volatility in our stock price.

In addition to the impact of competition, pricing actions and other measures being taken worldwide designed to reduce healthcare costs and limit the overall level of government expenditures, our sales and operations could also be affected by other risks of doing business internationally, including the impact of public health epidemics, such as the COVID-19 pandemic, on employees, the global economy and the delivery of healthcare treatments, foreign currency exchange fluctuations, changes in intellectual property legal protections and changes in trade regulations and procedures.

For additional information on the competition and pricing risks that could negatively impact our product sales, please read *Item 3*. *Quantitative and Qualitative Disclosures About Market Risk* and *Item 1A. Risk Factors* included in this report.

TECFIDERA

On June 22, 2020, the U.S. District Court for the Northern District of West Virginia (the West Virginia Court) entered judgment for Mylan Pharmaceuticals, Inc. (Mylan) that the asserted claims of our U.S. Patent No. 8,399,514 (the '514 Patent) are invalid for lack of written description. The '514 Patent covers treatment of MS with 480 mg of dimethyl fumarate per day as provided for in our TECFIDERA label, and the litigation was filed pursuant to the Drug Competition and Patent Term Restoration Act of 1984, commonly known as the Hatch-Waxman Act. We appealed the judgment on June 23, 2020, to the U.S. Court of Appeals for the Federal Circuit (Federal Circuit) and filed an emergency motion for an injunction pending resolution of the appeal. On June 30, 2020, the Federal Circuit entered an interim injunction enjoining Mylan from launching its generic version of TECFIDERA pending the Federal Circuit's consideration of our request for an injunction pending appeal. In the event that our request for an injunction pending appeal is denied, generic entry could occur during the appeal.

The '514 Patent has also been challenged in the U.S. District Court of Delaware in litigation filed pursuant to the Hatch-Waxman Act (the Delaware action) and we are awaiting a decision.

We have entered into settlement agreements with some of the defendants in the Delaware action and we now anticipate market entry of a generic product equivalent to TECFIDERA before the '514 Patent expires in February 2028.

In February 2020, in an *inter partes* review proceeding filed by Mylan, the U.S. Patent Trial and Appeal Board (PTAB) ruled that the challenged claims of the '514 Patent are patentable. Mylan has appealed and the appeal is pending.

The commercialization of a generic version of TECFIDERA would have an adverse impact on our TECFIDERA sales and our results of operations.

For additional information, please read *Note 19, Litigation*, to these condensed consolidated financial statements.

Brexit

In June 2016 the U.K. electorate voted in a referendum to voluntarily depart from the E.U., known as Brexit. In March 2017 the U.K. government formally notified the European Council of its intention to leave the E.U. and began to negotiate the terms of its withdrawal and outline the future relationship between the U.K. and the E.U. upon exit, which occurred on January 31, 2020. Following the U.K.'s departure, there is now a transition period during which existing arrangements will remain in place until the end of 2020, allowing detailed discussions on the future relationship between the U.K. and the E.U. to take place.

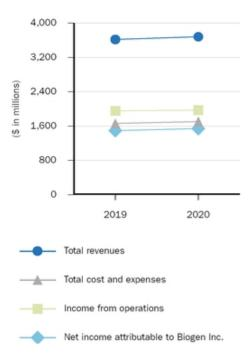
The actual effects of Brexit will depend upon many factors and significant uncertainty remains with respect to the future relationship between the U.K. and the E.U. The final outcome of the discussions during the transition period may impact certain of our research, commercial and general business operations in the U.K. and the E.U., including the approval and supply of our products.

Compliance with any resulting regulatory mandates may prove challenging and the macroeconomic impact on our sales and consolidated results of operations from these developments remains unknown. We do not expect Brexit to have a material impact on our consolidated results of operations as less than 4% of our total product revenues for the three and six months ended June 30, 2020, were derived from U.K. sales, which is consistent with full year product sales in 2019.

We have implemented measures to meet E.U. legal and regulatory requirements and continue to modify our business operations to prepare for the end of the transition period and the finalization of the terms of the U.K.'s separation from the E.U. However, we cannot predict the direction Brexit-related developments will take nor the impact of those developments on our European operations and the economies of the markets where we operate. Therefore, we will continue to monitor developments in this area and assess any potential impact on our business and results of operations.

Financial Highlights

For the Three Months ended June 30, 2020 and 2019



Diluted earnings per share attributable to Biogen Inc. was \$9.59 for the three months ended June 30, 2020, representing an increase of 22.2% over \$7.85 in the same period in 2019.

As further described below under *Results of Operations*, our net income and diluted earnings per share attributable to Biogen Inc. for the three months ended June 30, 2020, compared to the three months ended June 30, 2019, reflects the following:

- Total revenues were \$3,681.6 million for the second quarter of 2020, representing an increase of 1.8% over \$3,616.7 million in the same period in 2019.
- Product revenues, net totaled \$2,795.7 million for the second quarter of 2020, representing a decrease of 2.9% over \$2,880.3 million in the same period in 2019. This decrease was primarily due to a 3.5% decrease in MS product revenues and a 6.9% decrease in our biosimilar products, partially offset by a 1.3% increase in revenues from SPINRAZA.
 - We believe that, due to the COVID-19 pandemic, there was an acceleration in sales in the first quarter of 2020, primarily in the E.U., that increased revenues by approximately \$100.0 million. During the second quarter of

2020 we believe customers began to utilize the product purchased (approximately \$75.0 million) in the first quarter of 2020, which adversely affected sales in the second quarter of 2020.

- Revenues from anti-CD20 therapeutic programs totaled \$478.3 million for the second quarter of 2020, representing a decrease of 17.0% from \$576.4 million in the same period in 2019. This decrease was primarily due to a 33.0% decrease in RITUXAN revenues, partially offset by a 14.0% increase in royalty revenues on sales of OCREVUS. We believe that sales of RITUXAN have been adversely affected by the onset of biosimilars competition and adverse impacts that we believe were due to the COVID-19 pandemic, as hospitals prioritize the treatment of COVID-19 patients and/or patients decide to delay treatment.
- Other revenues totaled \$407.6 million for the second quarter of 2020, representing an increase from \$160.0 million in the same period in 2019. This increase reflects \$329.4 million related to the delivery of the license for certain of our manufacturing-related intellectual property to a contract manufacturing customer.
- Total cost and expenses were \$1,707.1 million for the second quarter of 2020, representing an increase of 2.8% from \$1,660.8 million in the same period in 2019. This increase was primarily due to a 33.6% increase in research and development expense, partially offset by a 13.7% decrease in cost of sales.
 - The increase in research and development expense was primarily due to \$208.0 million in charges recognized upon the closing of our collaboration with Sangamo Therapeutics, Inc. (Sangamo) in the second quarter of 2020.

As described below under *Financial Condition, Liquidity and Capital Resources:*

- Cash, cash equivalents and marketable securities totaled approximately \$5.3 billion and \$5.9 billion as of June 30, 2020 and December 31, 2019, respectively.
- We repurchased and retired approximately 9.0 million shares of our common stock at a cost of approximately \$2.8 billion during the second quarter of 2020 under a program authorized by our Board of Directors in

December 2019 to repurchase up to \$5.0 billion of our common stock (December 2019 Share Repurchase Program).

 On April 30, 2020, we issued senior unsecured notes for an aggregate principal amount of \$3.0 billion (2020 Senior Notes).

Acquisitions and Collaborative and Other Relationships

BIIB118 Acquisition

In March 2020 we acquired BIIB118 (formerly known as PF-05251749), a novel CNS-penetrant small molecule inhibitor of casein kinase 1, for the potential treatment of patients with behavioral and neurological symptoms across various psychiatric and neurological diseases from Pfizer Inc. (Pfizer). We plan to develop this Phase 1 asset for the potential treatment of sundowning in AD and irregular sleep wake rhythm in Parkinson's disease.

For additional information on our acquisition of BIIB118, please read *Note 2, Acquisitions,* to our condensed consolidated financial statements included in this report.

Sangamo Therapeutics, Inc.

In April 2020 we closed a collaboration and license agreement with Sangamo to develop and commercialize ST-501 for tauopathies, including AD; ST-502 for synucleinopathies, including, Parkinson's disease; a third neuromuscular disease target; and up to nine additional neurological disease targets to be identified and selected within a five-year period.

For additional information on our collaboration arrangement with Sangamo, please read *Note 17, Collaborative and Other Relationships*, to our condensed consolidated financial statements included in this report.

Other Key Developments

Aducanumab (AB mAb)

In July 2020 we and our collaboration partner Eisai Co., Ltd. (Eisai) announced that we completed the submission of a Biologics License Application (BLA) to the U.S. Food and Drug Administration (FDA) for the approval of aducanumab, an antiamyloid beta antibody candidate for the potential treatment of AD. The completed submission followed ongoing collaboration with the FDA and includes clinical data from the Phase 3 EMERGE and ENGAGE studies as well as the Phase 1b PRIME study.

During the first quarter of 2020 we initiated the EMBARK global re-dosing clinical study, which is designed to evaluate aducanumab in eligible AD patients who were actively enrolled in aducanumab studies (PRIME, EVOLVE, EMERGE and ENGAGE) in March 2019.

Results of Operations

Revenues

Revenues are summarized as follows:

	For the Three Months Ended June 30,						For the Six Months Ended June 30,						
(In millions, except percentages)		2020 2019				20	020	2019					
Product revenues, net:													
United States	\$ 1,7	21.7	46.8%	\$	1,744.4	48.2%	\$	3,304.9	45.8%	\$	3,257.7	4	45.8%
Rest of world	1,0	74.0	29.2		1,135.9	31.4		2,395.4	33.2		2,302.6	3	32.4
Total product revenues, net	2,7	95.7	75.9		2,880.3	79.6		5,700.3	79.0		5,560.3	7	78.2
Revenues from anti-CD20 therapeutic programs	4	78.3	13.0		576.4	15.9		998.7	13.8		1,093.8	1	15.4
Other revenues	4	07.6	11.1		160.0	4.4		516.9	7.2		452.4		6.4
Total revenues	\$ 3,6	81.6	100.0%	\$	3,616.7	100.0%	\$	7,215.9	100.0%	\$	7,106.5	10	0.0%

Product Revenues

Product revenues are summarized as follows:

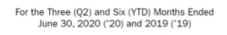
			ree Months June 30,				ix Months June 30,		
(In millions, except percentages)	20	020	2	019	20	020	20	2019	
Multiple Sclerosis:									
Fumarate*	\$ 1,190.3	42.6%	\$ 1,150.2	39.9%	\$ 2,291.1	40.2%	\$ 2,149.0	38.6%	
Interferon**	481.4	17.2	554.4	19.2	947.4	16.6	1,055.3	19.0	
TYSABRI	432.0	15.5	475.3	16.5	954.4	16.7	935.7	16.8	
FAMPYRA	23.0	0.8	24.1	0.8	51.3	0.9	47.0	0.8	
Subtotal: MS product revenues	2,126.7	76.1	2,204.0	76.5	4,244.2	74.5	4,187.0	75.3	
Spinal Muscular Atrophy:									
SPINRAZA	494.6	17.7	488.2	16.9	1,059.6	18.6	1,006.7	18.1	
Biosimilars:									
BENEPALI	106.2	3.8	120.3	4.2	239.7	4.2	244.3	4.4	
IMRALDI	44.8	1.6	47.3	1.6	106.4	1.9	83.0	1.5	
FLIXABI	20.6	0.7	16.8	0.6	44.3	0.8	31.5	0.6	
Subtotal: Biosimilar product revenues	171.6	6.1	184.4	6.4	390.4	6.8	358.8	6.5	
Other:									
FUMADERM	2.8	0.1	3.7	0.1	6.1	0.1	7.8	0.1	
Total product revenues	\$ 2,795.7	100.0%	\$ 2,880.3	100.0%	\$ 5,700.3	100.0%	\$ 5,560.3	100.0%	

*Fumarate includes TECFIDERA and VUMERITY. VUMERITY became commercially available in the U.S. in November 2019. **Interferon includes AVONEX and PLEGRIDY.

Table of Contents

Multiple Sclerosis (MS)

Fumarate





Fumarate revenues include sales from TECFIDERA and VUMERITY. In October 2019 the FDA approved VUMERITY for the treatment of RMS and VUMERITY became commercially available in the U.S. in November 2019.

For the three and six months ended June 30, 2020, compared to the same periods in 2019, the increases of 6.0% and 7.0%, respectively, in U.S. Fumarate revenues were primarily due to net price increases and increases in Fumarate sales volumes of 3.4% and 5.0%, respectively. Volume in the second quarter of 2020 reflected favorable channel dynamics of approximately \$33.0 million.

For the three months ended June 30, 2020, compared to the same period in 2019, the decrease of 4.2% in rest of world Fumarate revenues was primarily due to pricing reductions in certain European countries and unfavorable foreign currency impact, partially offset by an increase in sales volumes of 3.5%.

We believe that, due to the COVID-19 pandemic, there was an acceleration in sales during the first quarter of 2020 that increased Fumarate revenues by approximately \$15.0 million in the U.S. and approximately \$28.0 million in rest of world. During the second quarter of 2020 we believe customers began to utilize the product purchased (approximately \$15.0 million in the U.S. and approximately \$17.0 million in rest of world) in the first quarter of 2020, which adversely affected sales in the second quarter of 2020.

For the six months ended June 30, 2020, compared to the same period in 2019, the increase of 5.4% in rest of world Fumarate revenues was primarily due to an increase in sales volumes of

12.1%, which was primarily related to our European and Japanese markets, partially offset by pricing reductions in certain European countries. The increase in volumes was primarily due to continued strong patient growth in our E.U. direct markets, including Italy, Spain and the U.K., as well as growth in Asia (Japan) and Latin America (Brazil).

On June 22, 2020, the West Virginia Court entered judgment for Mylan that the asserted claims of the '514 Patent are invalid for lack of written description. The '514 Patent covers treatment of MS with 480 mg of dimethyl fumarate per day as provided for in our TECFIDERA label, and the litigation was filed pursuant to the Hatch-Waxman Act. We appealed the judgment on June 23, 2020, to the Federal Circuit and filed an emergency motion for an injunction pending resolution of the appeal. On June 30, 2020, the Federal Circuit entered an interim injunction enjoining Mylan from launching its generic version of TECFIDERA pending the Federal Circuit's consideration of our request for an injunction pending appeal. In the event that our request for an injunction pending appeal is denied, generic entry could occur during the appeal.

The '514 Patent has also been challenged in the Delaware action and we are awaiting a decision.

We have entered into settlement agreements with some of the defendants in the Delaware action and we now anticipate market entry of a generic product equivalent to TECFIDERA before the '514 Patent expires in February 2028.

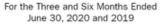
In February 2020, in an *inter partes* review proceeding filed by Mylan, the PTAB ruled that the challenged claims of the '514 Patent are patentable. Mylan has appealed and the appeal is pending.

The commercialization of a generic version of TECFIDERA would have an adverse impact on our TECFIDERA sales and our results of operations.

For additional information, please read *Note 19, Litigation,* to our condensed consolidated financial statements included in this report.

We anticipate an increase in TECFIDERA demand in rest of world in 2020, compared to 2019, notwithstanding the increasing competition from additional treatments for MS and potential disruptions from the COVID-19 pandemic. We expect volume growth in our rest of world markets to offset volume declines in the U.S in 2020, assuming no generic TECFIDERA competition in the U.S. Due to the COVID-19 pandemic, we may experience variability in sales between quarters within the year.

Interferon





For the three and six months ended June 30, 2020, compared to the same periods in 2019, the decreases of 9.0% and 9.7%, respectively, in U.S. Interferon revenues were primarily due to decreases in Interferon sales volumes of 10.8% and 9.6%, respectively. The net declines in sales volumes reflect the continued decline of the Interferon market as patients transition to other higher efficacy and oral MS therapies, which negatively impacted comparative revenues by \$55.0 million and \$95.0 million, respectively. The declines were partially offset by favorable channel dynamics of \$15.0 million and \$27.0 million for the three and six months ended June 30, 2020, respectively.

For the three and six months ended June 30, 2020, compared to the same periods in 2019, the decreases of 22.3% and 11.2%, respectively, in rest of world Interferon revenues were primarily due to decreases in Interferon sales volumes of 17.8% and 7.0%, respectively.

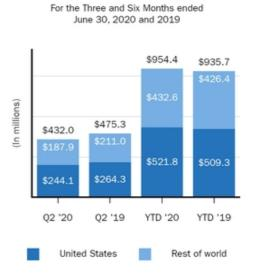
We believe that, due to the COVID-19 pandemic, there was an acceleration in sales during the first quarter of 2020 that increased Interferon revenues by approximately \$4.0 million in the U.S. and approximately \$25.0 million in rest of world. During the second quarter of 2020 we believe customers began to utilize the product purchased (approximately \$4.0 million in the U.S. and approximately \$15.0 million in rest of world) in the first quarter of 2020, which adversely affected sales in the second quarter of 2020.

Due to the COVID-19 pandemic, we may experience variability in sales between quarters within the year.

We expect that Interferon revenues will continue to decline in both the U.S. and rest of world markets

in 2020, compared to 2019, as a result of increasing competition from our other MS products as well as other treatments for MS, including biosimilars, and pricing reductions in certain European markets.

TYSABRI



For the three months ended June 30, 2020, compared to the same period in 2019, the decrease of 7.6% in U.S. TYSABRI revenues was primarily due to unfavorable inventory channel dynamics of approximately \$9.0 million and lower demand of approximately \$14.0 million due to site of care closures resulting from the COVID-19 pandemic.

For the six months ended June 30, 2020, compared to the same period in 2019, the increase of 2.5% in U.S. TYSABRI revenues was primarily due to price increases, partially offset by higher discounts and allowance rates.

For the three months ended June 30, 2020, compared to the same period in 2019, the decrease of 10.9% in rest of world TYSABRI revenues was primarily due to an unfavorable foreign currency impact of approximately \$12.0 million and an unfavorable volume impact of approximately \$10.0 million, which we believe reflects the utilization of approximately \$5.0 million of product purchased in the first quarter of 2020 due to the COVID-19 pandemic and site of care closures resulting from the COVID-19 pandemic.

For the six months ended June 30, 2020, compared to the same period in 2019, rest of world TYSABRI revenues remained flat.

Due to the COVID-19 pandemic, we may experience variability in sales between quarters within the year.

We anticipate TYSABRI demand to be stable on a global basis in 2020, compared to 2019, despite increasing competition from additional treatments for MS, including OCREVUS. We believe that some TYSABRI infusions may be delayed as hospitals prioritize the treatment of COVID-19 patients and/or patients decide to delay treatment.

Spinal Muscular Atrophy

SPINRAZA



For the three months ended June 30, 2020, compared to the same period in 2019, the decrease of 8.8% in U.S. SPINRAZA revenues was primarily due to a decrease in sales volumes of 9.4% as a result of lower loading and maintenance doses due to site of care closures in April and May 2020 as a result of the COVID-19 pandemic.

For the six months ended June 30, 2020, compared to the same period in 2019, the decrease of 1.8% in U.S. SPINRAZA revenues was primarily due to a decrease in sales volumes of 0.8% as a result of lower loading and maintenance doses due to site of care closures in April and May 2020 resulting from the COVID-19 pandemic and higher discount and allowance rates, partially offset by price increases.

For the three and six months ended June 30, 2020, compared to the same periods in 2019, the increases of 10.4% and 11.1%, respectively, in rest of world SPINRAZA revenues were primarily due to increases in sales volumes of 18.4% and 23.9%, respectively, partially offset by the impact of a shift from loading to maintenance doses, lower net prices and the unfavorable impact of foreign currency exchange.

We believe that, due to the COVID-19 pandemic, there was an acceleration in sales during the first quarter of 2020 that increased SPINRAZA revenues by

54

approximately \$6.0 million in the U.S. and \$5.0 million in rest of world. During the second quarter of 2020 we believe customers began to utilize the product purchased (approximately \$6.0 million in the U.S. and approximately \$4.0 million in rest of world) in the first quarter of 2020, which adversely affected sales in the second quarter of 2020.

Due to the COVID-19 pandemic, we may experience variability in sales between quarters within the year.

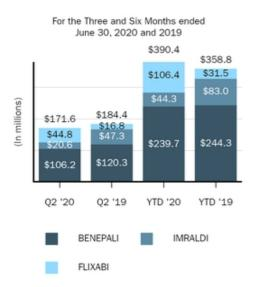
We expect that the rate at which SPINRAZA revenues will grow will be modest in 2020, compared to 2019, primarily due to a lower rate of new patient starts combined with the impact of loading dose dynamics as patients transition to dosing once every four months, lower prices in certain rest of world countries and the potential impact of the COVID-19 pandemic. We are evaluating the impact of the COVID-19 pandemic on the ability of hospitals to provide SPINRAZA dosing to patients. We believe that some SPINRAZA doses may be delayed as hospitals prioritize the treatment of COVID-19 patients and/or patients decide to delay treatment.

We face competition from a new gene therapy product that was approved in the U.S. in May 2019 and in the E.U. in May 2020 for the treatment of SMA. Additionally, we are aware of other products in development that, if successfully developed and approved, may compete with SPINRAZA in the SMA market, including potential oral products. Future sales of SPINRAZA may be adversely affected by the commercialization of competing products.

For information on our collaboration arrangements with Ionis Pharmaceuticals, Inc. (Ionis), please read *Note 18, Collaborative and Other Relationships*, to our consolidated financial statements included in our 2019 Form 10-K.

Biosimilars

BENEPALI, IMRALDI and FLIXABI



For the three months ended June 30, 2020, compared to the same period in 2019, the decrease of 6.9% in biosimilar revenues was primarily due to the unfavorable impact of price decreases, partially offset by increased volumes.

For the six months ended June 30, 2020, compared to the same period in 2019, the increase of 8.8% in biosimilar revenues was primarily due to the continued launch of IMRALDI in Europe, partially offset by the unfavorable impact of price decreases.

Additionally, we believe that, due to the COVID-19 pandemic, there was an acceleration in sales during the first quarter of 2020 that increased biosimilar revenues by approximately \$15.0 million. During the second quarter of 2020 we believe customers began to utilize the product purchased (approximately \$9.0 million) in the first quarter of 2020, which adversely affected sales in the second quarter of 2020.

Due to the COVID-19 pandemic, we may experience variability in sales between quarters within the year.

In 2020 we expect modest to moderate revenue growth for our biosimilars business depending on the impact of the COVID-19 pandemic. We expect growth to be primarily driven by the continued launch of IMRALDI in Europe, partially offset by price reductions in certain European countries.

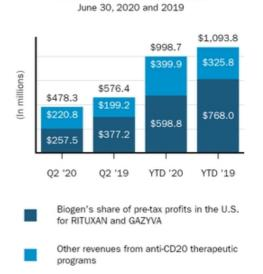
For additional information on our collaboration arrangements with Samsung Bioepis, please read *Note* 17, *Collaborative and Other Relationships*, to our

condensed consolidated financial statements included in this report.

Revenues from Anti-CD20 Therapeutic Programs

Genentech (Roche Group)

Our share of RITUXAN, including RITUXAN HYCELA, and GAZYVA collaboration operating profits in the U.S. and other revenues from anti-CD20 therapeutic programs are summarized in the table below. For purposes of this discussion, we refer to RITUXAN and RITUXAN HYCELA collectively as RITUXAN.



For the Three and Six Months ended

Biogen's Share of Pre-tax Profits in the U.S. for RITUXAN and GAZYVA

The following tables provide a summary of amounts comprising our share of pre-tax profits in the U.S. for RITUXAN and GAZYVA:

	For the Three Months Ended June 30,							
(In millions)	2020	2019						
Product revenues, net	\$ 807.9	\$ 1,165.0						
Cost and expenses	121.5	158.5						
Pre-tax profits in the U.S.	686.4	1,006.5						
Biogen's share of pre-tax profits	\$ 257.5	\$ 377.2						

		For the Six Months Ended June 30,								
(In millions)		2019								
Product revenues, net	\$	1,886.1	\$	2,391.7						
Cost and expenses		268.9		331.4						
Pre-tax profits in the U.S.		1,617.2		2,060.3						
Biogen's share of pre-tax profits	\$	598.8	\$	768.0						

For the three and six months ended June 30, 2020, compared to the same periods in 2019, the decreases in U.S. product revenues, net were primarily due to decreased sales volume of RITUXAN in the U.S. of 28.7% and 19.4%, respectively, due to the onset of biosimilars competition and the adverse impacts that we believe were due to the COVID-19 pandemic, as hospitals prioritize the treatment of COVID-19 patients and/or patients decide to delay treatment.

For the three and six months ended June 30, 2020, compared to the same periods in 2019, the increases in U.S. product revenues, net also reflects increases in GAZYVA sales volume of 20.9% and 36.8%, respectively.

For the three and six months ended June 30, 2020, compared to the same periods in 2019, the decreases in collaboration costs and expenses were primarily due to lower cost of sales on RITUXAN.

We are aware of anti-CD20 molecules, including biosimilar products, in development that if successfully developed and approved, could compete with RITUXAN and GAZYVA in the oncology market. The introduction of a biosimilar product can result in a significant reduction in net sales for the relevant product, as other manufacturers typically offer their versions at lower prices. In November 2019 and January 2020 biosimilar products referencing RITUXAN were launched in the U.S. and this could adversely affect the pre-tax profits of our collaboration arrangements with Genentech, which could, in turn, adversely affect in a significant manner our co-promotion profits in the U.S. in future years.

Other Revenues from Anti-CD20 Therapeutic Programs

Other revenues from anti-CD20 therapeutic programs consist of royalty revenues on sales of OCREVUS and our share of pre-tax co-promotion profits from RITUXAN in Canada.

For the three and six months ended June 30, 2020, compared to the same periods in 2019, the increases in other revenues from anti-CD20 therapeutic programs were primarily due to sales growth of OCREVUS. Royalty revenues recognized on sales of OCREVUS for the three and six months ended June 30, 2020, totaled \$208.2 million and \$370.5 million, respectively, compared to \$182.7 million and \$294.3 million, respectively, in the prior year comparative periods.

OCREVUS royalty revenues are based on our estimates from third party and market research data of OCREVUS sales occurring during the corresponding period. Differences between actual and estimated royalty revenues will be adjusted for in the period in which they become known, which is expected to be the following quarter.

For additional information on our collaboration arrangements with Genentech, including information regarding the pre-tax profitsharing formula and its impact on future revenues from anti-CD20 therapeutic programs, please read *Note 18, Collaborative and Other Relationships*, to our consolidated financial statements included in our 2019 Form 10-K.

Other Revenues

Other revenues are summarized as follows:

	For the Three Months Ended June 30,						For the Six Months Ended June 30,						
(In millions, except percentages)		20)20		20)19		20	020		20	019	
Revenues from collaborative and other relationships	\$	5.0	1.2%	\$	52.1	32.6%	\$	8.9	1.7%	\$	76.5	16.9%	
Other royalty and corporate revenues		402.6	98.8		107.9	67.4		508.0	98.3		375.9	83.1	
Total other revenues	\$	407.6	100.0%	\$	160.0	100.0%	\$	516.9	100.0%	\$	452.4	100.0%	

56

Revenues from Collaborative and Other Relationships

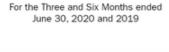
Revenues from collaborative and other relationships primarily include revenues from our technical development services and manufacturing agreements with Samsung Bioepis and royalty revenues on biosimilar products from Samsung Bioepis.

Following the divestiture of our Hillerød, Denmark manufacturing operations in August 2019,

FUJIFILM Corporation (FUJIFILM) assumed responsibility for the manufacture of clinical and commercial quantities of bulk drug substance of biosimilar products for Samsung Bioepis. We no longer recognize revenues for the manufacturing completed after the manufacturing facility divestiture date under our technical development services and manufacturing agreements with Samsung Bioepis. For additional information on our collaborative and other relationships, including revenues recognized under our technical development services and manufacturing agreements with Samsung Bioepis, please read *Note 17, Collaborative and Other Relationships*, to our condensed consolidated financial statements included in this report.

For additional information on the divestiture of our Hillerød, Denmark manufacturing operations, please read *Note 3, Divestitures,* to our condensed consolidated financial statements included in this report.

Other Royalty and Corporate Revenues





We receive royalties from net sales on products related to patents that we have out-licensed and we record other corporate revenues primarily from amounts earned under contract manufacturing agreements.

During the third quarter of 2019 we amended our agreement with a contract manufacturing customer, pursuant to which we licensed certain of our manufacturing-related intellectual property to the customer. In the second quarter of 2020 the customer received regulatory approval for its product that is being manufactured using certain of our manufacturing-related intellectual property. As a result, we are entitled to \$500.0 million in a series of three payments. The first payment became due upon regulatory approval of such product and was received during the second quarter of 2020. Subsequent payments are due on the first and second anniversaries of the regulatory approval.

Other corporate revenues for the three and six months ended June 30, 2020, reflect \$329.4 million related to the delivery of the license for certain of our manufacturing-related intellectual property under the amended agreement discussed above. We have allocated the remaining \$170.6 million of the \$500.0 million transaction price to the performance of manufacturing product supply services for the customer, which we expect to perform through 2026. The value allocated to the manufacturing services was based on expected demand for supply and the fair value of comparable manufacturing and development services.

For the three and six months ended June 30, 2020, compared to the same periods in 2019, the increases in other royalty and corporate revenues were due to higher contract manufacturing revenues, primarily resulting from \$329.4 million in revenues related to the delivery of the license for certain of our manufacturing-related intellectual property to a contract manufacturing customer discussed above. The increase was partially offset by revenues recognized in 2019 under the manufacturing and supply agreement with Bioverativ Inc. (Bioverativ) entered into in connection with the spin-off of our hemophilia business as well as revenues recognized in 2019 under our technical development services and manufacturing agreements with Samsung Bioepis prior to the divestiture of our Hillerød, Denmark manufacturing facility operations.

Reserves for Discounts and Allowances

Revenues from product sales are recorded net of reserves established for applicable discounts and allowances, including those associated with the implementation of pricing actions in certain international markets where we operate.

These reserves are based on estimates of the amounts earned or to be claimed on the related sales and are classified as reductions of accounts receivable (if the amount is payable to our customer) or a liability (if the amount is payable to a party other than our customer). These estimates reflect our historical experience, current contractual and statutory requirements, specific known market events and trends, industry data and forecasted customer buying and payment patterns. Actual amounts may ultimately differ from our estimates. If actual results vary, we adjust these estimates, which could have an effect on earnings in the period of adjustment.

Reserves for discounts, contractual adjustments and returns that reduced gross product revenues are summarized as follows:



For the three and six months ended June 30, 2020, reserves for discounts and allowances as a percentage of gross product revenues were 26.0% and 25.8%, respectively, compared to 23.1% in both prior year comparative periods.

The severity and duration of unemployment in the U.S. resulting from the effects of the COVID-19 pandemic may result in higher reserves for discounts and allowances in the second half of the year due to higher expected utilization of Medicaid.

Discounts

Discounts include trade term discounts and wholesaler incentives.

For the three and six months ended June 30, 2020, compared to the same periods in 2019, the increase in discounts were primarily driven by an increase in sales.

Contractual Adjustments

Contractual adjustments primarily relate to Medicaid and managed care rebates, co-payment assistance, Veterans Administration, Public Health Service discounts, specialty pharmacy program fees and other government rebates or applicable allowances.

For the three and six months ended June 30, 2020, compared to the same periods in 2019, the increases in contractual adjustments were primarily due to higher managed care rebates and governmental rebates in the U.S. as well as higher governmental rebates and allowances in the rest of world, due in part to increases in SPINRAZA sales volumes worldwide.

Returns

Product return reserves are established for returns made by wholesalers. In accordance with contractual terms, wholesalers are permitted to return product for reasons such as damaged or expired product. The majority of wholesaler returns are due to product expiration. Provisions for product returns are recognized in the period the related revenues are recognized, resulting in a reduction to product sales.

For the three and six months ended June 30, 2020, compared to the same periods in 2019, return reserves were relatively consistent.

For additional information on our revenue reserves, please read *Note 4, Revenues,* to our condensed consolidated financial statements included in this report.

Cost and Expenses

A summary of total cost and expenses is as follows:

	 Fo		Three Montl led June 30,	hs	For the Six Months Ended June 30,					
(In millions, except percentages)	2020	2019		Change %	2020			2019	Change %	
Cost of sales, excluding amortization and impairment of acquired intangible assets	\$ 411.1	\$	476.3	(13.7)%	\$	865.5	\$	1,078.3	(19.7)%	
Research and development	647.6		484.8	33.6		1,123.9		1,048.5	7.2	
Selling, general and administrative	555.1		587.6	(5.5)		1,125.2		1,155.3	(2.6)	
Amortization and impairment of acquired intangible assets	61.5		70.1	(12.3)		133.0		138.3	(3.8)	
Collaboration profit (loss) sharing	21.8		63.5	(65.7)		93.5		121.6	(23.1)	
Loss on divestiture of Hillerød, Denmark manufacturing operations	—		(2.3)	**		—		113.2	**	
(Gain) loss on fair value remeasurement of contingent consideration	10.0		(20.0)	(150.0)		5.5		(8.5)	(164.7)	
Restructuring charges	—		0.8	(100.0)		—		1.2	(100.0)	
Acquired in-process research and development	—		_	**		75.0			**	
Total cost and expenses	\$ 1,707.1	\$	1,660.8	2.8 %	\$	3,421.6	\$	3,647.9	(6.2)%	
								** Percentag	e not meaningful.	

Cost of Sales, Excluding Amortization and Impairment of Acquired Intangible Assets



For the Three and Six Months ended June 30, 2020 and 2019

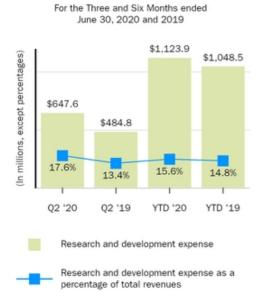
Product Cost of Sales

For the three months ended June 30, 2020, compared to the same period in 2019, the decrease in product cost of sales was primarily due to lower cost of sales from contract manufacturing agreements, primarily resulting from FUJIFILM assuming responsibility for the manufacture of clinical and commercial quantities of bulk drug substance of biosimilar products for Samsung Bioepis. We no longer recognize revenues for the manufacturing completed after the Hillerød, Denmark manufacturing facility divestiture date under our technical development services and manufacturing agreements with Samsung Bioepis. For the six months ended June 30, 2020, compared to the same period in 2019, the decrease in product cost of sales was primarily due to lower cost of sales from contract manufacturing agreements, primarily resulting from the sale of hemophilia inventory, with a cost basis of \$173.5 million, to Bioverativ in the first quarter of 2019 and FUJIFILM assuming responsibility for the manufacture of clinical and commercial quantities of bulk drug substance of biosimilar products for Samsung Bioepis.

Royalty Cost of Sales

For the three months ended June 30, 2020, compared to the same period in 2019, the decrease in royalty cost of sales was primarily due to lower royalties payable on lower sales of TYSABRI. For the six months ended June 30, 2020, compared to the same period in 2019, the increase in royalty cost of sales was primarily due to higher royalties payable on higher sales of SPINRAZA.

Research and Development



For the Three and Six Months ended June 30, 2020 and 2019



We support our drug discovery and development efforts through the commitment of significant resources to discovery, research and development programs and business development opportunities.

A significant amount of our research and development costs consist of indirect costs incurred in support of overall research and development activities and non-specific programs, including activities that benefit multiple programs, such as

management costs, as well as depreciation, information technology and facility-based expenses. These costs are considered other research and development costs in the table above and are not allocated to a specific program or stage.

Research and development expense incurred in support of our marketed products includes costs associated with product lifecycle management activities including, if applicable, costs associated with the development of new indications for existing products. Late stage programs are programs in Phase 3 development or in registration stage. Early stage programs are programs in Phase 1 or Phase 2 development. Research and discovery represents costs incurred to support our discovery research and translational science efforts. Costs are reflected in the development stage based upon the program status when incurred. Therefore, the same program could be reflected in different development stages in the same year. For several of our programs, the research and development activities are part of our collaborative and other relationships. Our costs reflect our share of the total costs incurred.

For the three and six months ended June 30, 2020, compared to the same periods in 2019, the increases in research and development expense were primarily due to \$208.0 million in charges recognized upon the closing of our collaboration with Sangamo in the second quarter of 2020.

While we are currently continuing the clinical trials we have underway in sites across the globe, COVID-19 precautions have impacted the timeline for some of our clinical trials and these precautions may, directly or indirectly, have a further impact on timing in the future. For example, our Phase 3 study of BIIB093 for large hemispheric infarction has been delayed as this study involves administration of BIIB093 in an acute hospital setting. We have also paused the initiation of new clinical trials for compounds that are known to be immunosuppressants.

We intend to continue committing significant resources to targeted research and development opportunities where there is a significant unmet need and where a drug candidate has the potential to be highly differentiated.

Milestone and Upfront Expenses

For the three and six months ended June 30, 2020, compared to the same periods in 2019, the increases in milestone and upfront expenses were primarily due to a \$208.0 million charge to research and development expense related to our collaboration and license agreement with Sangamo in the second quarter of 2020.

For additional information on our collaboration arrangement with Sangamo, please read *Note 17*,

Collaborative and Other Relationships, to our condensed consolidated financial statements included in this report.

Early Stage Programs

For the three and six months ended June 30, 2020, compared to the same periods in 2019, the decreases in spending related to our early stage programs were primarily due to the discontinuation of gosuranemab (BIIB092) in progressive supraneuclear palsy and the advancement of toferson (BIIB067) in ALS into late stage. The decreases were partially offset by increases in spending in the development of BIIB112 (RPGR gene therapy) in X-linked retinitis pigmentosa.

Late Stage Programs

For the three and six months ended June 30, 2020, compared to the same periods in 2019, the decreases in spending associated with our late stage programs were primarily due to:

- a decrease in spending related to the discontinuation of the global Phase 3 trials of aducanumab, net of reimbursement from our collaboration partner Eisai in the first quarter of 2019;
- a decrease in spending related to the discontinuation of the global Phase 3 trials, MISSION AD1 and MISSION AD2, of elenbecestat (development code: E2609) in patients with early AD in the third quarter of 2019; and
- a decrease in spending related to VUMERITY, which was approved by the FDA in the fourth quarter of 2019.


These decreases were partially offset by an increase in spending due to the advancement of toferson in ALS into late stage, an increase in spending related to BAN2401 in early AD, an increase in spending related to our EMBARK redosing study for aducanumab and an increase in spending in the development of BIIB111 (timrepigene emparvovec) in choroideremia.

In the first quarter of 2019, as a result of the decision to discontinue the Phase 3 EMERGE and ENGAGE trials following a futility analysis, we accrued approximately \$45.0 million related to the termination of various clinical trials and research and development contracts net of the expected 45% Eisai reimbursement of development costs incurred by the collaboration for the advancement of aducanumab. In July 2020 we and our collaboration partner Eisai announced that we completed the submission of a BLA to the FDA for the approval of aducanumab.

In March 2019 Eisai initiated a global Phase 3 trial for the development of BAN2401 in early AD. Under our collaboration arrangement, Eisai serves as the global operational and regulatory lead for BAN2401 and all costs, including research, development, sales and marketing expenses, are shared equally between us and Eisai.

For additional information on our collaboration arrangements with Eisai, please read *Note 17, Collaborative and Other Relationships*, to our condensed consolidated financial statements included in this report.

Selling, General and Administrative





For the three and six months ended June 30, 2020, compared to the same periods in 2019, selling, general and administrative expense decreased 5.5% and 2.6%, respectively, primarily due to the timing of spend.

Selling, general and administrative expense for the three and six months ended June 30, 2020, included expenses of approximately \$14.0 million and \$27.0 million, respectively, related to the COVID-19 pandemic. Due to the COVID-19 pandemic, we may experience variability in selling, general and administrative expense between quarters within the year.

Amortization and Impairment of Acquired Intangible Assets

For the Three and Six Months ended June 30, 2020 and 2019



Our amortization expense is based on the economic consumption and impairment of intangible assets. Our most significant intangible assets are related to our TYSABRI, AVONEX, SPINRAZA, VUMERITY and TECFIDERA (rest of world) products and other programs acquired through business combinations.

Amortization and impairment of acquired intangible assets for the three and six months ended June 30, 2020, compared to the same periods in 2019, decreased primarily due to a lower rate of amortization for acquired intangible assets, primarily related to TYSABRI. We had no impairment charges for the three and six months ended June 30, 2020 and 2019.

We monitor events and expectations regarding product performance. If new information indicates that the assumptions underlying our most recent analysis are substantially different than those utilized in our current estimates, our analysis would be updated and may result in a significant change in the anticipated lifetime revenues of the relevant products. The occurrence of an adverse event could substantially increase the amount of amortization expense related to our acquired intangible assets as compared to previous periods or our current expectations, which may result in a significant negative impact on our future results of operations.

IPR&D related to Business Combinations

62

In-process research and development (IPR&D) represents the fair value assigned to research and development assets that we acquired as part of a business combination and had not yet reached technological feasibility at the date of acquisition. We review amounts capitalized as acquired IPR&D for

impairment annually, as of October 31, and whenever events or changes in circumstances indicate to us that the carrying value of the assets might not be recoverable.

Overall, the value of our acquired IPR&D assets is dependent upon several variables, including estimates of future revenues and the effects of competition, our ability to secure sufficient pricing in a competitive market, our ability to confirm safety and efficacy based on data from clinical trials and regulatory feedback, the level of anticipated development costs and the probability and timing of successfully advancing a particular research program from one clinical trial phase to the next. We are continually reevaluating our estimates concerning these and other variables, including our life cycle management strategies, research and development priorities and development risk, changes in program and portfolio economics and related impact of foreign currency exchange rates and economic trends and evaluating industry and company data regarding the productivity of clinical research and the development process. Changes in our estimates and prioritization of these programs may result in a significant change to our valuation of our IPR&D assets.

Vixotrigine

In the periods since we acquired vixotrigine (BIIB074), there have been numerous delays in the initiation of Phase 3 studies for the potential treatment of trigeminal neuralgia (TGN) as we engaged with the FDA regarding the design of the Phase 3 studies and awaited data and insights from mid-stage clinical trials of vixotrigine in other indications that have since been completed. The fair value of the TGN asset is not significantly in excess of carrying value. As of June 30, 2020, the carrying value associated with our vixotrigine IPR&D assets was \$160.2 million.

For additional information on the amortization and impairment of our acquired intangible assets, please read *Note 6, Intangible Assets and Goodwill,* to our condensed consolidated financial statements included in this report.

Collaboration Profit (Loss) Sharing

For the Three and Six Months ended June 30, 2020



Collaboration profit (loss) sharing primarily includes Samsung Bioepis' 50% share of the profit or loss related to our biosimilars commercial agreement with Samsung Bioepis.

For the three and six months ended June 30, 2020, we recognized net profit-sharing expense of \$55.4 million and \$127.2 million, respectively, to reflect Samsung Bioepis' 50% sharing of the net collaboration profits compared to \$63.4 million and \$121.5 million, respectively, in the prior year comparative periods.

For the three and six months ended June 30, 2020, we also recognized net profit-sharing income of \$33.8 million to reflect Eisai's 45% share of the \$75.0 million milestone expense related to the completed submission of the BLA to the FDA for approval of aducanumab.

For additional information on our collaboration arrangements with Samsung Bioepis and Eisai, please read *Note 17, Collaborative and Other Relationships,* to our condensed consolidated financial statements included in this report.

Loss on Divestiture of Hillerød, Denmark Manufacturing Operations

For the Three and Six Months ended June 30, 2020 and 2019



Divestiture of Hillerød, Denmark Manufacturing Operations

In March 2019 we entered into a share purchase agreement with FUJIFILM to sell all of the outstanding shares of our subsidiary that owned our biologics manufacturing operations in Hillerød, Denmark. The transaction closed in August 2019.

For the six months ended June 30, 2019, we recorded a loss of approximately \$174.5 million in our condensed consolidated statements of income. This estimated loss included a pre-tax loss of \$113.2 million, which reflected a \$2.3 million decrease to our original estimate as of March 31, 2019, reflecting our estimated fair value of the assets and liabilities held for sale as of June 30, 2019. adjusted for our expected costs to sell our Hillerød. Denmark manufacturing operations of approximately \$10.0 million and included our initial estimate of the fair value of an adverse commitment of approximately \$120.0 million associated with the guarantee of future minimum batch production at the Hillerød facility. The value of this adverse commitment was determined using a probability-weighted estimate of future manufacturing activity. In addition, we recorded a tax expense of \$61.3 million related to the planned transaction during the six months ended June 30, 2019.

Our estimate of the fair value of the adverse commitment is a Level 3 measurement and is based on forecasted batch production at the Hillerød facility.

For additional information on the divestiture of our Hillerød, Denmark manufacturing operations, please read *Note 3*, *Divestitures*, to our condensed consolidated financial statements included in this report.

64

(Gain) Loss on Fair Value Remeasurement of Contingent Consideration



Consideration payable for certain of our business combinations includes future payments that are contingent upon the occurrence of a particular event or events. We record an obligation for such contingent consideration payments at fair value on the acquisition date. We then revalue our contingent consideration obligations each reporting period. Changes in the fair value of our contingent consideration obligations, other than changes due to payments, are recognized as a (gain) loss on fair value remeasurement of contingent consideration in our consolidated statements of income.

For the three and six months ended June 30, 2020, compared to the same periods in 2019, changes in the fair value of our contingent consideration obligations were primarily due to changes in the interest rates, changes in the probability and the expected timing of the achievement of certain remaining developmental milestones and the passage of time.

Acquired In-Process Research and Development



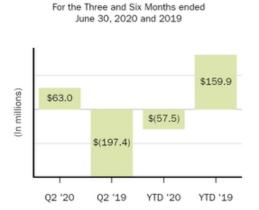


BIIB118 Acquisition

In March 2020 we acquired BIIB118 for the potential treatment of patients with behavioral and neurological symptoms across various psychiatric and neurological diseases from Pfizer. In connection with this acquisition, we made an upfront payment of \$75.0 million to Pfizer, which was accounted for as an asset acquisition and recorded as acquired IPR&D in our condensed consolidated statements of income as BIIB118 has not yet reached technological feasibility.

For additional information on our acquisition of BIIB118, please read *Note 2, Acquisitions,* to our condensed consolidated financial statements included in this report.

Other Income (Expense), Net



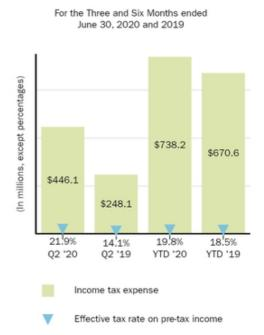
For the three months ended June 30, 2020, compared to the same period in 2019, the change in other income (expense), net primarily reflects net

gains of approximately \$106.8 million recognized on our investments related to our holdings in equity and debt securities, compared to net losses totaling \$173.4 million in the prior year comparative period. The net gains recognized during the three months ended June 30, 2020, primarily reflect an increase in the fair value of lonis common stock of approximately \$67.2 million and an increase in the fair value of Sangamo common stock of approximately \$40.9 million.

For the six months ended June 30, 2020, compared to the same period in 2019, the change in other income (expense), net was primarily due to approximately \$203.0 million of net gains recognized on our investments related to our holdings in equity and debt securities during the six months ended June 30, 2019.

We expect interest expense will continue to increase as a result of the issuance of our 2020 Senior Notes. For additional information related to our 2020 Senior Notes, please read *Note 11, Indebtedness,* to our condensed consolidated financial statements included in this report.

Income Tax Provision



Our effective tax rate fluctuates from year to year due to the global nature of our operations. The factors that most significantly impact our effective tax rate include changes in tax laws, variability in the allocation of our taxable earnings among multiple jurisdictions, the amount and characterization of our

research and development expenses, the levels of certain deductions and credits, acquisitions and licensing transactions.

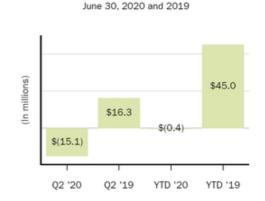
For the three months ended June 30, 2020, compared to the same period in 2019, the increase in our effective tax rate was primarily due to an internal reorganization of certain intellectual property rights related to the intercompany sale of the intellectual property in 2019 and the \$56.0 million income tax expense related to the establishment of a valuation allowance against certain deferred tax assets, the realization of which is dependent on future sales of TECFIDERA in the U.S. For additional information, please read *Note 15, Income Taxes,* to our condensed consolidated financial statements included in this report.

For the six months ended June 30, 2020, compared to the same period in 2019, the increase in our effective tax rate was primarily due to the impacts of the valuation allowance described above and the internal reorganization of certain intellectual property rights, partially offset by the \$61.3 million tax expense recognized in 2019 related to the planned divestiture of our Hillerød, Denmark manufacturing operations. Although we recognized a loss on the divestiture of our Hillerød, Denmark manufacturing operations, the divestiture required us to write off certain deferred tax assets and resulted in a taxable gain in certain jurisdictions. For additional information on the divestiture of our Hillerød, Denmark manufacturing operations, please read *Note 3, Divestitures*, to our condensed consolidated financial statements included in this report.

For additional information, please read *Note 19, Litigation,* to our condensed consolidated financial statements included in this report.

For additional information on our uncertain tax positions and income tax rate reconciliation for the three and six months ended June 30, 2020 and 2019, please read *Note 15, Income Taxes,* to our condensed consolidated financial statements included in this report.

Equity in (Income) Loss of Investee, Net of Tax



For the Three and Six Months ended

In February 2012 we entered into a joint venture agreement with Samsung BioLogics establishing an entity, Samsung Bioepis, to develop, manufacture and market biosimilar products.

In June 2018 we exercised our option under our joint venture agreement to increase our ownership percentage in Samsung Bioepis from approximately 5% to approximately 49.9%. The share purchase transaction was completed in November 2018 and, upon closing, we paid 759.5 billion South Korean won (\$676.6 million) to Samsung BioLogics. As of June 30, 2020, our ownership percentage remained at approximately 49.9%.

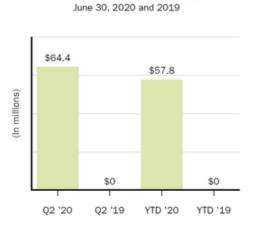
We recognize our share of the results of operations related to our investment in Samsung Bioepis under the equity method of accounting one quarter in arrears when the results of the entity become available, which is reflected as equity in (income) loss of investee, net of tax in our condensed consolidated statements of income. During 2015, as our share of losses exceeded the carrying value of our investment, we suspended recognizing additional losses. In the first quarter of 2019 we restarted recognizing our share of Samsung Bioepis' (income) losses, and we began recognizing amortization on certain basis differences resulting from our November 2018 investment.

Our joint venture partner, Samsung BioLogics, is currently subject to an ongoing criminal investigation that we continue to monitor. While this investigation could impact the operations of Samsung Bioepis and its business, we have assessed the value of our investment in Samsung Bioepis and continue to believe that the fair value of the investment is in excess of its net book value.

For the three and six months ended June 30, 2020, we recognized net income on our investment of \$15.1 million and \$0.4 million, respectively. This reflects our share of income and amortization of basis differences.

For additional information on our collaboration arrangements with Samsung Bioepis, please read *Note 17, Collaborative and Other Relationships*, to our condensed consolidated financial statements included in this report.

Noncontrolling Interest



For the Three and Six Months ended

For the three and six months ended June 30, 2020, the change in net income (loss) attributable to noncontrolling interests, net of tax was primarily due to the accrual of the \$75.0 million milestone payment related to the completed submission of the BLA to the FDA for approval of aducanumab.

For additional information, please read *Note 18, Investments in Variable Interest Entities,* to our condensed consolidated financial statements included in this report.

Financial Condition, Liquidity and Capital Resources

Our financial condition is summarized as follows:

(In millions, except percentages)	As of June 30, 2020	De	As of cember 31, 2019	Change %	
Financial assets:					
Cash and cash equivalents	\$ 2,384.9	\$	2,913.7	(18.1)%	
Marketable securities — current	1,942.7		1,562.2	24.4	
Marketable securities — non-current	922.8		1,408.1	(34.5)	
Total cash, cash equivalents and marketable securities	\$ 5,250.4	\$	5,884.0	(10.8)%	
Borrowings:					
Current portion of notes payable	\$ _	\$	1,495.8	(100.0)%	
Notes payable	7,423.8		4,459.0	66.5	
Total borrowings	\$ 7,423.8	\$	5,954.8	24.7 %	
Working capital:					
Current assets	\$ 8,493.8	\$	8,381.8	1.3 %	
Current liabilities	(3,447.1)		(4,863.8)	(29.1)	
Total working capital	\$ 5,046.7	\$	3,518.0	43.5 %	

For the six months ended June 30, 2020, certain significant cash flows were as follows:

- \$3.4 billion in net cash flows provided by operating activities;
- \$3.0 billion in net proceeds received from the issuance of our 2020 Senior Notes;
- \$1.5 billion payment made for the redemption of our 2.90% Senior Notes due September 15, 2020, prior to their maturity;
- \$5.0 billion used for share repurchases;
- \$141.8 million used to purchase the Sangamo common stock;
- \$37.0 million payment to Samsung Bioepis in connection with the 2019 transaction;
- \$75.0 million payment related to our acquisition of BIIB118 from Pfizer; and
- \$254.7 million used for purchases of property, plant and equipment.

Overview

We have historically financed our operating and capital expenditures primarily through cash flows earned through our operations. On April 30, 2020, we issued our 2020 Senior Notes for an aggregate principal amount of \$3.0 billion. We expect our operating expenditures, particularly those related to research and development, clinical trials, commercialization of new products and international expansion to continue to grow. However, we expect to continue funding our current and planned operating requirements primarily through cash flows earned from our operations, as well as our existing cash resources and proceeds received from the issuance of our 2020 Senior Notes. We believe that our existing funds, when combined with cash generated from operations and our access to additional financing resources, if needed, are sufficient to satisfy our operating, working capital, strategic alliance, milestone payment, capital expenditure and debt service requirements for the foreseeable future. In addition, we may choose to opportunistically return cash to shareholders and pursue other business initiatives, including acquisition and licensing activities. We may, from time to time, also seek additional funding through a combination of new collaborative agreements, strategic alliances and additional equity and debt financings or from other sources should we identify a significant new opportunity.

For additional information on certain risks that could negatively impact our financial position or future results of operations, please read *Item 3. Quantitative and Qualitative Disclosures About Market Risk* and *Item 1A. Risk Factors* included in this report.

Cash, Cash Equivalents and Marketable Securities

Until required for another use in our business, we typically invest our cash reserves in bank deposits, certificates of deposit, commercial paper, corporate notes, U.S. and foreign government instruments, overnight reverse repurchase agreements and other interest-bearing marketable debt instruments in accordance with our investment policy. It is our policy to mitigate credit risk in our cash reserves and marketable securities by maintaining a welldiversified portfolio that limits the amount of exposure as to institution, maturity and investment type. In March 2020 there was a severe liquidity crisis in the capital markets, particularly with respect to securities with

maturities of less than one year, due to the COVID-19 pandemic. This issue impacted pricing of securities in our portfolio as we attempted to decrease our marketable securities level and increase cash, leading to approximately \$12.5 million in realized losses for the six months ended June 30, 2020. We believe that recent actions taken by the U.S. Federal Reserve to enhance liquidity have stabilized the capital markets for the time being.

As of June 30, 2020, we had cash, cash equivalents and marketable securities totaling approximately \$5.3 billion compared to approximately \$5.9 billion as of December 31, 2019. The net decrease in cash, cash equivalents and marketable securities at June 30, 2020, from December 31, 2019, was primarily due to cash used for share repurchases, the redemption of our 2.90% Senior Notes due September 15, 2020, the purchase of Sangamo common stock, net purchases of property, plant and equipment and upfront payments made to Samsung Bioepis and Pfizer, partially offset by cash flows from operations, net proceeds from the issuance of our 2020 Senior Notes and net proceeds from sales of marketable securities.

Investments and other assets in our condensed consolidated balance sheets as of June 30, 2020 and December 31, 2019, include the carrying value of our investment in Samsung Bioepis of \$557.5 million and \$580.2 million, respectively. As Samsung Bioepis is a privately-held entity, our ability to liquidate our investment in Samsung Bioepis may be limited and we may realize significantly less than the value of such investment. This investment is also subject to foreign currency exchange fluctuations. Investments and other assets, as of June 30, 2020 and December 31, 2019, also include the fair value of our investment in Ionis common stock of \$339.1 million and \$329.6 million, respectively. In connection with our collaboration and license agreement with Sangamo, we purchased approximately 24 million shares of Sangamo common stock in April 2020. As of June 30, 2020, the fair value of this investment was \$182.7 million.

For additional information on our acquisition of BIIB118 from Pfizer, please read *Note 2, Acquisitions,* to our condensed consolidated financial statements included in this report. For additional information on our collaboration arrangements with Samsung Bioepis and Sangamo, please read *Note 17, Collaborative and Other Relationships,* to our condensed consolidated financial statements included in this report.

Borrowings

In April 2020 we issued our 2020 Senior Notes for an aggregate principal amount of \$3.0 billion, consisting of the following:

- \$1.5 billion aggregate principal amount of 2.25% Senior Notes due May 1, 2030; and
- \$1.5 billion aggregate principal amount of 3.15% Senior Notes due May 1, 2050.

The following is a summary of our currently outstanding senior secured notes issued in 2015 (2015 Senior Notes):

- \$1.0 billion aggregate principal amount of 3.625% Senior Notes due September 15, 2022;
- \$1.75 billion aggregate principal amount of 4.05% Senior Notes due September 15, 2025; and
- \$1.75 billion aggregate principal amount of 5.20% Senior Notes due September 15, 2045.

The 2020 Senior Notes and the 2015 Senior Notes were issued at a discount, which are amortized as additional interest expense over the period from issuance through maturity.

In May 2020 we redeemed our 2.90% Senior Notes due September 15, 2020, with an aggregate principal amount of \$1.50 billion.

For a summary of the fair and carrying values of our outstanding borrowings as of June 30, 2020 and December 31, 2019, please read *Note 7, Fair Value Measurements*, to our condensed consolidated financial statements included in this report.

2020 Credit Facility

In January 2020 we entered into a \$1.0 billion, five-year senior unsecured revolving credit facility under which we are permitted to draw funds for working capital and general corporate purposes. The terms of the revolving credit facility include a financial covenant that requires us not to exceed a maximum consolidated leverage ratio. This revolving credit facility replaced the revolving credit facility that we entered into in August 2015. As of June 30, 2020, we had no outstanding borrowings and were in compliance with all covenants under this facility.

Working Capital

Working capital is defined as current assets less current liabilities. The change in working capital at June 30, 2020, from December 31, 2019, reflects an increase in total current assets of approximately \$112.0 million and a decrease in total current liabilities of approximately \$1,416.7 million.

The increase in total current assets was primarily driven by an increase in net cash, cash

equivalents and marketable securities, due to the issuance of our 2020 Senior Notes, partially offset by purchases of our common stock and the redemption of our 2.90% Senior Notes due September 15, 2020.

The net decrease in current liabilities was primarily due to the redemption of our 2.90% Senior Notes due September 15, 2020, which was classified within current liabilities, and a reduction in accrued expenses and other, which was primarily related to the \$100.0 million upfront payment made to Samsung Bioepis in connection with the 2019 transaction, which was accrued as of December 31, 2019.

Share Repurchase Programs

In December 2019 our Board of Directors authorized our December 2019 Share Repurchase Program, which is a program to repurchase up to \$5.0 billion of our common stock. Our December 2019 Share Repurchase Program does not have an expiration date. All shares repurchased under our

Cash Flows

The following table summarizes our cash flow activity:

December 2019 Share Repurchase Program will be retired. Under our December 2019 Share Repurchase Program, we repurchased and retired approximately 9.0 million and 12.2 million shares of our common stock at a cost of approximately \$2.8 billion and \$3.7 billion during the three and six months ended June 30, 2020, respectively. Approximately \$1.3 billion remained available under our December 2019 Share Repurchase Program as of June 30, 2020.

In March 2019 our Board of Directors authorized a program to repurchase up to \$5.0 billion of our common stock (March 2019 Share Repurchase Program), which was completed as of March 31, 2020. All shares repurchased under our March 2019 Share Repurchase Program were retired. Under our March 2019 Share Repurchase Program, we repurchased and retired approximately 4.1 million shares of our common stock at a cost of approximately \$1.3 billion during the six months ended June 30, 2020.

		For the Six Months Ended June 30,								
(In millions, except percentages)		2020	201	9	% Change					
Net cash flows provided by operating activities	\$	3,415.8	\$	3,423.5	(0.2)%					
Net cash flows provided by investing activities		(389.8)		128.0	(404.5)					
Net cash flows used in financing activities		(3,558.7)		(3,055.0)	16.5					

Operating Activities

Cash flows from operating activities represent the cash receipts and disbursements related to all of our activities other than investing and financing activities. We expect cash provided from operating activities will continue to be our primary source of funds to finance operating needs and capital expenditures for the foreseeable future.

Operating cash flow is derived by adjusting our net income for:

- non-cash operating items such as depreciation and amortization, impairment charges, unrealized gain (loss) on strategic investments, acquired IPR&D and share-based compensation;
- changes in operating assets and liabilities, which reflect timing differences between the receipt and payment of cash associated with transactions and when they are recognized in results of operations; and
- changes in the fair value of contingent payments associated with our acquisitions of businesses and payments related to collaborations.

For the six months ended June 30, 2020, compared to the same period in 2019, net cash flows provided by operating activities were consistent.

Investing Activities

For the six months ended June 30, 2020, compared to the same period in 2019, the decrease in net cash flows provided by investing activities was primarily due to higher net proceeds related to sales of marketable securities in 2019.

Financing Activities

For the six months ended June 30, 2020, compared to the same period in 2019, the increase in net cash flows used in financing activities was primarily due to the greater number of shares repurchased in 2020 as compared to the comparative period in 2019 and the redemption of our 2.90% Senior Notes due September 15, 2020, partially offset by the net proceeds received from the issuance of our 2020 Senior Notes.

Contractual Obligations and Off-Balance Sheet Arrangements

Contractual Obligations

Our contractual obligations primarily consist of our obligations under non-cancellable operating leases, long-term debt obligations and defined benefit and other purchase obligations, excluding amounts related to uncertain tax positions, funding commitments, contingent development, regulatory and commercial milestone payments, contingent payments and contingent consideration related to our business combinations, as described below.

There have been no material changes in our contractual obligations since December 31, 2019.

Contingent Payments

TYSABRI

In 2013 we acquired from Elan Pharma International Ltd. (Elan), an affiliate of Elan Corporation plc, full ownership of all remaining rights to TYSABRI that we did not already own or control. Under the acquisition agreement, we are obligated to make contingent payments to Elan of 18% on annual worldwide net sales up to \$2.0 billion and 25% on annual worldwide net sales that exceed \$2.0 billion. Royalty payments to Elan and other third parties are recognized as cost of sales in our condensed consolidated statements of income. Elan was acquired by Perrigo Company plc (Perrigo) in December 2013 and Perrigo subsequently sold its rights to these payments to a third-party effective January 2017.

SPINRAZA

In 2016 we exercised our option to develop and commercialize SPINRAZA from Ionis. Under our agreement with Ionis, we make royalty payments to Ionis on annual worldwide net sales of SPINRAZA using a tiered royalty rate between 11% and 15%, which are recognized as cost of sales in our condensed consolidated statements of income. For additional information on our collaboration arrangements with Ionis, please read *Note 18*, *Collaborative and Other Relationships*, to our consolidated financial statements included in our 2019 Form 10-K.

VUMERITY

In October 2019 the FDA approved VUMERITY for the treatment of RMS. Under our agreement with Alkermes Pharma Ireland Limited, a subsidiary of Alkermes plc (Alkermes), we make royalty payments to Alkermes on worldwide net commercial sales of VUMERITY using a royalty rate of 15%, which are recorded as cost of sales in our consolidated statements of income. Royalties payable on net commercial sales of VUMERITY are subject, under

certain circumstances, to tiered minimum annual payment requirements for a period of five years following FDA approval. For additional information on our collaboration arrangement with Alkermes, please read *Note 18, Collaborative and Other Relationships,* to our consolidated financial statements included in our 2019 Form 10-K.

Contingent Consideration related to Business Combinations

In connection with our acquisitions of Convergence Pharmaceuticals Ltd. and Biogen International Neuroscience GmbH, we agreed to make additional payments based upon the achievement of certain milestone events. We recognized the contingent consideration liabilities associated with these transactions at their fair value on the acquisition date and revalue these obligations each reporting period. We may pay up to approximately \$735.0 million in remaining milestones related to these acquisitions.

Contingent Development, Regulatory and Commercial Milestone Payments

Based on our development plans as of June 30, 2020, we could trigger potential future milestone payments to third parties of up to approximately \$7.9 billion, including approximately \$1.4 billion in development milestones, approximately \$1.3 billion in regulatory milestones and approximately \$5.2 billion in commercial milestones, as part of our various collaborations, including licensing and development programs. Payments under these agreements generally become due and payable upon achievement of certain development, regulatory or commercial milestones. Because the achievement of these milestones was not considered probable as of June 30, 2020, such contingencies have not been recorded in our financial statements. Amounts related to contingent milestone payments are not considered contractual obligations as they are contingent on the successful achievement of certain development, regulatory or commercial milestones.

Provided various development, regulatory or commercial milestones are achieved, we anticipate that we may pay approximately \$237.5 million of milestone payments for the remainder of 2020, including approximately \$100.0 million if aducanumab is launched in the U.S. In July 2020 we and our collaboration partner Eisai announced that we completed the submission of a BLA to the FDA for the approval of aducanumab. As of June 30, 2020, we recorded accrued expenses of approximately \$75.0 million related to this milestone payment as it was probable that the submission of the BLA would be completed and the milestone earned. This milestone payment is expected to be paid during the third quarter of 2020. For the three and six months ended June 30, 2020, we recognized net profit-sharing income of

\$33.8 million to reflect Eisai's 45% share of the \$75.0 million milestone expense.

For additional information on our collaboration arrangements with Eisai, please read *Note 17, Collaborative and Other Relationships*, to our condensed consolidated financial statements included in this report.

For additional information on our collaboration arrangement with Neurimmune, please read *Note 18, Investments in Variable Interest Entities,* to our condensed consolidated financial statements included in this report.

Other Funding Commitments

As of June 30, 2020, we have several ongoing clinical studies in various clinical trial stages. Our most significant clinical trial expenditures are to contract research organizations (CROs). The contracts with CROs are generally cancellable, with notice, at our option. We recorded accrued expenses of approximately \$9.1 million in our condensed consolidated balance sheet for expenditures incurred by CROs as of June 30, 2020. We have approximately \$567.1 million in cancellable future commitments based on existing CRO contracts as of June 30, 2020.

As part of the sale of our Hillerød, Denmark manufacturing operations to FUJIFILM, we provided FUJIFILM with certain minimum batch production commitment guarantees. There is a risk that the minimum contractual batch production commitments will not be met. Our estimate of the adverse commitment obligation is approximately \$74.0 million as of June 30, 2020. We developed this estimate using a probability-weighted estimate of future manufacturing activity and may adjust this estimate based upon changes in business conditions, which may result in the increase or reduction of this adverse commitment obligation in subsequent periods.

Tax Related Obligations

We exclude liabilities pertaining to uncertain tax positions from our summary of contractual obligations as we cannot make a reliable estimate of the period of cash settlement with the respective taxing authorities. As of June 30, 2020, we have approximately \$158.2 million of liabilities associated with uncertain tax positions.

As of June 30, 2020 and December 31, 2019, included in other long-term liabilities we have accrued approximately \$635.0 million and approximately \$697.0 million, respectively, under a onetime mandatory deemed repatriation tax on accumulated foreign subsidiaries' previously untaxed foreign earnings (the Transition Toll Tax). The decrease of approximately \$62.0 million between December 31, 2019 and June 30, 2020, is related to the amount that is expected to be paid within one year. The Transition Toll Tax will be paid in installments over an eight-year period, which started in 2018, and will not accrue interest.

Other Off-Balance Sheet Arrangements

We do not have any relationships with entities often referred to as structured finance or special purpose entities that were established for the purpose of facilitating off-balance sheet arrangements. As such, we are not exposed to any financing, liquidity, market or credit risk that could arise if we had engaged in such relationships. We consolidate variable interest entities if we are the primary beneficiary.

New Accounting Standards

For a discussion of new accounting standards please read Note 1, Summary of Significant Accounting Policies, to our condensed consolidated financial statements included in this report.

Critical Accounting Estimates

The preparation of our condensed consolidated financial statements, which have been prepared in accordance with accounting principles generally accepted in the U.S., requires us to make estimates, judgments and assumptions that may affect the reported amounts of assets, liabilities, equity, revenues and expenses and related disclosure of contingent assets and liabilities. On an ongoing basis we evaluate our estimates, judgments and methodologies. We base our estimates on historical experience and on various other assumptions that we believe are reasonable, the results of which form the basis for making judgments about the carrying values of assets, liabilities and equity and the amount of revenues and expenses. Actual results may differ from these estimates.

For a discussion of our critical accounting estimates, please read Part II, Item 7. Management's Discussion and Analysis of Financial Condition and Results of Operations in our 2019 Form 10-K. There have been no material changes to our critical accounting estimates since our 2019 Form 10-K.

Item 3. Quantitative and Qualitative Disclosures About Market Risk

We are subject to certain risks that may affect our results of operations, cash flows and fair values of assets and liabilities, including volatility in foreign currency exchange rates, interest rate movements and pricing pressures worldwide as well as changes in economic conditions in the markets in which we operate as a result of the COVID-19 pandemic. We manage the impact of foreign currency exchange rates

and interest rates through various financial instruments, including derivative instruments such as foreign currency forward contracts, interest rate lock contracts and interest rate swap contracts. We do not enter into financial instruments for trading or speculative purposes. The counterparties to these contracts are major financial institutions, and there is no significant concentration of exposure with any one counterparty.

Foreign Currency Exchange Risk

Our results of operations are subject to foreign currency exchange rate fluctuations due to the global nature of our operations, including the impact of the COVID-19 pandemic. As a result, our consolidated financial position, results of operations and cash flows can be affected by market fluctuations in foreign currency exchange rates, primarily with respect to the Euro, British pound sterling, Canadian dollar, Swiss franc, Japanese yen and South Korean won.

While the financial results of our global activities are reported in U.S. dollars, the functional currency for most of our foreign subsidiaries is their respective local currency. Fluctuations in the foreign currency exchange rates of the countries in which we do business will affect our operating results, often in ways that are difficult to predict. In particular, as the U.S. dollar strengthens versus other currencies, the value of the non-U.S. revenues will decline when reported in U.S. dollars. The impact to net income as a result of a strengthening U.S. dollar will be partially mitigated by the value of non-U.S. expenses, which will also decline when reported in U.S. dollars. As the U.S. dollar weakens versus other currencies, the value of the non-U.S. revenues and expenses will increase when reported in U.S. dollars.

We have established revenue and operating expense hedging and balance sheet risk management programs to protect against volatility of future foreign currency cash flows and changes in fair value caused by volatility in foreign currency exchange rates.

During the second quarter of 2018 the International Practices Task Force of the Center for Audit Quality categorized Argentina as a country with a projected three-year cumulative inflation rate greater than 100%, which indicated that Argentina's economy is highly inflationary. This categorization did not have a material impact on our results of operations or financial position as of June 30, 2020, and is not expected to have a material impact on our results of operations or financial position in the future.

Revenue and Operating Expense Hedging Program

Our foreign currency hedging program is designed to mitigate, over time, a portion of the impact resulting from volatility in exchange rate changes on revenues and operating expenses. We use foreign currency forward contracts to manage foreign currency risk, with the majority of our forward contracts used to hedge certain forecasted revenue and operating expense transactions denominated in foreign currencies in the next 18 months. We do not engage in currency speculation. For a more detailed disclosure of our revenue and operating expense hedging program, please read *Note 9, Derivative Instruments*, to our condensed consolidated financial statements included in this report.

Our ability to mitigate the impact of foreign currency exchange rate changes on revenues and net income diminishes as significant foreign currency exchange rate fluctuations are sustained over extended periods of time. In particular, devaluation or significant deterioration of foreign currency exchange rates are difficult to mitigate and likely to negatively impact earnings. The cash flows from these contracts are reported as operating activities in our condensed consolidated statements of cash flows.

Balance Sheet Risk Management Hedging Program

We also use forward contracts to mitigate the foreign currency exposure related to certain balance sheet items. The primary objective of our balance sheet risk management program is to mitigate the exposure of foreign currency denominated net monetary assets and liabilities of foreign affiliates. In these instances, we principally utilize currency forward contracts. We have not elected hedge accounting for the balance sheet related items. The cash flows from these contracts are reported as operating activities in our condensed consolidated statements of cash flows.

The following quantitative information includes the impact of currency movements on forward contracts used in our revenue, operating expense and balance sheet hedging programs. As of June 30, 2020 and December 31, 2019, a hypothetical adverse 10% movement in foreign currency exchange rates compared to the U.S. dollar across all maturities would result in a hypothetical decrease in the fair value of forward contracts of approximately \$375.5 million and \$265.0 million, respectively. The estimated fair value change was determined by measuring the impact of the hypothetical exchange rate movement on outstanding forward contracts. Our use of this methodology to quantify the market risk of such instruments is subject to assumptions and actual impact could be significantly different. The quantitative information about market risk is limited because it does not take into account all foreign currency operating transactions.

Net Investment Hedge Program

Our net investment hedging program is designed to mitigate currency fluctuations between the U.S.

dollar and the South Korean won as a result of our approximately 49.9% ownership percentage in Samsung Bioepis. We entered into foreign currency forward contracts to manage the foreign currency risk with our forward contracts used to hedge changes in the spot rate over the next four months. As of June 30, 2020 and December 31, 2019, a hypothetical adverse 10% movement would result in a hypothetical decrease in fair value of approximately \$41.7 million and \$43.0 million, respectively. The estimated fair value was determined by measuring the impact of the hypothetical spot rate movement on outstanding forward contracts.

Interest Rate Risk

Our investment portfolio includes cash equivalents and shortterm investments. The fair value of our marketable securities is subject to change as a result of potential changes in market interest rates, including changes resulting from the impact of the COVID-19 pandemic. The potential change in fair value for interest rate sensitive instruments has been assessed on a hypothetical 100 basis point adverse movement across all maturities. As of June 30, 2020 and December 31, 2019, we estimate that such hypothetical 100 basis point adverse movement would result in a hypothetical loss in fair value of approximately \$17.6 million and \$21.0 million, respectively, to our interest rate sensitive instruments. The fair values of our investments were determined using third-party pricing services or other market observable data.

To achieve a desired mix of fixed and floating interest rate debt, we entered into interest rate swap contracts during 2015 for certain of our fixed-rate debt. These derivative contracts effectively converted a fixed-rate interest coupon to a floating-rate LIBORbased coupon over the life of the respective note. As of December 31, 2019, a 100 basis-point adverse movement (increase in LIBOR) would increase annual interest expense by approximately \$6.8 million. In May 2020 we settled our interest rate swap contracts in conjunction with our early redemption of our 2.90% Senior Notes.

Pricing Pressure

Governments in certain international markets in which we operate have implemented measures, and may in the future implement new or additional measures, to reduce health care costs to limit the overall level of government expenditures. These measures vary by country and may include, among other things, patient access restrictions, suspensions on price increases, prospective and possible retroactive price reductions and other recoupments and increased mandatory discounts or rebates, recoveries of past price increases and greater importation of drugs from lower-cost countries. In addition, certain countries set prices by reference to the prices in other countries where our products are marketed. Thus, our inability to obtain and maintain adequate prices in a particular country may adversely affect our ability to secure acceptable prices in existing and potential new markets, which may limit market growth. The continued implementation of pricing actions throughout Europe may also lead to higher levels of parallel trade.

In the U.S., federal and state legislatures, health agencies and third-party payors continue to focus on containing the cost of health care. Legislative and regulatory proposals, enactments to reform health care insurance programs and increasing pressure from social sources could significantly influence the way our products are prescribed and purchased. It is possible that additional federal health care reform measures will be adopted in the future, which could result in increased pricing pressure and reduced reimbursement for our products and otherwise have an adverse impact on our consolidated financial position or results of operations. There is also significant economic pressure on state budgets that may result in states increasingly seeking to achieve budget savings through mechanisms that limit coverage or payment for our drugs. Managed care organizations are also continuing to seek price discounts and, in some cases, impose restrictions on the coverage of certain drugs.

Our products continue to face increasing competition in many markets from generic versions, prodrugs and biosimilars of existing products as well as products approved under abbreviated regulatory pathways. Such products are likely to be sold at substantially lower prices than branded products. Accordingly, the introduction of such products as well as other lower-priced competing products may significantly reduce both the price that we are able to charge for our products and the volume of products we sell, which will negatively impact our revenues. In addition, when a generic version of one of our products is commercialized, it may, in some cases, be automatically substituted for our product and reduce our revenues in a short period of time.

Credit Risk

We are subject to credit risk from our accounts receivable related to our product sales. The majority of our accounts receivable arise from product sales in the U.S. and Europe with concentrations of credit risk limited due to the wide variety of customers and markets using our products, as well as their dispersion across many different geographic areas. Our accounts receivable are primarily due from wholesale and other third-party distributors, public hospitals, pharmacies and other government entities. We monitor the financial performance and

creditworthiness of our customers so that we can properly assess and respond to changes in their credit profile. We operate in certain countries where weakness in economic conditions, including as a result of the COVID-19 pandemic, can result in extended collection periods. We continue to monitor these conditions, including the volatility associated with international economies and the relevant financial markets, and assess their possible impact on our business. Additionally, we could see an increase in the amount of time our trade receivables are paid by certain foreign countries that have been disproportionately impacted by the COVID-19 pandemic. To date, we have not experienced any significant losses with respect to the collection of our accounts receivable.

We believe that our allowance for doubtful accounts was adequate as of June 30, 2020 and December 31, 2019. However, if significant changes occur in the availability of government funding or the reimbursement practices of these or other governments, we may not be able to collect on amounts due to us from customers in such countries and our results of operations could be adversely affected.

Item 4. Controls and Procedures

Disclosure Controls and Procedures and Internal Control over Financial Reporting

Controls and Procedures

We have carried out an evaluation, under the supervision and with the participation of our management, including our principal executive officer and principal financial officer, of the effectiveness of the design and operation of our disclosure controls and procedures (as defined in Rules 13a-15(e) and 15d-15(e) under the Securities Exchange Act of 1934, as amended), as of June 30, 2020. Based upon that evaluation, our principal executive officer and principal financial officer concluded that, as of the end of the period covered by this report, our disclosure controls and procedures are effective in ensuring that (a) the information required to be disclosed by us in the reports that we file or submit under the Securities Exchange Act is recorded, processed, summarized and reported within the time periods specified in the U.S. Securities and Exchange Commission's rules and forms, and (b) such information is accumulated and communicated to our management, including our principal executive officer and principal financial officer, as appropriate to allow timely decisions regarding required disclosure. In designing and evaluating our disclosure controls and procedures, our management recognized that any controls and procedures, no matter how well designed and operated, can provide only reasonable assurance of achieving the desired control objectives, and our management necessarily was required to apply its judgment in evaluating the cost-benefit relationship of possible controls and procedures.

Changes in Internal Control over Financial Reporting

There were no changes in our internal control over financial reporting during the quarter ended June 30, 2020, that have materially affected, or are reasonably likely to materially affect, our internal control over financial reporting.

Part II — OTHER INFORMATION

Item 1. Legal Proceedings

For a discussion of legal proceedings as of June 30, 2020, please read *Note 19, Litigation*, to our condensed consolidated financial statements included in this report, which is incorporated into this item by reference.

Item 1A. Risk Factors

We are substantially dependent on revenues from our products.

Our revenues depend upon continued sales of our products, as well as the financial rights we have in our anti-CD20 therapeutic programs, and, unless we develop, acquire rights to and/or commercialize new products and technologies, we will be substantially dependent on sales from our products and our financial rights in our anti-CD20 therapeutic programs for many years. Additionally, a significant portion of our revenues are concentrated on sales of our products in increasingly competitive markets and in markets affected directly and indirectly by the COVID-19 pandemic. Any of the following negative developments relating to any of our products or any of our anti-CD20 therapeutic programs may adversely affect our revenues and results of operations or could cause a decline in our stock price:

- safety or efficacy issues;
- the introduction or greater acceptance of competing products, including generics, prodrugs, biosimilars and products approved under abbreviated regulatory pathways; for example, TECFIDERA may face generic competition in the U.S. in the near future;
- limitations and additional pressures on product pricing or price increases, including those resulting from governmental or regulatory requirements, increased competition, including from generic versions of our products, or changes in, or implementation of, reimbursement policies and practices of payors and other third parties;
- adverse legal, administrative, regulatory or legislative developments;
- our ability to maintain a positive reputation among patients, healthcare providers and others, which may be impacted by our pricing and reimbursement decisions; or
- the inability of patients to receive a diagnosis, receive prescriptions or administration of our products or a decision to prescribe and administer competitive therapies as a direct or indirect result of the COVID-19 pandemic.

SPINRAZA has been approved by, among others, the FDA, the European Commission and the Japanese Ministry of Health, Labor and Welfare, and is in the early stages of commercial launch in certain markets. In addition to risks associated with new product launches and the other factors described in these *Risk Factors*, our ability to successfully commercialize SPINRAZA may be adversely affected due to:

- the introduction of a new gene therapy product that was approved in the U.S. in May 2019 and in the E.U. in May 2020 for the treatment of SMA, and other products in development that, if successfully developed and approved, may compete with SPINRAZA in the SMA market, including potential oral products;
- the delay of SPINRAZA doses as hospitals prioritize the treatment of COVID-19 patients and/or patients decide to delay treatment as a result of the COVID-19 pandemic;
- the lack of readiness of healthcare providers within certain SMA markets to treat patients with SMA; or
- our limited marketing experience within certain SMA markets, which may impact our ability to develop additional relationships with the associated medical and scientific community.

If we are unable to obtain and maintain adequate protection for our data, intellectual property and other proprietary rights, our business may be harmed.

Our success depends in part on our ability to obtain and defend patent and other intellectual property rights that are important to the commercialization of our products and product candidates. The degree of patent protection afforded to our products and processes in the U.S. and in other important markets remains uncertain and depends, in part, upon decisions of the patent offices, courts, administrative bodies and lawmakers in these countries. We may fail to successfully obtain or preserve patent protection for the technologies incorporated into our products and processes, or the protection we obtain may not be of sufficient breadth and degree to protect our commercial

interests in all countries where we conduct business. Under the Hatch-Waxman Act, a manufacturer may file an Abbreviated New Drug Application, seeking approval of a generic copy of an approved innovator product, or a New Drug Application under Section 505(b)(2) of the Federal Food, Drug and Cosmetic Act, which may be for a new or improved version of the original innovator product. The manufacturers are allowed to rely on the safety and efficacy data of the innovator's product, may not need to conduct clinical trials, can market a competing version of a product after the expiration or loss of patent exclusivity or the expiration or loss of regulatory exclusivity and often charge significantly lower prices. Upon the expiration or loss of patent protection or the expiration or loss of regulatory exclusivity for a product, a major portion of revenues for that product may be reduced in a short period of time. When others exploit our inventions, the expected benefit from them are reduced. Furthermore, our products may be determined to infringe patents or other intellectual property rights held by third parties, which could result in financial, legal, business or reputational harm to us.

We also rely on regulatory exclusivity for protection of our products. Implementation and enforcement of regulatory exclusivity, which may consist of regulatory data protection and market protection, varies widely from country to country. Failure to qualify for regulatory exclusivity, or failure to obtain or maintain the extent or duration of such protections that we expect in each of the markets for our products due to challenges, changes or interpretations in the law or otherwise, could affect our revenues for our products or our decision on whether to market our products in a particular country or countries or could otherwise have an adverse impact on our results of operations.

Litigation, interferences, oppositions, *inter partes* reviews, administrative challenges or other similar types of proceedings are, have been and may in the future be necessary in some instances to determine the validity and scope of certain of our patents, regulatory exclusivities or other proprietary rights, and in other instances to determine the validity, scope or non-infringement of certain patent rights claimed by third parties to be pertinent to the manufacture, use or sale of our products. We also face challenges to our patent and regulatory protections covering our products by third parties, including manufacturers of generics and biosimilars that may choose to launch or attempt to launch their products before the expiration of our patent or regulatory exclusivity. Litigation, interference, oppositions, *inter partes* reviews, administrative challenges or other similar types of proceedings are unpredictable and are often protracted, expensive and distracting to management. Negative outcomes of such proceedings adversely affect the validity and scope of our patent or other proprietary rights. Settlements of Hatch-Waxman litigation typically result in reducing the period of patent protection, accelerating reduction in revenue from affected products. Adverse outcomes in intellectual property litigation also could hinder our ability to manufacture and market our products, require us to seek a license for the infringed product or technology or result in the assessment of significant monetary damages against us that may exceed amounts, if any, accrued in our financial statements. An adverse determination in a judicial or administrative proceeding or a failure to obtain necessary licenses could prevent us from manufacturing or selling our products. Furthermore, payments under any licenses that we are able to obtain would reduce our profits derived from the covered products and services. Any of these circumstances could result in financial, business or reputational harm to us or could cause a decline or volat

The ongoing COVID-19 pandemic may, directly or indirectly, adversely affect our business, results of operations and financial condition.

Our business could be materially adversely affected, directly or indirectly, by the widespread outbreak of contagious disease, including the ongoing COVID-19 pandemic, which has spread to many of the countries in which we, our customers, our suppliers and our collaboration partners do business. National, state and local governments in affected regions have implemented and may continue to implement safety precautions, including quarantines, border closures, increased border controls, travel restrictions, shelter in place orders and shutdowns, business closures, cancellations of public gatherings and other measures. Organizations and individuals are taking additional steps to avoid or reduce infection, including limiting travel and staying home from work. These measures are disrupting normal business operations both in and outside of affected areas and have had significant negative impacts on businesses and financial markets worldwide.

We continue to monitor our operations and applicable government recommendations, and we have made modifications to our normal operations because of the COVID-19 pandemic. In the U.S. and in most other key markets, our office-based employees began working from home in early March 2020, while ensuring essential staffing levels in our operations remained in place, including maintaining key personnel in our laboratories and manufacturing facilities, and many may continue to work remotely for an indefinite period of time. Remote working arrangements could impact employees' productivity and morale. Further, as our employees work from geographic areas across the globe, we have required, and will in the future require, investment of resources and close

monitoring of local regulations and requirements that may continually change due to the COVID-19 pandemic and we may experience unpredictability in our expenses, employee productivity and employee work culture.

Notwithstanding the protective measures we have taken to ensure the health and safety of our workers, the COVID-19 pandemic could affect the health and availability of our workforce as well as those of the third parties we rely on taking similar measures. If members of our management and other key personnel in critical functions across our organization are unable to perform their duties or have limited availability due to COVID-19, we may not be able to execute on our business strategy and/or our operations may be negatively impacted. We may also experience limitations in employee resources, including because of sickness of employees or their families or the desire of employees to avoid contact with individuals or large groups of people. In addition, we have experienced and will continue to experience disruptions to our business operations resulting from quarantines, self-isolations and other restrictions on the ability of our employees to perform their jobs.

Additionally, with so many of our employees now working remotely, the risk of cyber-attacks or other privacy or data security incidents may be heightened as a result of our moving increasingly towards a remote working environment. Remote working environments may be less secure and more susceptible to hacking attacks, including phishing and social engineering attempts that seek to exploit the COVID-19 pandemic. An extended period of remote working by our employees could also strain our technology resources and introduce operational risks, including heightened cybersecurity risk.

The COVID-19 pandemic has disrupted business operations. The extent and severity of the impact on our business and clinical trials will be determined largely by the extent of disruptions in the supply chains for our products and product candidates; disruptions in access by patients to our therapies; and delays in the conduct of current and future clinical trials. For example, our Phase 3 study of BIIB093 for large hemispheric infarction has been delayed as this study involves administration of BIIB093 in an acute hospital setting. We have also paused the initiation of new clinical trials for compounds that are known to be immunosuppressants. In addition, the impact of the COVID-19 pandemic on the operations of the FDA and other health authorities may delay potential approvals of our product candidates. We may also see lower new prescriptions or refills of existing prescriptions due to increased unemployment as a result of the COVID-19 pandemic.

While it is not possible at this time to estimate the entirety of the impact that the COVID-19 pandemic will have on our business, operations, employees, customers, suppliers or our collaboration partners, continued spread of COVID-19, measures taken by governments, actions taken to protect employees and the broad impact of the pandemic on all business activities may materially and adversely affect our business, results of operations and financial condition.

Our long-term success depends upon the successful development of new products and additional indications for existing products.

Our long-term viability and growth will depend upon the successful development of additional indications for our existing products as well as the successful development of new products and technologies from our research and development activities, our biosimilars joint venture with Samsung BioLogics or licenses or acquisitions from third parties.

Product development is very expensive and involves a high degree of uncertainty and risk. Only a small number of research and development programs result in the commercialization of a product. Furthermore, the development of novel approaches for the treatment of diseases, including development efforts in new modalities such as those based on the antisense oligonucleotide platform and gene therapy, may present additional challenges and risks, including obtaining regulatory approval from the FDA and other regulatory agencies that have limited experience with the development of such therapies. In addition, clinical trial data are subject to differing interpretations and, even if we view data as sufficient to support the safety, effectiveness and/or approval of an investigational therapy, regulatory authorities may disagree and may require additional data, may limit the scope of the approval or may deny approval altogether. Consequently, it may be difficult to predict the time and cost of product development of novel approaches for the treatment of diseases.

In addition, success in preclinical work or early stage clinical trials does not ensure that later stage or larger scale clinical trials will be successful. Clinical trials may indicate that our product candidates lack efficacy, have harmful side effects, result in unexpected adverse events or raise other concerns that may significantly reduce the likelihood of regulatory approval. This may result in terminated programs, significant restrictions on use and safety warnings in an approved label, adverse placement within the treatment paradigm or significant reduction in the commercial potential of the product candidate.

We may be required to delay the development of a product candidate or delay ongoing clinical trials as a direct or indirect result of the COVID-19 pandemic. For example, our Phase 3 study of BIIB093 for large hemispheric infarction has been delayed as this study involves administration of BIIB093 in an acute hospital setting. We have also paused the initiation of new clinical trials for compounds that are known to be immunosuppressants.

Even if we could successfully develop new products or indications, we may make a strategic decision to discontinue development of a product candidate or indication if, for example, we believe commercialization will be difficult relative to the standard of care or other opportunities in our pipeline.

If we fail to compete effectively, our business and market position would suffer.

The biopharmaceutical industry and the markets in which we operate are intensely competitive. We compete in the marketing and sale of our products, the development of new products and processes, the acquisition of rights to new products with commercial potential and the hiring and retention of personnel. We compete with biotechnology and pharmaceutical companies that have a greater number of products on the market and in the product pipeline, substantially greater financial, marketing, research and development and other resources and other technological or competitive advantages. One or more of our competitors may benefit from significantly greater sales and marketing capabilities, may develop products that are accepted more widely than ours or may receive patent protection that dominates, blocks or adversely affects our product development or business. In addition, as a result of the COVID-19 pandemic, we have suspended the vast majority of our in-person interactions by our customer-facing professionals in healthcare settings, which will limit our ability to market our products. Further, our ability to compete may be impacted by the inability of patients to receive a diagnosis, receive prescriptions or administration of our products or a decision to prescribe and administer competitive therapies as a direct or indirect result of the COVID-19 pandemic.

Our products continue to face increasing competition in many markets from the introduction of generics, prodrugs and biosimilars of existing products as well as products approved under abbreviated regulatory pathways. Such products are likely to be sold at substantially lower prices than branded products. Accordingly, the introduction of such products as well as other lower-priced competing products may significantly reduce both the price that we are able to charge for our products and the volume of products we sell, which will negatively impact our revenues. In addition, when a generic version of one of our products is commercialized, it may, in some cases, be automatically substituted for our product and reduce our revenues in a short period of time.

In the MS market, we face intense competition as the number of products and competitors continues to expand. Due to our significant reliance on sales of our MS products, including TECFIDERA, our business could be harmed if we are unable to successfully compete in the MS market. More specifically, our ability to compete, maintain and grow our share in the MS market may be adversely affected due to a number of factors, including:

- the introduction of more efficacious, safer, less expensive or more convenient alternatives to our MS products, including our own
 products and products of our collaborators;
- the introduction of generic versions of branded MS products, including our own products, biosimilars, follow-on products, prodrugs
 or products approved under abbreviated regulatory pathways, which would be significantly less costly than our products to bring to
 market and would be offered for sale at lower prices, and could result in a significant percentage of the sales of our products being
 lost to such generic versions of branded MS products, biosimilars, follow-on products, prodrugs or products approved under
 abbreviated regulatory pathways;
- the off-label use by physicians of therapies indicated for other conditions to treat MS patients;
- patient dynamics, including the size of the patient population and our ability to attract and maintain new and current patients to our therapies;
- damage to physician and patient confidence in any of our MS products, generic or biosimilars of our MS products or any other product from the same class as one of our products, or to our sales and reputation as a result of label changes or adverse experiences or events that may occur with patients treated with our MS products or generic or biosimilars of our MS products;
- inability to obtain appropriate pricing and reimbursement for our MS products compared to our competitors in key international markets; or
- our ability to obtain and maintain patent, data or market exclusivity for our MS products.

In the SMA market, we face competition from a new gene therapy product that was approved in the U.S. in May 2019 and in the E.U. in May 2020 for the treatment of SMA. Additionally, we are aware of other products in development that, if successfully developed and approved, may compete with SPINRAZA in the SMA market, including potential oral products. Future sales of SPINRAZA may be adversely affected by the commercialization of competing products. In addition, future sales of SPINRAZA may also be adversely affected by the delay of SPINRAZA doses as hospitals prioritize the treatment of COVID-19 patients and/or patients decide to delay treatment.

Our business may be adversely affected if we do not successfully execute or realize the anticipated benefits of our strategic and growth initiatives.

The successful execution of our strategic and growth initiatives may depend upon internal development projects, commercial initiatives, external opportunities, which may include the acquisition, partnering and in-licensing of products, technologies and companies or the entry into strategic alliances and collaborations, or the disposition of certain of our assets or operations.

While we believe we have a number of promising programs in our pipeline, failure or delay of internal development projects to advance or difficulties in executing on our commercial initiatives could impact our current and future growth, resulting in additional reliance on external development opportunities for growth.

Supporting the further development of our existing products and potential new products in our pipeline will require significant capital expenditures and management resources, including investments in research and development, sales and marketing, manufacturing capabilities and other areas of our business. We have in the past made, and may continue to make, significant operating and capital expenditures for potential new products in our pipeline prior to regulatory approval with no assurance that such investment will be recouped, which may adversely affect our financial condition, business and operations.

The availability of high quality, fairly valued external product development is limited and the opportunity for their acquisition is highly competitive. As such, we are not certain that we will be able to identify suitable candidates for acquisition or if we will be able to reach agreement. Furthermore, if we decide to dispose of certain of our assets or operations, we are not certain that we will be able to identify a suitable counterparty or if we will be able to reach agreement.

We may fail to initiate or complete transactions for many reasons and we may not be able to achieve the full strategic and financial benefits expected to result from transactions, or the benefits may be delayed or not occur at all. We may also face additional costs or liabilities in completed transactions that were not contemplated prior to completion.

Any failure in the execution of a transaction, in the integration of an acquired asset or business or in achieving expected synergies could result in slower growth, higher than expected costs, the recording of asset impairment charges and other actions which could adversely affect our business, financial condition and results of operations.

Successful preclinical work or early stage clinical trials does not ensure success in later stage trials, regulatory approval or commercial viability of a product.

Positive results in a clinical trial may not be replicated in subsequent or confirmatory trials. Additionally, success in preclinical work or early stage clinical trials does not ensure that later stage or larger scale clinical trials will be successful or that regulatory approval will be obtained. In addition, even if later stage clinical trials are successful, regulatory authorities may delay or decline approval of our product candidates. Regulatory authorities may disagree with our view of the data, require additional studies or disagree with our trial design or endpoints. Regulatory authorities may also fail to approve the facilities or processes used to manufacture a product candidate, our dosing or delivery methods or companion devices. Regulatory authorities may grant marketing approval that is more restricted than anticipated. These restrictions may include limiting indications to narrow patient populations and the imposition of safety monitoring, educational requirements and risk evaluation and mitigation strategies. The occurrence of any of these events could result in significant costs and expenses, have an adverse effect on our business, financial condition and results of operations and cause our stock price to decline or experience periods of volatility.

Even if we are able to successfully develop new products or indications, sales of new products or products with additional indications may not meet investor expectations. We may also make a strategic decision to discontinue development of a product candidate or indication if, for example, we believe commercialization will be difficult relative to the standard of care or other opportunities in our pipeline.

Clinical trials and the development of biopharmaceutical products is a lengthy and complex process. If we fail to adequately manage our clinical activities, our clinical trials or potential regulatory approvals may be delayed or denied.

Conducting clinical trials is a complex, time-consuming and expensive process. Our ability to complete clinical trials in a timely fashion depends on a number of key factors. These factors include protocol design, regulatory and institutional review board approval, patient enrollment rates and compliance with current Good Clinical Practices. If we or our third-party clinical trial providers or third-party CROs do not successfully carry out these clinical activities, our clinical trials or the potential regulatory approval of a product candidate may be delayed or be unsuccessful.

We have opened clinical trial sites and are enrolling patients in a number of countries where our experience is limited. In most cases, we use the services of third parties to carry out our clinical trial related activities and rely on such parties to accurately report their results. Our reliance on third parties for these activities may impact our ability to control the timing, conduct, expense and quality of our clinical trials. One CRO has responsibility for a substantial portion of our activities and reporting related to our clinical trials. If this CRO does not adequately perform, many of our trials may be affected. We may need to replace our CROs. Although we believe there are a number of other CROs we could engage to continue these activities, the replacement of an existing CRO may result in the delay of the affected trials or otherwise adversely affect our efforts to obtain regulatory approvals and commercialize our product candidates.

Our ability to continue our existing clinical trials or to initiate new clinical trials may be adversely affected, directly or indirectly, by the COVID-19 pandemic. For example, our Phase 3 study of BIIB093 for large hemispheric infarction has been delayed as this study involves administration of BIIB093 in an acute hospital setting. We have open clinical trial sites in countries that have had high incident rates of COVID-19 patients. Restrictions on travel and/or transport of clinical materials, as well as diversion of hospital staff and resources to COVID-19 infected patients, could disrupt trial operations as well as recruitment, possibly resulting in a slowdown in enrollment and/or deviations from or disruptions in key clinical trial activities, such as clinical trial site monitoring. These challenges may lead to difficulties in meeting protocol-specified procedures. In addition, we may need to make certain adjustments to the operation of clinical trials in an effort to minimize risks to trial data integrity during the COVID-19 pandemic. We have also paused the initiation of new trials for compounds that are known to be immunosuppressants.

Adverse safety events or restrictions on use and safety warnings for our products can negatively affect our business, product sales and stock price.

Adverse safety events involving our marketed products, generic or biosimilar versions of our marketed products or any other products from the same class as one of our products may have a negative impact on our business. Discovery of safety issues with our products could create product liability and could cause additional regulatory scrutiny and requirements for additional labeling or safety monitoring, withdrawal of products from the market and the imposition of fines or criminal penalties. Adverse safety events may also damage physician, patient and/or investor confidence in our products and our reputation. Any of these could result in liabilities, loss of revenues, material write-offs of inventory, material impairments of intangible assets, goodwill and fixed assets, material restructuring charges or other adverse impacts on our results of operations.

Regulatory authorities are making greater amounts of stand-alone safety information directly available to the public through periodic safety update reports, patient registries and other reporting requirements. The reporting of adverse safety events involving our products or products similar to ours and public rumors about such events may increase claims against us and may also cause our product sales or stock price to decline or experience periods of volatility.

Restrictions on use or significant safety warnings that may be required to be included in the label of our products, such as the risk of developing progressive multifocal leukoencephalopathy (PML) or liver injury in the label for certain of our products, may significantly reduce expected revenues for those products and require significant expense and management time.

Sales of our products depend, to a significant extent, on adequate coverage, pricing and reimbursement from third-party payors, which are subject to increasing and intense pressure from political, social, competitive and other sources. Our inability to obtain and maintain adequate coverage, or a reduction in pricing or reimbursement, could have an adverse effect on our business, reputation, revenues and results of operations, could curtail or eliminate our ability to adequately fund research and development programs for the discovery and commercialization of new products or could cause a decline or volatility in our stock price.

Sales of our products depend, to a significant extent, on the availability and extent of adequate coverage, pricing and reimbursement from government health administration authorities, private health insurers and other



organizations. When a new pharmaceutical product is approved, the availability of government and private reimbursement for that product may be uncertain, as is the pricing and amount for which that product will be reimbursed.

Pricing and reimbursement for our products may be adversely affected by a number of factors, including:

- changes in, and implementation of, federal, state or foreign government regulations or private third-party payors' reimbursement policies;
- · pressure by employers on private health insurance plans to reduce costs;
- consolidation and increasing assertiveness of payors, including managed care organizations, health insurers, pharmacy benefit
 managers, government health administration authorities, private health insurers and other organizations, seeking price discounts or
 rebates in connection with the placement of our products on their formularies and, in some cases, the imposition of restrictions on
 access or coverage of particular drugs or pricing determined based on perceived value; and
- our value-based contracting program pursuant to which we aim to tie the pricing of our products to their clinical values by either aligning price to patient outcomes or adjusting price for patients who discontinue therapy for any reason, including efficacy or tolerability concerns.

Our ability to set the price for our products varies significantly from country to country and as a result so can the price of our products. Certain countries set prices by reference to the prices in other countries where our products are marketed. Thus, our inability to obtain and maintain adequate prices in a particular country may not only limit the revenues from our products within that country but may also adversely affect our ability to secure acceptable prices in existing and potential new markets. This may create the opportunity for third-party cross-border trade or influence our decision to sell or not to sell a product, thus adversely affecting our geographic expansion plans and revenues.

Drug prices are under significant scrutiny in the markets in which our products are prescribed. We expect drug pricing and other health care costs to continue to be subject to intense political and societal pressures on a global basis. In addition, competition from current and future competitors may negatively impact our ability to maintain pricing and our market share. New products or treatments brought to market by our competitors could cause revenues for our products to decrease due to potential price reductions and lower sales volumes.

Payors, including managed care organizations, health insurers, pharmacy benefit managers, government health administration authorities, private health insurers and other organizations, increasingly seek ways to reduce their costs. Many payors continue to adopt benefit plan changes that shift a greater portion of prescription costs to patients. Such measures include more limited benefit plan designs, higher patient co-pay or co-insurance obligations and limitations on patients' use of commercial manufacturer co-pay payment assistance programs (including through co-pay accumulator adjustment or maximization programs). Payors also increasingly seek price discounts or rebates in connection with the placement of our products on their formularies or those they manage and control costs by imposing restrictions on access to or usage of our products, such as by requiring prior authorization or step therapy. Significant consolidation in the health insurance industry has resulted in a few large insurers and pharmacy benefit managers exerting greater pressure in pricing and usage negotiations with drug manufacturers, significantly increasing discounts and rebates required of manufacturers and limiting patient access and usage. Further consolidation among insurers, pharmacy benefit managers and other payors would increase the negotiating leverage such entities have over us and other drug manufacturers. Ultimately, additional discounts, rebates, coverage or plan changes, restrictions or exclusions as described above could have a material adverse effect on sales of our affected products.

Our failure to obtain or maintain adequate coverage, pricing or reimbursement for our products could have an adverse effect on our business, reputation, revenues and results of operations, could curtail or eliminate our ability to adequately fund research and development programs for the discovery and commercialization of new products or could cause a decline or volatility in our stock price.

A breakdown or breach of our technology systems could subject us to liability or interrupt the operation of our business.

We are increasingly dependent upon technology systems and data to operate our business. In particular, the COVID-19 pandemic has caused us to modify our business practices, including the requirement that most of our office-based employees in the U.S. and our other key markets work from home. As a result, we are increasingly dependent upon our technology systems to operate our business and our ability to effectively manage our business depends on the security, reliability and adequacy of our technology systems and data, which includes use of cloud

technologies, including Software as a Service (SaaS), Platform as a Service (PaaS) and Infrastructure as a Service (IaaS). A breakdown, invasion, corruption, destruction or breach of our technology systems, including the cloud technologies that we utilize, and/or unauthorized access to our data and information could subject us to liability or negatively impact the operation of our business. Our technology systems, including the cloud technologies that we utilize, continue to increase in multitude and complexity, making them potentially vulnerable to breakdown, malicious intrusion and random attack. Likewise, data privacy or security breaches by individuals authorized to access our technology systems, including the cloud technologies that we utilize, may pose a risk that sensitive data, including intellectual property, trade secrets or personal information belonging to us, our patients, customers or other business partners, may be exposed to unauthorized persons or to the public.

Cyber-attacks are increasing in their frequency, sophistication and intensity, and are becoming increasingly difficult to detect. They are often carried out by motivated, well-resourced, skilled and persistent actors, including nation states, organized crime groups, "hacktivists" and employees or contractors acting with malicious intent. Cyber-attacks could include the deployment of harmful malware and key loggers, ransomware, a denial-of-service attack, a malicious website, the use of social engineering and other means to affect the confidentiality, integrity and availability of our technology systems and data. Cyber-attacks could also include supply chain attacks, which could cause a delay in the manufacturing of our products or products produced for contract manufacturing. Our key business partners face similar risks and any security breach of their systems could adversely affect our security posture. In addition, our increased use of cloud technologies could heighten these and other operational risks, and any failure by cloud technology service providers to adequately safeguard their systems and prevent cyber-attacks could disrupt our operations and result in misappropriation, corruption or loss of confidential or propriety information.

While we continue to build and improve our systems and infrastructure, including our business continuity plans, there can be no assurance that our efforts will prevent breakdowns or breaches in our systems that could adversely affect our business and operations and/or result in the loss of critical or sensitive information, which could result in financial, legal, business, operational or reputational harm to us, loss of competitive advantage or loss of consumer confidence. In addition, our liability insurance may not be sufficient in type or amount to cover us against claims related to security breaches, cyber-attacks and other related breaches.

In addition, regulators globally are imposing new data privacy and security requirements, including new and greater monetary fines for privacy violations. For example, the E.U.'s General Data Protection Regulation, which became effective in 2018, established regulations regarding the handling of personal data, and provides an enforcement authority and imposes large penalties for noncompliance, including the potential for fines of up to \in 20.0 million or 4% of the annual global revenues of the infringer, whichever is greater. In addition, new U.S. data privacy and security laws, such as the California Consumer Privacy Act (CCPA) that became effective in January 2020, and others that may be passed, similarly introduce requirements with respect to personal information, and non-compliance with CCPA may result in liability through private actions (subject to statutorily defined damages in the event of certain data breaches) and enforcement. Failure to comply with these current and future laws could result in significant penalties and could have a material adverse effect on our business and results of operations.

We depend on relationships with collaborators, joint venture partners and other third parties for revenues, and for the development, regulatory approval, commercialization and marketing of certain of our products and product candidates, which are outside of our full control.

We rely on a number of significant collaborative and other third-party relationships, including joint venture partners, for revenues, and for the development, regulatory approval, commercialization and marketing of certain of our products and product candidates. We also outsource to third parties certain aspects of our regulatory affairs and clinical development relating to our products and product candidates. Reliance on collaborative and other third-party relationships, including joint venture partners, subjects us to a number of risks, including:

- we may be unable to control the resources our collaborators, joint venture partners or third parties devote to our programs, products or product candidates;
- delays and disruptions experienced by our collaborators, joint venture partners or third parties due to the COVID-19 pandemic could adversely impact the ability of such parties to fulfill their obligations, which could affect product sales or the clinical development or regulatory approvals of product candidates under joint control;
- disputes may arise under an agreement, including with respect to the achievement and payment of milestones or ownership of
 rights to technology developed with our collaborators, joint venture partners or other third parties, and the underlying agreement
 with our collaborators, joint venture partners or other third



parties may fail to provide us with significant protection or may fail to be effectively enforced if the collaborators, joint ventures partners or third parties fail to perform;

- the interests of our collaborators, joint venture partners or third parties may not always be aligned with our interests, and such parties may not pursue regulatory approvals or market a product in the same manner or to the same extent that we would, which could adversely affect our revenues;
- third-party relationships, joint ventures and collaborations often require the parties to cooperate, and failure to do so effectively
 could adversely affect product sales, or the clinical development or regulatory approvals of product candidates under joint control,
 could result in termination of the research, development or commercialization of product candidates or could result in litigation or
 arbitration;
- any failure on the part of our collaborators, joint venture partners or other third parties to comply with applicable laws, regulatory
 requirements and/or applicable contractual obligations in the marketing, sale and maintenance of the marketing authorization of our
 products or to fulfill any responsibilities our collaborators, joint venture partners or other third parties may have to protect and
 enforce any intellectual property rights underlying our products could have an adverse effect on our revenues as well as involve us
 in possible legal proceedings; and
- any improper conduct or actions on the part of our collaborators, joint venture partners or other third parties could subject us to civil
 or criminal investigations and monetary and injunctive penalties, impact the accuracy and timing of our financial reporting and/or
 adversely impact our ability to conduct business, our operating results and our reputation.

Given these risks, there is considerable uncertainty regarding the success of our current and future collaborative efforts. If these efforts fail, our product development or commercialization of new products could be delayed, revenues from products could decline and/or we may not realize the anticipated benefits of the collaboration arrangements and/or joint ventures.

Our results of operations may be adversely affected by current and potential future healthcare reforms.

In the U.S., federal and state legislatures, health agencies and third-party payors continue to focus on containing the cost of health care. Legislative and regulatory proposals, enactments to reform health care insurance programs and increasing pressure from social sources could significantly influence the manner in which our products are prescribed and purchased. For example, provisions of the Patient Protection and Affordable Care Act (PPACA) have resulted in changes in the way health care is paid for by both governmental and private insurers, including increased rebates owed by manufacturers under the Medicaid Drug Rebate Program, annual fees and taxes on manufacturers of certain branded prescription drugs, the requirement that manufacturers participate in a discount program for certain outpatient drugs under Medicare Part D and the expansion of the number of hospitals eligible for discounts under Section 340B of the Public Health Service Act. These changes have had and are expected to continue to have a significant impact on our business.

We may face uncertainties as a result of federal and administrative efforts to repeal, substantially modify or invalidate some or all of the provisions of the PPACA. There is no assurance that the PPACA, as currently enacted or as amended in the future, will not adversely affect our business and financial results, and we cannot predict how future federal or state legislative or administrative changes relating to healthcare reform will affect our business.

The administration has also indicated an intent to address prescription drug pricing and recent Congressional hearings have brought increased public attention to the costs of prescription drugs. These actions and the uncertainty about the future of the PPACA and healthcare laws may put downward pressure on pharmaceutical pricing and increase our regulatory burdens and operating costs.

There is also significant economic pressure on state budgets that may result in states increasingly seeking to achieve budget savings through mechanisms that limit coverage or payment for our drugs. In recent years, some states have considered legislation and ballot initiatives that would control the prices of drugs, including laws to allow importation of pharmaceutical products from lower cost jurisdictions outside the U.S. and laws intended to impose price controls on state drug purchases. State Medicaid programs are increasingly requesting manufacturers to pay supplemental rebates and requiring prior authorization by the state program for use of any drug for which supplemental rebates are not being paid. Government efforts to reduce Medicaid expenses may lead to increased use of managed care organizations by Medicaid programs. This may result in managed care organizations influencing prescription decisions for a larger segment of the population and a corresponding limitation on prices and reimbursement for our products.

In the E.U. and some other international markets, the government provides health care at low cost to consumers and regulates pharmaceutical prices, patient eligibility or reimbursement levels to control costs for the government-sponsored health care system. Many countries have announced or implemented measures, and may in the future implement new or additional measures, to reduce health care costs to limit the overall level of government expenditures. These measures vary by country and may include, among other things, patient access restrictions, suspensions on price increases, prospective and possible retroactive price reductions and other recoupments and increased mandatory discounts or rebates, recoveries of past price increases and greater importation of drugs from lower-cost countries. These measures have negatively impacted our revenues and may continue to adversely affect our revenues and results of operations in the future.

In response to the COVID-19 pandemic, the Coronavirus Aid, Relief and Economic Security Act (CARES Act) was signed into law in the U.S. in March 2020. The CARES Act is aimed at providing emergency assistance and health care for individuals, families and businesses affected by the COVID-19 pandemic and generally supporting the U.S. economy. Due to the recent enactment of the CARES Act, there is a high degree of uncertainty around its implementation. We expect that additional state and federal healthcare reform measures may be adopted in the future, any of which could limit the amounts that federal and state governments will pay for healthcare products and services, which could result in reduced demand for our products or additional pricing pressures. The COVID-19 pandemic may introduce temporary or permanent healthcare reform measures for which we cannot predict the financial implication of on our business.

Management and key personnel changes may disrupt our operations, and we may have difficulty retaining key personnel or attracting and retaining qualified replacements on a timely basis for management and other key personnel who may leave the Company.

We have experienced changes in management and other key personnel in critical functions across our organization in recent years. Changes in management and other key personnel have the potential to disrupt our business, and any such disruption could adversely affect our operations, programs, growth, financial condition or results of operations. In addition, new members of management may have different perspectives on programs and opportunities for our business, which may cause us to focus on new business opportunities or reduce or change emphasis on our existing business programs. Further, if members of our management and other key personnel in critical functions across our organization are unable to perform their duties or have limited availability due to COVID-19, we may not be able to execute on our business strategy and/or our operations may be negatively impacted.

Our success is dependent upon our ability to attract and retain qualified management and key personnel in a highly competitive environment. Qualified individuals are in high demand, and we may incur significant costs to attract them, particularly at the executive level. We may face difficulty in attracting and retaining key talent for a number of reasons, including management changes, the underperformance or discontinuation of one or more late stage programs, recruitment by competitors or delays in the recruiting and hiring process as a result of the COVID-19 pandemic. We cannot ensure that we will be able to hire or retain the personnel necessary for our operations or that the loss of any such personnel will not have a material impact on our financial condition and results of operations.

If we fail to comply with the extensive legal and regulatory requirements affecting the health care industry, we could face increased costs, penalties and a loss of business.

Our activities, and the activities of our collaborators, distributors and other third-party providers, are subject to extensive government regulation and oversight both in the U.S. and in foreign jurisdictions. The FDA and comparable agencies in other jurisdictions directly regulate many of our most critical business activities, including the conduct of preclinical and clinical studies, product manufacturing, advertising and promotion, product distribution, adverse event reporting and product risk management as well as our compliance with good practice quality guidelines and regulations. Our interactions in the U.S. or abroad with physicians and other health care providers that prescribe or purchase our products are also subject to government regulation designed to prevent fraud and abuse in the sale and use of products and place significant restrictions on the marketing practices of health care companies. Health care companies such as ours are facing heightened scrutiny of their relationships with health care providers from anti-corruption enforcement officials. In addition, health care companies such as ours have been the target of lawsuits and investigations alleging violations of government regulation, including claims asserting submission of incorrect pricing information, impermissible off-label promotion of pharmaceutical products, payments intended to influence the referral of health care business, submission of false claims for government reimbursement, antitrust violations or violations related to environmental matters. There is also enhanced scrutiny of company-sponsored patient assistance programs, including insurance premium and co-pay assistance programs and donations to third-party charities that provide such assistance. The U.S. government has challenged some of our donations to third-party charities that provide such assistance. If we, or our vendors or donation recipients, are found to fail to

comply with relevant laws, regulations or government guidance in the operation of these programs, we could be subject to significant fines or penalties. Risks relating to compliance with laws and regulations may be heightened as we continue to expand our global operations and enter new therapeutic areas with different patient populations, which may have different product distribution methods, marketing programs or patient assistance programs from those we currently utilize or support.

Conditions and regulations governing the health care industry are subject to change, with possible retroactive effect, including:

- new laws, regulations or judicial decisions, or new interpretations of existing laws, regulations or judicial decisions, related to health care availability, pricing or marketing practices, compliance with wage and hour laws and other employment practices, method of delivery, payment for health care products and services, compliance with health information and data privacy and security laws and regulations, tracking and reporting payments and other transfers of value made to physicians and teaching hospitals, extensive antibribery and anti-corruption prohibitions, product serialization and labeling requirements and used product take-back requirements;
- changes in the FDA and foreign regulatory approval processes that may delay or prevent the approval of new products and result in lost market opportunity;
- government shutdowns or relocations may result in delays to the review and approval process, slowing the time necessary for new drug candidates to be reviewed and/or approved, which may adversely affect our business;
- government regulations that may be imposed in response to the COVID-19 pandemic may restrict the movement of our global supply chain, divert hospital resources that are necessary to administer certain of our products and/or delay the review of product candidates;
- requirements that provide for increased transparency of clinical trial results and quality data, such as the European Medicines
 Agency's clinical transparency policy, which could impact our ability to protect trade secrets and competitively-sensitive information
 contained in approval applications or could be misinterpreted leading to reputational damage, misperception or legal action, which
 could harm our business; and
- changes in FDA and foreign regulations that may require additional safety monitoring, labeling changes, restrictions on product distribution or use or other measures after the introduction of our products to market, which could increase our costs of doing business, adversely affect the future permitted uses of approved products or otherwise adversely affect the market for our products.

Violations of governmental regulation may be punishable by criminal and civil sanctions against us, including fines and civil monetary penalties and exclusion from participation in government programs, including Medicare and Medicaid, as well as against executives overseeing our business. In addition to penalties for violation of laws and regulations, we could be required to repay amounts we received from government payors or pay additional rebates and interest if we are found to have miscalculated the pricing information we have submitted to the government. We cannot ensure that our compliance controls, policies and procedures will in every instance protect us from acts committed by our employees, collaborators, partners or third-party providers that would violate the laws or regulations of the jurisdictions in which we operate. Whether or not we have complied with the law, an investigation into alleged unlawful conduct could increase our expenses, damage our reputation, divert management time and attention and adversely affect our business.

Our sales and operations are subject to the risks of doing business internationally.

We are increasing our presence in international markets, particularly emerging markets, subjecting us to many risks that could adversely affect our business and revenues. There is no guarantee that our efforts and strategies to expand sales in international markets will succeed. Emerging market countries may be especially vulnerable to periods of global and local political, legal, regulatory and financial instability and may have a higher incidence of corruption and fraudulent business practices. Further, certain countries may require local clinical trial data as part of the drug registration process in addition to global clinical trials, which can add to overall drug development and registration timelines. We may also be required to increase our reliance on third-party agents and unfamiliar operations and arrangements previously utilized by companies we partner or collaborate with or acquire in emerging markets.

Our sales and operations are subject to the risks of doing business internationally, including:

- the impact of public health epidemics, such as the COVID-19 pandemic, on employees, the global economy and the delivery of healthcare treatments;
- · less favorable intellectual property or other applicable laws;
- the introduction or greater acceptance of competing products, including generics, biosimilars, prodrugs and products approved under abbreviated regulatory pathways;
- the inability to obtain necessary foreign regulatory or pricing approvals of products in a timely manner;
- limitations and additional pressures on our ability to obtain and maintain product pricing or receive price increases, including those
 resulting from governmental or regulatory requirements;
- the inability to successfully complete subsequent or confirmatory clinical trials in countries where our experience is limited;
- longer payment and reimbursement cycles and uncertainties regarding the collectability of accounts receivable;
- fluctuations in foreign currency exchange rates that may adversely impact our revenues, net income and value of certain of our investments;
- · difficulties in staffing and managing international operations;
- the imposition of governmental controls;
- diverse data privacy and protection requirements;
- increasingly complex standards for complying with foreign laws and regulations that may differ substantially from country to country and may conflict with corresponding U.S. laws and regulations;
- the far-reaching anti-bribery and anti-corruption legislation in the U.K., including the U.K. Bribery Act 2010, and elsewhere and escalation of investigations and prosecutions pursuant to such laws;
- the effects of the implementation of the U.K.'s departure from the E.U., known as Brexit;
- compliance with complex import and export control laws;
- · restrictions on direct investments by foreign entities and trade restrictions;
- greater political or economic instability;
- · changes in tax laws; and
- the imposition of tariffs or embargoes and other trade restrictions, including the recent tariffs imposed by the U.S. and China and the
 possibility of additional tariffs or other trade restrictions relating to trade between the two countries.

In addition, our international operations are subject to regulation under U.S. law. For example, the U.S. Foreign Corrupt Practices Act (FCPA) prohibits U.S. companies and their representatives from paying, offering to pay, promising to pay or authorizing the payment of anything of value to any foreign government official, government staff member, political party or political candidate for the purpose of obtaining or retaining business or to otherwise obtain favorable treatment or influence a person working in an official capacity. In many countries, the health care professionals we regularly interact with may meet the FCPA's definition of a foreign government official. Failure to comply with domestic or foreign laws could result in various adverse consequences, including: possible delay in approval or refusal to approve a product, recalls, seizures or withdrawal of an approved product from the market,

disruption in the supply or availability of our products or suspension of export or import privileges, the imposition of civil or criminal sanctions, the prosecution of executives overseeing our international operations and damage to our reputation. Any significant impairment of our ability to sell products outside of the U.S. could adversely impact our business and financial results.

We are building a large-scale biologics manufacturing facility, which will result in the incurrence of significant investment with no assurance that such investment will be recouped.

We believe we currently have sufficient large-scale manufacturing capacity to meet our near-term manufacturing requirements. However, in order to support our drug development pipeline, in 2015 we made the decision to expand our large molecule production capacity by building a large-scale biologics manufacturing facility in Solothurn, Switzerland with no assurance that the additional capacity would be required. We expect the Solothurn manufacturing facility to be partially operational by the end of 2020; however, there can be no assurance that we will be able to meet our expected timeline or that there will not be any direct or indirect delays resulting from the COVID-19 pandemic. If there are delays in bringing the Solothurn manufacturing facility online, we may not have sufficient large-scale manufacturing capacity to meet our long-term manufacturing requirements.

In addition, we have made significant investments in connection with the building of this manufacturing facility with no assurance that such investment will be recouped. If we are unable to adequately and timely manufacture and supply our products and product candidates or if we do not fully utilize our manufacturing facilities, our business may be harmed. Charges resulting from excess capacity would have a negative effect on our financial condition and results of operations.

Manufacturing issues could substantially increase our costs, limit supply of our products and/or reduce our revenues.

The process of manufacturing our products is complex, highly regulated and subject to numerous risks, including:

- Risks of Reliance on Third Parties and Single Source Providers. We rely on third-party suppliers and manufacturers for many aspects of our manufacturing process for our products and product candidates. In some cases, due to the unique manner in which our products are manufactured, we rely on single source providers of raw materials and manufacturing supplies. These third parties are independent entities subject to their own unique operational and financial risks that are outside of our control, including the impact of the COVID-19 pandemic. These third parties may not perform their obligations in a timely and cost-effective manner or in compliance with applicable regulations, and they may be unable or unwilling to increase production capacity commensurate with demand for our existing or future products. Finding alternative providers could take a significant amount of time and involve significant expense due to the specialized nature of the services and the need to obtain regulatory approval of any significant changes to our suppliers or manufacturing methods. We cannot be certain that we could reach agreement with alternative providers or that the FDA or other regulatory authorities would approve our use of such alternatives.
- *Risks Relating to Compliance with current Good Manufacturing Practices (cGMP).* We and our third-party providers are generally required to maintain compliance with cGMP and other stringent requirements and are subject to inspections by the FDA and comparable agencies in other jurisdictions to confirm such compliance. Any delay, interruption or other issues that arise in the manufacture, fill-finish, packaging or storage of our products as a result of a failure of our facilities or the facilities or operations of third parties to pass any regulatory agency inspection could significantly impair our ability to develop and commercialize our products. Significant noncompliance could also result in the imposition of monetary penalties or other civil or criminal sanctions and damage our reputation.
- Global Bulk Supply Risks. We rely on our principal manufacturing facilities for the production of drug substance for our large molecule products and product candidates. Our global bulk supply of these products and product candidates depends on the uninterrupted and efficient operation of these facilities, which could be adversely affected by equipment failures, labor shortages, public health epidemics, natural disasters, power failures, cyber-attacks and numerous other factors. In addition, we are building a large-scale biologics manufacturing facility in Solothurn, Switzerland, which we expect to be partially operational by the end of 2020. However, there can be no assurance that we will be able to meet our expected timeline or that there will not be any direct or indirect delays resulting from the COVID-19 pandemic. If there are delays in bringing the Solothurn manufacturing facility online, we may not have sufficient large-scale manufacturing capacity to meet our long-term manufacturing requirements.

- Risk of Product Loss. The manufacturing process for our products is extremely susceptible to product loss due to contamination, oxidation, equipment failure or improper installation or operation of equipment or vendor or operator error. Even minor deviations from normal manufacturing processes could result in reduced production yields, product defects and other supply disruptions. If microbial, viral or other contaminations are discovered in our products or manufacturing facilities, we may need to close our manufacturing facilities for an extended period of time to investigate and remediate the contaminant.
- Risk Relating to Government Actions. We and/or our third-party providers may be required by the U.S. federal government to
 manufacture medical supplies needed to treat COVID-19 patients under the Defense Production Act or other acts or orders of
 government entities, which may result in delays in the manufacturing and supply of our products.

Any adverse developments affecting our manufacturing operations or the operations of our third-party suppliers and manufacturers may result in shipment delays, inventory shortages, lot failures, product withdrawals or recalls or other interruptions in the commercial supply of our products. We may also have to take inventory write-offs and incur other charges and expenses for products that fail to meet specifications, undertake costly remediation efforts or seek more costly manufacturing alternatives. Such developments could increase our manufacturing costs, cause us to lose revenues or market share as patients and physicians turn to competing therapeutics, diminish our profitability or damage our reputation.

In addition, although we have business continuity plans to reduce the potential for manufacturing disruptions or delays and reduce the severity of a disruptive event, there is no guarantee that these plans will be adequate, which could adversely affect our business and operations.

Our success in commercializing biosimilars developed by Samsung Bioepis is subject to risks and uncertainties inherent in the development, manufacture and commercialization of biosimilars. If Samsung Bioepis is unsuccessful in the development, manufacture and commercialization of biosimilars, we may not realize the anticipated benefits of our investment in Samsung Bioepis.

Our success in commercializing biosimilars developed by Samsung Bioepis is subject to a number of risks, including:

- Reliance on Third Parties. We are dependent on the efforts of Samsung Bioepis and other third parties over whom we have limited
 or no control in the development and manufacturing of biosimilars products. In addition, following the divestiture of our Hillerød,
 Denmark manufacturing operations, we are dependent on FUJIFILM for the manufacture of biosimilar products. If Samsung Bioepis,
 FUJIFILM or other third parties fail to perform successfully, we may not realize the anticipated benefits of our investment in
 Samsung Bioepis;
- Regulatory Compliance. Biosimilar products may face regulatory hurdles or delays due to the evolving and uncertain regulatory and commercial pathway of biosimilars products in certain jurisdictions;
- Intellectual Property and Regulatory Challenges. Biosimilar products may face extensive patent clearances, patent infringement litigation, injunctions or regulatory challenges, which could prevent the commercial launch of a product or delay it for many years or result in imposition of monetary damages, penalties or other civil sanctions and damage our reputation;
- Failure to Gain Market and Patient Acceptance. Market success of biosimilar products will be adversely affected if patients, physicians and/or payors do not accept biosimilar products as safe and efficacious products offering a more competitive price or other benefit over existing therapies;
- Ability to Provide Adequate Supply. Manufacturing biosimilars is complex. If we encounter any manufacturing or supply chain difficulties, including as a result of the COVID-19 pandemic, we may be unable to meet higher than anticipated demand. In addition, following the divestiture of our Hillerød, Denmark manufacturing operations, we are dependent on FUJIFILM for the manufacture of biosimilar products. FUJIFILM may not perform their obligations in a timely and cost-effective manner or in compliance with applicable regulations and may be unable or unwilling to increase production capacity commensurate with demand for our existing or future biosimilar products;
- Competitive Challenges. Biosimilar products face significant competition, including from innovator products and from biosimilar products offered by other companies. In some jurisdictions, local tendering processes may restrict biosimilar products from being marketed and sold in those jurisdictions. The number of competitors in a jurisdiction, the timing of approval and the ability to market biosimilar products successfully in a timely and cost-effective manner are additional factors that may impact our success and/or the success of Samsung Bioepis in this business area. In addition, as a result of the COVID-19

pandemic, we have suspended the vast majority of our in-person interactions by our customer-facing professionals in healthcare settings, which will limit our ability to market our products and educate physicians, which, in turn, could have an adverse effect on our ability to compete in the marketing and sales of our products; and

 Legal and Regulatory Requirements. Any improper conduct or actions on the part of Samsung Bioepis or our joint venture partner, Samsung BioLogics, could damage our reputation and be distracting to management. In particular, Samsung BioLogics is currently subject to an ongoing criminal investigation that may impact the operations of Samsung Bioepis and its business or divert the attention of the Samsung Bioepis management team from its ongoing operations and business.

If Samsung Bioepis is unsuccessful in the development, manufacture and commercialization of biosimilar products, we may not realize the anticipated benefits of our investment in Samsung Bioepis.

In addition, as Samsung Bioepis is a privately-held entity, our ability to liquidate our investment in Samsung Bioepis may be limited and we may realize significantly less than the value of such investment.

Our operating results are subject to significant fluctuations.

Our quarterly revenues, expenses and net income (loss) have fluctuated in the past and are likely to fluctuate significantly in the future due to the risks described in these *Risk Factors* as well as the timing of charges and expenses that we may take. We have recorded, or may be required to record, charges that include:

- the cost of restructurings or other initiatives to streamline our operations and reallocate resources;
- impairments with respect to investments, fixed assets and long-lived assets, including IPR&D and other intangible assets;
- inventory write-downs for failed quality specifications, charges for excess or obsolete inventory and charges for inventory write downs relating to product suspensions, expirations or recalls;
- · changes in the fair value of contingent consideration;
- · bad debt expenses and increased bad debt reserves;
- outcomes of litigation and other legal or administrative proceedings, regulatory matters and tax matters;
- milestone payments under license and collaboration agreements;
- payments in connection with acquisitions, divestitures and other business development activities;
- failure to meet certain contractual commitments, including, for example, the minimum batch production commitment guarantees we
 provided as part of the transaction with FUJIFILM; and
- the impact of public health epidemics, such as the COVID-19 pandemic, on employees, the global economy and the delivery of healthcare treatments.

Our revenues and certain assets and liabilities are also subject to foreign currency exchange rate fluctuations due to the global nature of our operations. Although we have foreign currency forward contracts to hedge specific forecasted transactions denominated in foreign currencies, our efforts to mitigate the impact of fluctuating currency exchange rates may not be successful. As a result, currency fluctuations among our reporting currency, the U.S. dollar, and other currencies in which we do business will affect our operating results, often in unpredictable ways. Our net income may also fluctuate due to the impact of charges we may be required to take with respect to foreign currency hedge transactions. In particular, we may incur higher than expected charges from early termination of a hedge relationship.

Our operating results during any one period do not necessarily suggest the anticipated results of future periods.

Our effective tax rate fluctuates, and we may incur obligations in tax jurisdictions in excess of accrued amounts.

As a global biopharmaceutical company, we are subject to taxation in numerous countries, states and other jurisdictions. As a result, our effective tax rate is derived from a combination of applicable tax rates, including withholding taxes, in the various places that we operate. In preparing our financial statements, we estimate the amount of tax that will become payable in each of such places. Our effective tax rate may be different than experienced in the past due to numerous factors, including changes in the mix of our profitability from country to country, the results of examinations and audits of our tax filings, adjustments to the value of our uncertain tax positions, interpretations by tax authorities or other bodies with jurisdiction, the result of tax cases, changes in accounting for income taxes and changes in tax laws and regulations either prospectively or retrospectively, including

in response to the COVID-19 pandemic. Any of these factors could cause us to experience an effective tax rate significantly different from previous periods or our current expectations.

In addition, our inability to secure or sustain acceptable arrangements with tax authorities and future changes in the tax laws, among other things, may result in tax obligations in excess of amounts accrued in our financial statements.

The Tax Cuts and Jobs Act of 2017 (2017 Tax Act) resulted in significant changes to the U.S. corporate income tax system. These changes include a federal statutory rate reduction from 35% to 21%, the elimination or reduction of certain domestic deductions and credits and limitations on the deductibility of interest expense and executive compensation. The 2017 Tax Act also transitions international taxation from a worldwide system to a modified territorial system, which has the effect of subjecting certain earnings of our foreign subsidiaries and collaborations to immediate U.S. taxation as global intangible low-taxed income (GILTI) or Subpart F income, and includes base erosion prevention measures on U.S. earnings and the reduced effective tax rate on income that comes from U.S. exports, called Foreign Derived Intangible Income. These changes became effective in 2018.

The 2017 Tax Act also includes the Transition Toll Tax, which is a one-time mandatory deemed repatriation tax on accumulated foreign subsidiaries' previously untaxed foreign earnings. The Transition Toll Tax will be paid over an eight-year period, which started in 2018, and will not accrue interest.

Our estimates concerning the impact of the 2017 Tax Act on our accounting and on our business remain subject to developing interpretations of the provisions of the 2017 Tax Act. U.S. Treasury regulations, administrative interpretations or court decisions interpreting the 2017 Tax Act may require further adjustments and changes in our estimates, which could have a material adverse effect on our business, results of operations or financial condition.

The Swiss Federal Act on Tax Reform and AHV Financing (TRAF) resulted in significant changes to the Swiss cantonal income tax system. These changes include the elimination of historic favorable cantonal tax regimes, the introduction of a patent box regime and the introduction of a research and development super deduction. The TRAF also provides for transitional rules to lessen the immediate impact of the elimination of the favorable cantonal tax regimes. These changes became effective on January 1, 2020. In response to the TRAF, each canton must enact cantonal tax reform to comply with the framework provided by the TRAF and are also expected to lower the statutory tax rate to compensate for the elimination of the historic favorable cantonal tax regimes. We accounted for the impact of the TRAF and the specific cantonal tax reform changes in the period in which each canton in which we operate enacted the cantonal tax reform. Zug, a canton in which we operate, enacted cantonal tax reform in the third quarter of 2019 and Solothurn, another canton in which we operate, enacted cantonal tax reform to the elimination of the historic favorable cantonal tax reform, we were required to remeasure our Swiss deferred tax assets and liabilities, to account for the elimination of the historic favorable cantonal tax reform, we were required to the transitional rules and the change in the statutory cantonal tax rate. Final interpretation of the transitional and new regimes of the TRAF may require further adjustments and changes in our estimates, which could have a significant adverse effect on our business, results of operations or financial condition.

In addition, the enactment of some or all of the recommendations set forth or that may be forthcoming in the Organization for Economic Cooperation and Development's project on "Base Erosion and Profit Shifting" (BEPS) by tax authorities and economic blocs in the countries in which we operate, could unfavorably impact our effective tax rate. These initiatives focus on common international principles for the entitlement to taxation of global corporate profits and minimum global tax rates.

Our investments in properties may not be fully realized.

We own or lease real estate primarily consisting of buildings that contain research laboratories, office space and manufacturing operations. For strategic or other operational reasons, we may decide to consolidate or co-locate certain aspects of our business operations or dispose of one or more of our properties, some of which may be located in markets that are experiencing high vacancy rates and decreasing property values. If we determine that the fair value of any of our owned properties is lower than their book value, we may not realize the full investment in these properties and incur significant impairment charges or additional depreciation when the expected useful lives of certain assets have been shortened due to the anticipated closing of facilities. If we decide to fully or partially vacate an owned or leased property, we may incur significant cost, including facility closing costs, employee separation and retention expenses, lease termination fees, rent expense in excess of sublease income and impairment of leasehold improvements and accelerated depreciation of assets. Any of these events may have an adverse impact on our results of operations.

Our portfolio of marketable securities is subject to market, interest and credit risk that may reduce its value.

We maintain a portfolio of marketable securities for investment of our cash. Changes in the value of our portfolio of marketable securities could adversely affect our earnings. In particular, the value of our investments may decline due to increases in interest rates, downgrades of the bonds and other securities included in our portfolio, instability in the global financial markets that reduces the liquidity of securities included in our portfolio, declines in the value of collateral underlying the securities included in our portfolio and other factors. In addition, the COVID-19 pandemic could adversely affect the financial markets in some or all countries worldwide. Each of these events may cause us to record charges to reduce the carrying value of our investment portfolio or sell investments for less than our acquisition cost. Although we attempt to mitigate these risks through diversification of our investments and continuous monitoring of our portfolio's overall risk profile, the value of our investments may nevertheless decline.

There can be no assurance that we will continue to repurchase shares or that we will repurchase shares at favorable prices.

From time to time our Board of Directors authorizes share repurchase programs, including, most recently, our December 2019 Share Repurchase Program. The amount and timing of share repurchases are subject to capital availability and our determination that share repurchases are in the best interest of our shareholders and are in compliance with all respective laws and our agreements applicable to the repurchase of shares. Our ability to repurchase shares will depend upon, among other factors, our cash balances and potential future capital requirements for strategic transactions, our results of operations, our financial condition and other factors beyond our control that we may deem relevant. A reduction in repurchases under, or the completion of, our December 2019 Share Repurchase Program could have a negative effect on our stock price. We can provide no assurance that we will repurchase shares at favorable prices, if at all.

We may not be able to access the capital and credit markets on terms that are favorable to us.

We may seek access to the capital and credit markets to supplement our existing funds and cash generated from operations for working capital, capital expenditure and debt service requirements and other business initiatives. The capital and credit markets are experiencing, and have in the past experienced, extreme volatility and disruption, which leads to uncertainty and liquidity issues for both borrowers and investors. In the event of adverse capital and credit market conditions, we may be unable to obtain capital or credit market financing on favorable terms. Changes in credit ratings issued by nationally recognized credit rating agencies could also adversely affect our cost of financing and the market price of our securities.

Our indebtedness could adversely affect our business and limit our ability to plan for or respond to changes in our business.

Our indebtedness, together with our significant contingent liabilities, including milestone and royalty payment obligations, could have important consequences to our business; for example, such obligations could:

- increase our vulnerability to general adverse economic and industry conditions;
- · limit our ability to access capital markets and incur additional debt in the future;
- require us to dedicate a substantial portion of our cash flow from operations to payments on our indebtedness, thereby reducing the availability of our cash flow for other purposes, including business development efforts, research and development and mergers and acquisitions; and
- limit our flexibility in planning for, or reacting to, changes in our business and the industry in which we operate, thereby placing us at
 a competitive disadvantage compared to our competitors that have less debt.

Our business involves environmental risks, which include the cost of compliance and the risk of contamination or injury.

Our business and the business of several of our strategic partners involve the controlled use of hazardous materials, chemicals, biologics and radioactive compounds. Although we believe that our safety procedures for handling and disposing of such materials comply with state, federal and foreign standards, there will always be the risk of accidental contamination or injury. If we were to become liable for an accident, or if we were to suffer an extended facility shutdown, we could incur significant costs, damages and penalties that could harm our business. Manufacturing of our products and product candidates also requires permits from government agencies for water supply and wastewater discharge. If we do not obtain appropriate permits, including permits for sufficient quantities of water and wastewater, we could incur significant costs and limits on our manufacturing volumes that could harm our business.

The illegal distribution and sale by third parties of counterfeit or unfit versions of our products or stolen products could have a negative impact on our reputation and business.

Third parties might illegally distribute and sell counterfeit or unfit versions of our products, which do not meet our rigorous manufacturing, distribution and testing standards. A patient who receives a counterfeit or unfit drug may be at risk for a number of dangerous health consequences. Our reputation and business could suffer harm as a result of counterfeit or unfit drugs sold under our brand name. In addition, inventory that is stolen from warehouses, plants or while in-transit, and that is subsequently improperly stored and sold through unauthorized channels, could adversely impact patient safety, our reputation and our business.

The increasing use of social media platforms presents new risks and challenges.

Social media is increasingly being used to communicate about our products and the diseases our therapies are designed to treat. Social media practices in the biopharmaceutical industry continue to evolve and regulations relating to such use are not always clear. This evolution creates uncertainty and risk of noncompliance with regulations applicable to our business. For example, patients may use social media channels to comment on the effectiveness of a product or to report an alleged adverse event. When such disclosures occur, there is a risk that we fail to monitor and comply with applicable adverse event reporting obligations or we may not be able to defend the company or the public's legitimate interests in the face of the political and market pressures generated by social media due to restrictions on what we may say about our products. There is also a risk of inappropriate disclosure of sensitive information or negative or inaccurate posts or comments about us on any social networking website. If any of these events were to occur or we otherwise fail to comply with applicable regulations, we could incur liability, face overly restrictive regulatory actions or incur other harm to our business.

Some of our collaboration agreements contain change in control provisions that may discourage a third party from attempting to acquire us.

Some of our collaboration agreements include change in control provisions that could reduce the potential acquisition price an acquirer is willing to pay or discourage a takeover attempt that could be viewed as beneficial to shareholders. Upon a change in control, some of these provisions could trigger reduced milestone, profit or royalty payments to us or give our collaboration partner rights to terminate our collaboration agreement, acquire operational control or force the purchase or sale of the programs that are the subject of the collaboration.

Item 2. Unregistered Sales of Equity Securities and Use of Proceeds

Issuer Purchases of Equity Securities

The following table summarizes our common stock repurchase activity during the second quarter of 2020:

Period	Total Number of Shares Purchased (#)	 Average Price Paid per Share (\$)	Total Number of Shares Purchased as Part of Publicly Announced Programs (#)	Approximate Dollar Value of Shares That May Yet Be Purchased Under Our Programs (\$ in millions)
April 2020	5,675,000	\$ 314.05	5,675,000	\$ 2,276.7
May 2020	3,306,307	\$ 310.52	3,306,307	\$ 1,250.0
June 2020	_	\$ 	—	\$ 1,250.0
Total	8,981,307	\$ 312.75		

In December 2019 our Board of Directors authorized our December 2019 Share Repurchase Program, which is a program to repurchase up to \$5.0 billion of our common stock. Our December 2019 Share Repurchase Program does not have an expiration date. All shares repurchased under our December 2019 Share Repurchase Program will be retired. Under our December 2019 Share Repurchase Program, we repurchased and retired approximately 9.0 million and 12.2 million shares of our common stock at a cost of approximately \$2.8 billion and \$3.7 billion during the three and six months ended June 30, 2020, respectively. Approximately \$1.3 billion remained available under our December 2019 Share Repurchase Program as of June 30, 2020.

In March 2019 our Board of Directors authorized our March 2019 Share Repurchase Program, which was a program to repurchase up to \$5.0 billion of our common stock that was completed as of March 31, 2020. All shares repurchased under our March 2019 Share Repurchase Program were retired. Under our March 2019 Share Repurchase Program, we repurchased and retired approximately 4.1 million shares of our common stock at a cost of approximately \$1.3 billion during the six months ended June 30, 2020.

Item 6. Exhibits

The exhibits listed below are filed or furnished as part of this Quarterly Report on Form 10-Q.

EXHIBIT INDEX

Exhibit <u>Number</u> 4.1	Description of Exhibit Second Supplemental Indenture, dated April 30, 2020, between Biogen Inc. and U.S. Bank National Association, including the forms of Global Notes attached as Exhibit A and Exhibit B, respectively, thereto.
31.1+	Filed as Exhibit 4.2 to our Current Report on Form 8-K filed on April 30, 2020. Certification of the Chief Executive Officer Pursuant to Section 302 of the Sarbanes-Oxley Act of 2002.
31.2+	Certification of the Chief Financial Officer Pursuant to Section 302 of the Sarbanes-Oxley Act of 2002.
32.1++	Certification Pursuant to Section 906 of the Sarbanes-Oxley Act of 2002.
101++	The following materials from Biogen Inc.'s Quarterly Report on Form 10-Q for the quarter ended June 30, 2020, formatted in iXBRL (Inline Extensible Business Reporting Language): (i) the Condensed Consolidated Statements of Income, (ii) the Condensed Consolidated Statements of Comprehensive Income, (iii) the Condensed Consolidated Balance Sheets, (iv) the Condensed Consolidated Statements of Cash Flows, (v) the Condensed Consolidated Statements of Equity and (vi) Notes to Condensed Consolidated Financial Statements.
104++	The cover page from this Quarterly Report on Form 10-Q for the quarter ended June 30, 2020, formatted in Inline XBRL.

- + Filed herewith
- ++ Furnished herewith

SIGNATURES

Pursuant to the requirements of the Securities Exchange Act of 1934, the registrant has duly caused this report to be signed on its behalf by the undersigned thereunto duly authorized.

BIOGEN INC.

/s/ Jeffrey D. Capello

Jeffrey D. Capello Executive Vice President and Chief Financial Officer (principal financial officer)

July 22, 2020

CERTIFICATION OF CHIEF EXECUTIVE OFFICER PURSUANT TO SECTION 302 OF THE SARBANES-OXLEY ACT OF 2002

I, Michel Vounatsos, certify that:

- 1. I have reviewed this quarterly report of Biogen Inc.;
- Based on my knowledge, this report does not contain any untrue statement of a material fact or omit to state a material fact necessary to make the statements made, in light of the circumstances under which such statements were made, not misleading with respect to the period covered by this report;
- 3. Based on my knowledge, the financial statements, and other financial information included in this report, fairly present in all material respects the financial condition, results of operations and cash flows of the registrant as of, and for, the periods presented in this report;
- 4. The registrant's other certifying officer(s) and I are responsible for establishing and maintaining disclosure controls and procedures (as defined in Exchange Act Rules 13a–15(e) and 15d–15(e)) and internal control over financial reporting (as defined in Exchange Act Rules 13a–15(f) and 15d–15(f)) for the registrant and have:
 - (a) Designed such disclosure controls and procedures, or caused such disclosure controls and procedures to be designed under our supervision, to ensure that material information relating to the registrant, including its consolidated subsidiaries, is made known to us by others within those entities, particularly during the period in which this report is being prepared;
 - (b) Designed such internal control over financial reporting, or caused such internal control over financial reporting to be designed under our supervision, to provide reasonable assurance regarding the reliability of financial reporting and the preparation of financial statements for external purposes in accordance with generally accepted accounting principles;
 - (c) Evaluated the effectiveness of the registrant's disclosure controls and procedures and presented in this report our conclusions about the effectiveness of the disclosure controls and procedures, as of the end of the period covered by this report based on such evaluation; and
 - (d) Disclosed in this report any change in the registrant's internal control over financial reporting that occurred during the registrant's most recent fiscal quarter (the registrant's fourth fiscal quarter in the case of an annual report) that has materially affected, or is reasonably likely to materially affect, the registrant's internal control over financial reporting; and
- 5. The registrant's other certifying officer(s) and I have disclosed, based on our most recent evaluation of internal control over financial reporting, to the registrant's auditors and the audit committee of the registrant's board of directors (or persons performing the equivalent functions):
 - (a) All significant deficiencies and material weaknesses in the design or operation of internal control over financial reporting which are reasonably likely to adversely affect the registrant's ability to record, process, summarize and report financial information; and
 - (b) Any fraud, whether or not material, that involves management or other employees who have a significant role in the registrant's internal control over financial reporting.

Date: July 22, 2020

/s/ Michel Vounatsos

Michel Vounatsos Chief Executive Officer

CERTIFICATION OF CHIEF FINANCIAL OFFICER PURSUANT TO SECTION 302 OF THE SARBANES-OXLEY ACT OF 2002

I, Jeffrey D. Capello, certify that:

- 1. I have reviewed this quarterly report of Biogen Inc.;
- 2. Based on my knowledge, this report does not contain any untrue statement of a material fact or omit to state a material fact necessary to make the statements made, in light of the circumstances under which such statements were made, not misleading with respect to the period covered by this report;
- 3. Based on my knowledge, the financial statements, and other financial information included in this report, fairly present in all material respects the financial condition, results of operations and cash flows of the registrant as of, and for, the periods presented in this report;
- 4. The registrant's other certifying officer(s) and I are responsible for establishing and maintaining disclosure controls and procedures (as defined in Exchange Act Rules 13a–15(e) and 15d–15(e)) and internal control over financial reporting (as defined in Exchange Act Rules 13a–15(f) and 15d–15(f)) for the registrant and have:
 - (a) Designed such disclosure controls and procedures, or caused such disclosure controls and procedures to be designed under our supervision, to ensure that material information relating to the registrant, including its consolidated subsidiaries, is made known to us by others within those entities, particularly during the period in which this report is being prepared;
 - (b) Designed such internal control over financial reporting, or caused such internal control over financial reporting to be designed under our supervision, to provide reasonable assurance regarding the reliability of financial reporting and the preparation of financial statements for external purposes in accordance with generally accepted accounting principles;
 - (c) Evaluated the effectiveness of the registrant's disclosure controls and procedures and presented in this report our conclusions about the effectiveness of the disclosure controls and procedures, as of the end of the period covered by this report based on such evaluation; and
 - (d) Disclosed in this report any change in the registrant's internal control over financial reporting that occurred during the registrant's most recent fiscal quarter (the registrant's fourth fiscal quarter in the case of an annual report) that has materially affected, or is reasonably likely to materially affect, the registrant's internal control over financial reporting; and
- 5. The registrant's other certifying officer(s) and I have disclosed, based on our most recent evaluation of internal control over financial reporting, to the registrant's auditors and the audit committee of the registrant's board of directors (or persons performing the equivalent functions):
 - (a) All significant deficiencies and material weaknesses in the design or operation of internal control over financial reporting which are reasonably likely to adversely affect the registrant's ability to record, process, summarize and report financial information; and
 - (b) Any fraud, whether or not material, that involves management or other employees who have a significant role in the registrant's internal control over financial reporting.

Date: July 22, 2020

/s/ Jeffrey D. Capello

Jeffrey D. Capello Executive Vice President and Chief Financial Officer

CERTIFICATION PURSUANT TO SECTION 906 OF THE SARBANES-OXLEY ACT OF 2002

Pursuant to section 906 of the Sarbanes-Oxley Act of 2002 (subsections (a) and (b) of section 1350, chapter 63 of title 18, United States Code), each of the undersigned officers of Biogen Inc., a Delaware corporation (the "Company"), does hereby certify, to such officer's knowledge, that:

The Quarterly Report on Form 10-Q for the quarter ended June 30, 2020 (the "Form 10-Q") of the Company fully complies with the requirements of Section 13(a) or 15(d) of the Securities Exchange Act of 1934, and the information contained in the Form 10-Q fairly presents, in all material respects, the financial condition and results of operations of the Company.

Date: July 22, 2020

/s/ Michel Vounatsos

Michel Vounatsos Chief Executive Officer [principal executive officer]

Date: July 22, 2020

/s/ Jeffrey D. Capello

Jeffrey D. Capello Executive Vice President and Chief Financial Officer [principal financial officer]

A signed original of this written statement required by Section 906 has been provided to the Company and will be retained by the Company and furnished to the Securities and Exchange Commission or its staff upon request.